### Housing & Community Affairs Committee October 18, 2016

### Hurricane Ike Disaster Recovery Overview of Activities



Sylvester Turner, Mayor

Tom McCasland, Interim Director

## With Disaster Recovery Rounds 1 and 2, the City initiated \$203.6 million in housing activities to assist Houstonians with storm damage

### Table: Disaster Recovery Round 1 Funding\* Grand Total: \$109 Million

#### HOUSING TOTAL:

#### \$87.3 million

General Housing Activities Homeownership Assistance: Single-Family Activities: Multifamily Activities:

Admin (5%)

Project Delivery (2%)

**INFRASTRUCTURE TOTAL:\*\*** 

**\$81.1 million** \$10.11 million \$14.82 million \$56.18 million

\$4.36 million

\$1.79 million

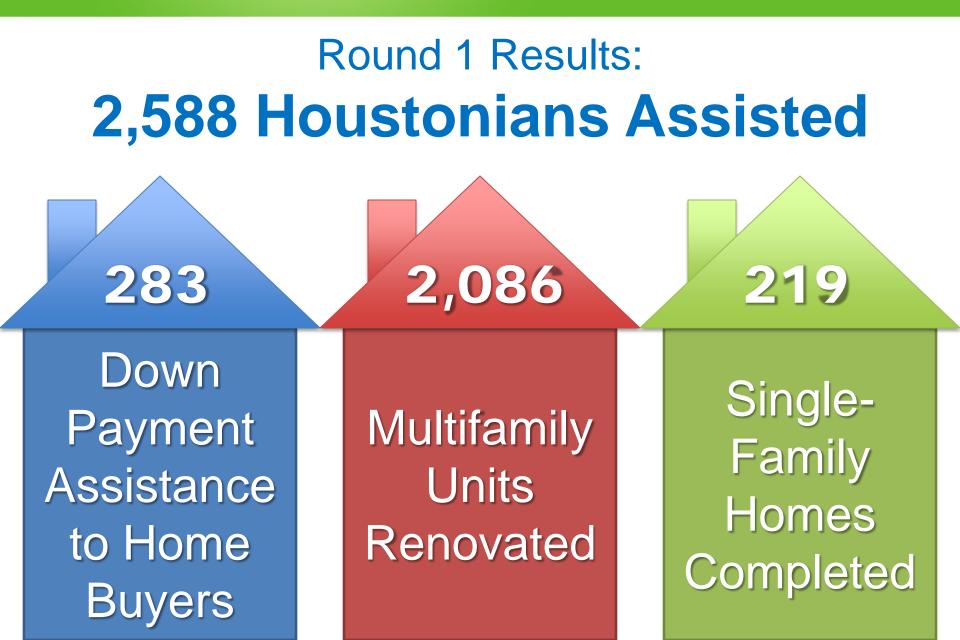
#### \$21.82 million

\*

All aggregate amounts are approximate, due to rounding.

Administered by the City's Public Works Department.





## **Seizing the Opportunity**

### Disaster Recovery Round 2 Funding\* Grand Total: \$181.2 Million

#### HOUSING TOTAL:

\$155.1 million

**\$122.5 million** 

\$62.4 million

\$60.1 million

**\$26.14 million** 

Special Grant Set Aside Activities\*\*\$32.6 millionSubsidized Housing – Houston Housing Authority\*\*\*:\$32.6 million

City's General Housing Activities Single-Family Activities: Multifamily Activities:

**INFRASTRUCTURE TOTAL:** 

- \* All aggregate amounts are approximate.
- \*\* Activities (and distribution formula) stipulated and approved by the Houston-Galveston Area Council.
- \*\*\* To be administered by the Houston Housing Authority.



## Planning Study Creates Blueprint

- Comprehensive revitalization plan
  - Stable, diverse communities
    - Near-term gentrification
    - Economically robust
    - Preserve affordable housing
- Greater racial and economic diversification

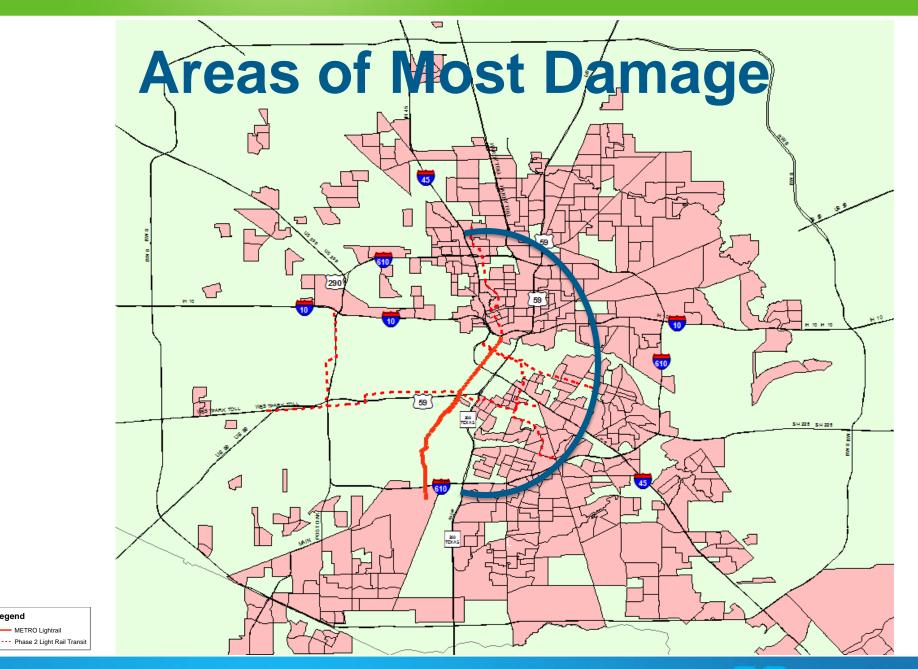


- Areas of Opportunity
  - Public and private investment
  - Catalyst for revitalization
  - Leverage DR 2 funds



Extensive public participation
Agreement of fair housing advocates

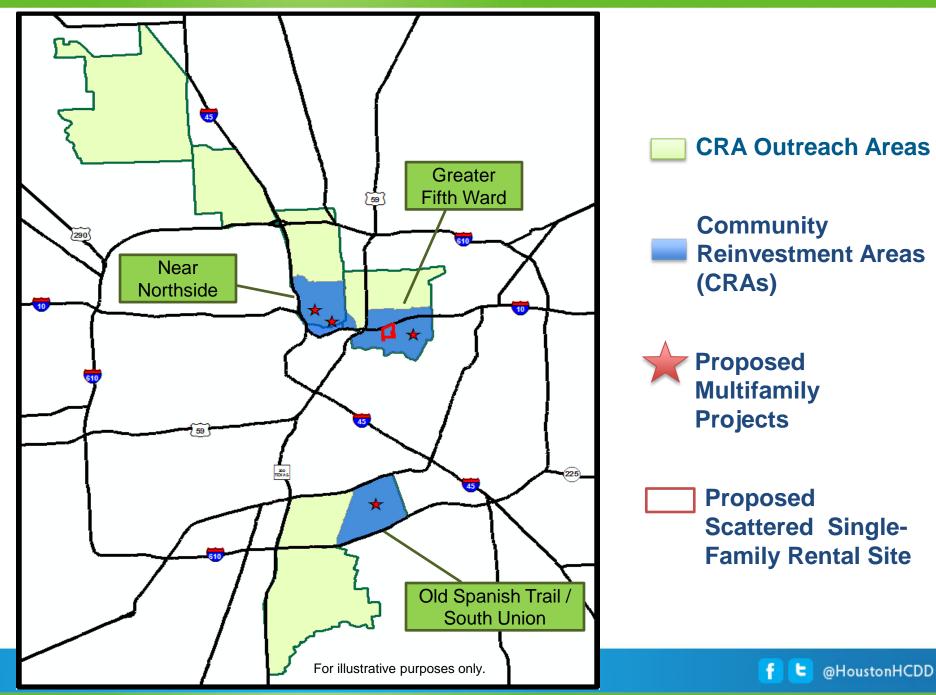




**CITY OF HOUSTON • HOUSING AND COMMUNITY DEVELOPMENT DEPT.** 

Legend

#### @HoustonHCDD E





Single-Family Home Repair Program Design Process

- Extensive community engagement
- Over 500 unduplicated participants
- Participants have choice in design of their homes

### Home Styles Preserve Neighborhood Character








### **Disaster Recovery 2 Status**

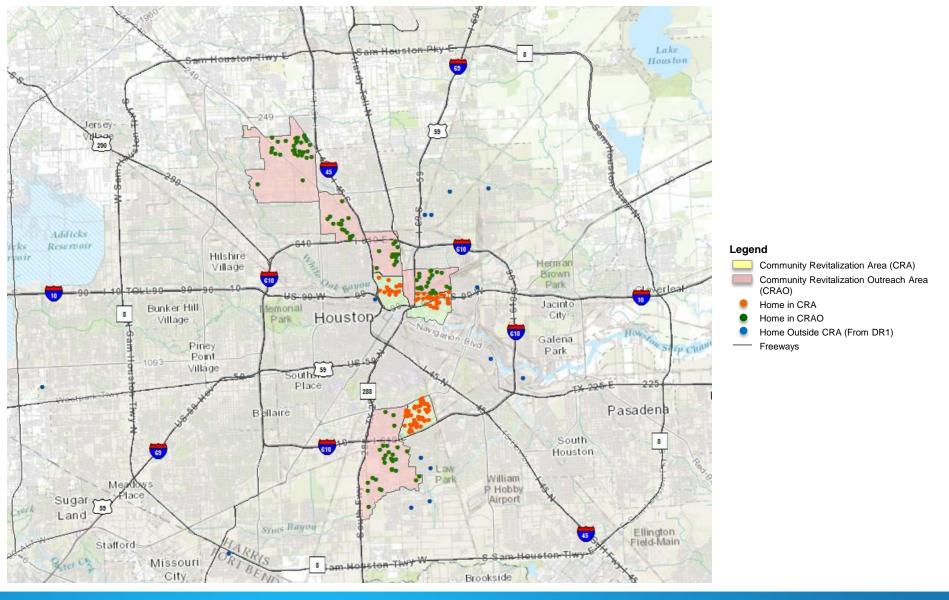
#### DISASTER RECOVERY HOME REPAIR ROUND 2 STATUS UPDATE



#### \$63 Million Available Completion: Dec. 31, 2016



### **Disaster Recovery 2 Single-Family Locations**



CITY OF HOUSTON • HOUSING AND COMMUNITY DEVELOPMENT DEPT.

#### f 🕒 @HoustonHCDD

Disaster Recovery	Avenue Station	Residences at Hardy Yards	Cleme Manor Rehab	Bayou Fifth	Village at Palm Center
2 Multifamily Projects				Single Family Rentals	
<b>Total Units</b>	68	350	284	164	222
Affordable Units	52	179	284	164	200
COH Investment	\$5,981,135	\$14,500,000	\$3,000,000-DR \$1,260,000-HOME	\$12,000,000	\$15,300,000
Project Cost	\$12,330,252	\$57,614,868	\$37,443,895	\$26,332,879	\$41,736,723
Project Status	85% Complete	Infrastructure in Progress	In Progress	Proposed	75% Complete
Total Units: 1,088 Affordable Units: 879			its: 879		
CITY OF HOUSTON • HOUSING AND COMMUNITY DEVELOPMENT DEPT.			@HoustonHCDD		

## Funding Leverage

Multifamily Projects	Funds Committed by COH (CDBG-DR unless noted)	Funds Proposed by HCDD	Private Investor Funds
Cleme Manor	\$3,000,000 (HOME) \$1,260,000		\$37,443,895
Avenue Station	\$5,981,135		\$12,330,252
Village at Palm Center	\$15,300,000		\$41,736,723
Residences at Hardy Yards	<u>\$14,500,000</u>	\$4,700,000	\$57,614,868
Bayou Fifth		<u>\$12,000,000</u>	<u>\$26,332,879</u>
TOTAL	\$40,041,135	\$16,700,000	\$175,458,617
Leverage	\$56,741,135		\$175,458,617

CITY OF HOUSTON . HOUSING AND COMMUNITY DEVELOPMENT DEPT.

f 🕒 @HoustonHCDD

### **Near Northside DR2 Multifamily Projects**

#### **Avenue Station - 68 Units**

- 55 affordable, 13 market rate
- \$12,985,321 total cost
  - \$5,981,135 COH investment
- 85% complete

#### Residences at Hardy Yards ~350 Units

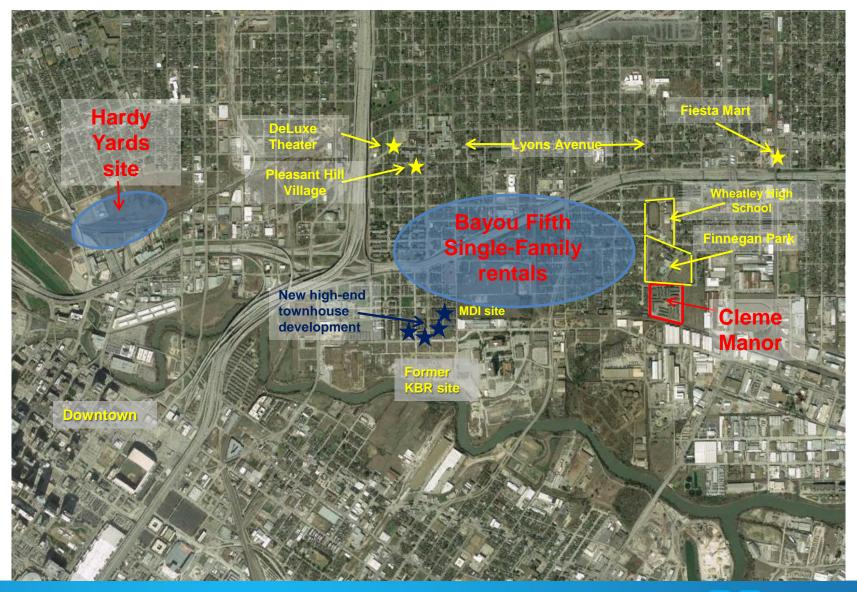
- 179 affordable, 171 market rate
- \$57,614,868 total cost
  - \$19,200,000 total proposed COH investment







### **Greater Fifth Ward CRA**



CITY OF HOUSTON • HOUSING AND COMMUNITY DEVELOPMENT DEPT.

#### f 🕒 @HoustonHCDD

## Fifth Ward DR2 Multifamily Projects

### **Bayou Fifth - 164 Units**

- All affordable units
- \$26,332,879 total cost
  - \$12,000,000 proposed COH investment
- Apartments and scattered site, free standing homes in concentrated area

### **Cleme Manor Rehabilitation - 284 Units**

- All affordable units
- \$30,345,973 total cost
  - \$4,200,000 requested from HCDD
  - Under construction



## OST DR2 Multifamily Projects Village At Palm Center

- 200 affordable units, 22 Market rate
- 154 apartments, 68 townhomes
- 14,500 square feet of retail space
- \$41,736,723 total cost
- \$15,300,000
   COH
   investment
- 75% complete





### **Disaster Recovery Round 2** \$26 Million in Infrastructure Improvements



Street and Drainage Improvements Near Northside Greater Fifth Ward



**Open Ditch Improvements** Old Spanish Trail / South Union Greater Fifth Ward

## **DR 2 Infrastructure Budget**

Project	Total	PD-COH*	Engineering	Construction
NNS	11,986,000	226,000	1,923,000	9,384,000
Fifth Ward	7,456,986	129,980	1,002,000	5,981,047
<b>Open Ditch*</b>	6,706,000	140,000	933,085	5,331,915
TOTAL	26,148,986	522,980	3,858,085	20,696,962

#### \* Open Ditch Project Detail

Project	Total	Engineering	Construction	LF
NNS-Gano	1,693,917	233,315	1,349,255	13,100
G5W-Nichols	1,064,152	154,055	838,405	9,300
G5W-Coke	347,113	70,770	249,801	2,440
OSTSU-Calhoun	3,600,818	474,945	2,894,454	38,100
TOTAL	6,706,000	933,085	5,331,915	62,940



### \$12 Million Infrastructure Project in the Near Northside Area



CITY OF HOUSTON • HOUSING AND COMMUNITY DEVELOPMENT DEPT.

#### 📔 🕒 @HoustonHCDD

### Hernandez Tunnel - Now Open Interior Lighting and Other Finishes to Come





### **Fifth Ward Infrastructure Improvements**



CITY OF HOUSTON • HOUSING AND COMMUNITY DEVELOPMENT DEPT.

#### f 🕒 @HoustonHCDD

### Housing & Community Affairs Committee October 18, 2016

### Federal Entitlement Grants FY 2016 Spending Report

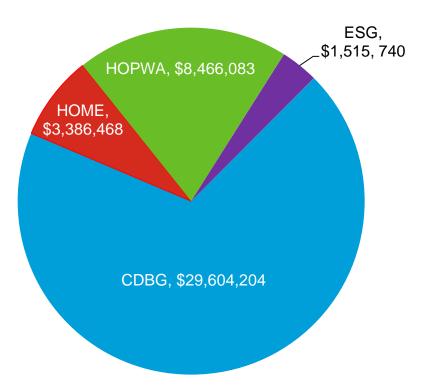


Sylvester Turner, Mayor

Tom McCasland, Interim Director

## City of Houston FY16 Federal Grant Expenditures

#### Total: \$42,972,494



#### **HUD Entitlement Grants**

- CDBG Community Development Block Grant
- HOME HOME Investment Partnerships
- HOPWA Housing Opportunities for Persons With AIDS
- ESG Emergency Solutions Grant



## Community Development Block Grant CITY FY 2016 CDBG EXPENDITURES

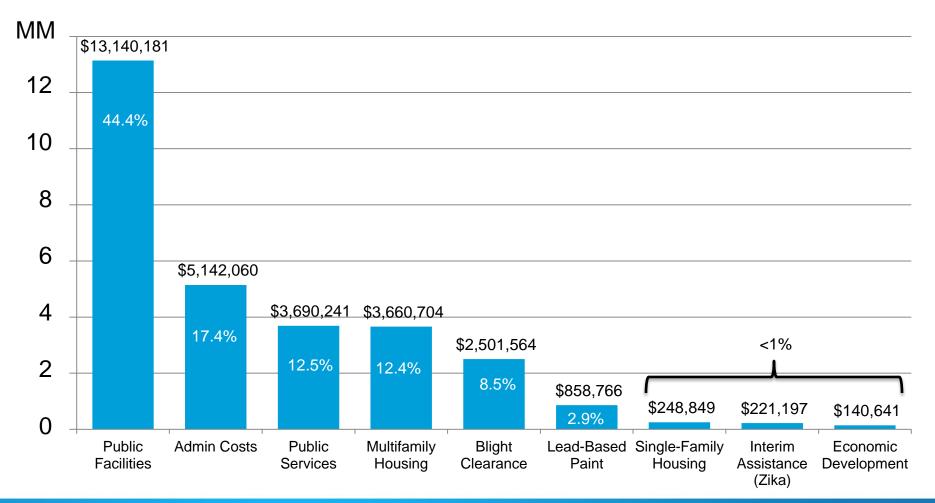
NCHERRY

CITY OF HOUSTON • HOUSING AND COMMUNITY DEVELOPMENT DEPT.

f 🕒 @HoustonHCDD

## City FY2016 CDBG Expenditures

#### Total: \$29,604,204



CITY OF HOUSTON • HOUSING AND COMMUNITY DEVELOPMENT DEPT.

@HoustonHCDD

f

E







PUBLIC FACILITIES PROJECTS	EXPENDITURES
Bering Omega	4,113
Children Assessment Center	7165
Chinese Community Center	4,253
Deluxe Theatre	89,123
Dowling	2,258,698
2 Fire Trucks	997,384
Houston Community College	2,201
Ibn Sina Dental Center	1,110
Johnson & Johnson	329,686
Independence Heights Community	2,086
Legacy	2,575
Oakbrook	655,343
Pro Vision Charter School	1,751,393
Pyburns	21,533
Ser Jobs	1,804,203
Ser Ninos Library	20,970
Shifa Women & Children	259,846
9 SPARK Parks	124,093
Summerhouse	2,325
Swinney Community Center	1,058
Walipp	4,781,833
Women's Home	<u>25,640</u>
TOTAL	\$13,140,181
ELOPMENT DEPT.	🚹 🕒 @HoustonHCDD



PUBLIC SERVICES PROJECTS	EXPENDITURES
After School Programs	118,929
Bridge Over Troubled Water	24,388
Child Care Council	956,516
Chronic Disease Prevention	79,172
Elderly Programs	397,110
Goodwill Industries	90,732
Healthcare For Homeless	35,672
Heart Occupational Programs	261,269
HIV/AIDS Programs	158,384
Homeless Healthcare Programs	99,796
Juvenile Delinquency Programs	339,547
Local Initiatives Support Corporation	29,438
Mayor's After School	72,377
Mental Health Programs	237,068
Mobile Library	98,782
Re-Entry Program	81,905
Salvation Army	28,755
Search	121,781
Village Learning Center	21,375
Womens Homeless	9,803
Youth Programs	<u>427,441</u>
TOTAL	\$3,690,241
LOPMENT DEPT.	🚹 🕒 @HoustonHCDD

## Single Family Housing

#### SINGLE FAMILY HOUSING ACTIVITY EXPENDITURES

Down Payment Assistance	249,226
Home Repairs	(11,757)
SFHR Admin/Project Delivery	<u>11,380</u>
TOTAL	\$248,849

MULTIFAMILY HOUSING ACTIVITY	EXPENDITURES
4600 Main	22,648
Allen Parkway Village	463,310
Crestmont	2,344,559
Houston Heights Tower	730,382
Independence Heights	95,000
Pleasant Hill	<u>4,805</u>
TOTAL	\$3,660,704

## Multifamily Housing

f

E

@HoustonHCDD

Zika	INTERIM ASSISTANCE - Zika	\$221,197
Lead	LEAD-BASED PAINT	\$858,766
Blight	CODE ENFORCEMENT	\$2,501,564
Economic Development	HOUSTON FURNITURE BANK	\$140,641



ADMINISTRATIVE ACTIVITY	EXPENDITURES
Legal Dept Admin	362,824
Finance Admin	64,187
Program Admin	4,534,336
Coalition for Homeless Planning & Admin	112,895
Fair Housing Program Admin	<u>67,818</u>
TOTAL	\$5,142,060

CDBG Administrative Costs



## **Emergency Solutions Grant CITY FY 2016 ESG EXPENDITURES**

O Photos J. com

CITY OF HOUSTON • HOUSING AND COMMUNITY DEVELOPMENT DEPT.

@HoustonHCDD E

## ESG

#### PROGRAM ACTIVITY

**EXPENDITURES** 

Rapid Rehousing	176,449
Emergency Shelter	698,127
Homeless Prevention	336,011
Data Collection	75,781
Administration	205,773
Shelter	<u>23,598</u>
TOTAL	\$1,515,739





**Housing Opportunities for Persons with AIDS** 

## **CITY FY 2016 HOPWA EXPENDITURES**



## HOPWA

PROGRAM ACTIVITY	EXPENDITURES
AIDS Coalition	368,829
AIDS Foundation	741,290
Assn for Adv Mex-Americans	179,292
Bering Omega	978,082
Brentwood	464,265
Caring Safe Place	600,452
Catholic Charities	570,958
Coalition for the Homeless	47,000
HOPWA Grantee Admin	251,611
Houston Area Community Services	2,689,253
Houston Help	274,690
Montrose	836,177
SEARCH	96,627
Volunteer Lawyers Assocation	140,006
Goodwill	124,536
Houston SRO	97,852
Housing Corporation	<u>5,162</u>
TOTAL	\$8,466,083



**Home Investment Partnerships** 

## **CITY FY 2016 HOME EXPENDITURES**



## HOME

PROGRAM ACTIVITY	EXPENDITURES						
Community Housing Development Organizations							
Harrisburg	74,151						
Temenos	52,367						
	126,518						
Multifamily Projects							
Cleme Manor	9,358						
Cottages At South Acre	42,203						
Houston Heights Tower	402,766						
PRJ Multifamily	108,186						
Villas At Colt Run	3,286						
Watercrest At Kingwood	20,946						
Womens Home II	1,833,557						
Woodland Christian	43,191						
	2,463,494						
Program Admin	796,456						
TOTAL	\$3,386,468						



### Housing & Community Affairs Committee October 18, 2016

### **HCDD Director's Report**

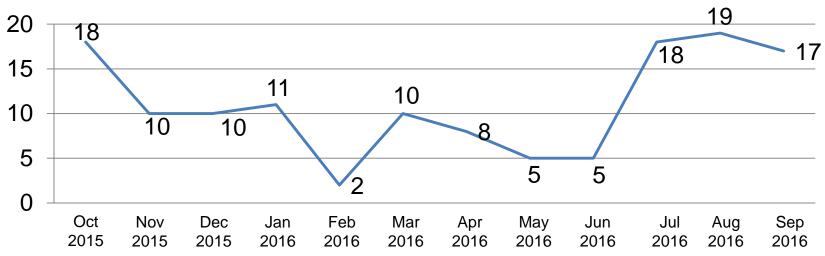


Sylvester Turner, Mayor

Tom McCasland, Interim Director

## Disaster Recovery 2 Single-Family Home Program

Number of Homes: 133



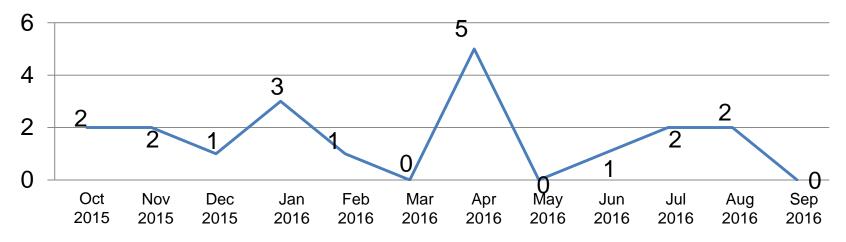
Total Expenditures: \$22,314,120

Total Admin & Project Delivery: \$2,239,736



### Homebuyer Assistance Program

Number of Homes: 19

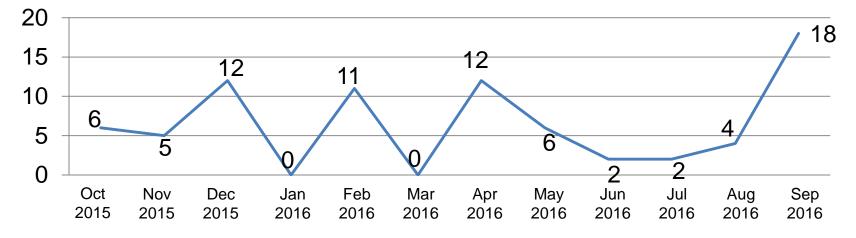


### Total Investment in Repairs to Date: \$402,468 Total Admin: \$344,878



## Minor Critical Repair & Blue Tarp Programs





### Total Investment in Repairs to Date: \$628,041 Total Admin: \$38,920



## **Blue Tarp Status Report**

#### Blue Tarp Initiative Progress Report As of 10.17.16

Status Report	Count		
Intake	118		
Intake Complete	56		
In Progress	17		
Need Corrections	7		
Under Final Review	0		
Tax Issues	15		
Title Issues	2		
Status Change	21		

Blue Tarps by Council District	Α	В	С	D	Н	I	Κ	Approved
	2	9	1	19	7	10	1	49



# THANK YOU

### CITY OF HOUSTON HOUSING AND COMMUNITY DEVELOPMENT

#### HOUSTONHOUSING.ORG

f 🕒 @HoustonHCDD