

WATER / WASTEWATER RATE & IMPACT FEE STUDY

CAROL ELLINGER HADDOCK, PE DIRECTOR





FRAMING RESILIENCE BUILDING

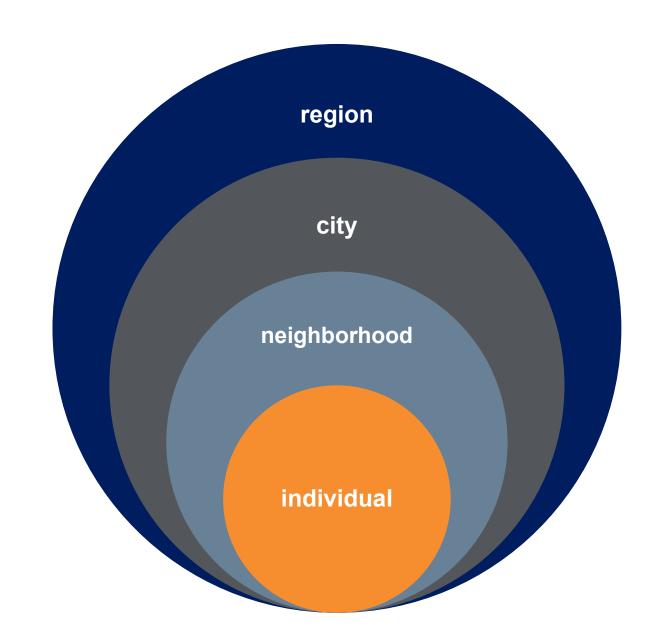
achieving equity & inclusion

building forward

improving health & safety

integrated housing & mobility

living with & without water

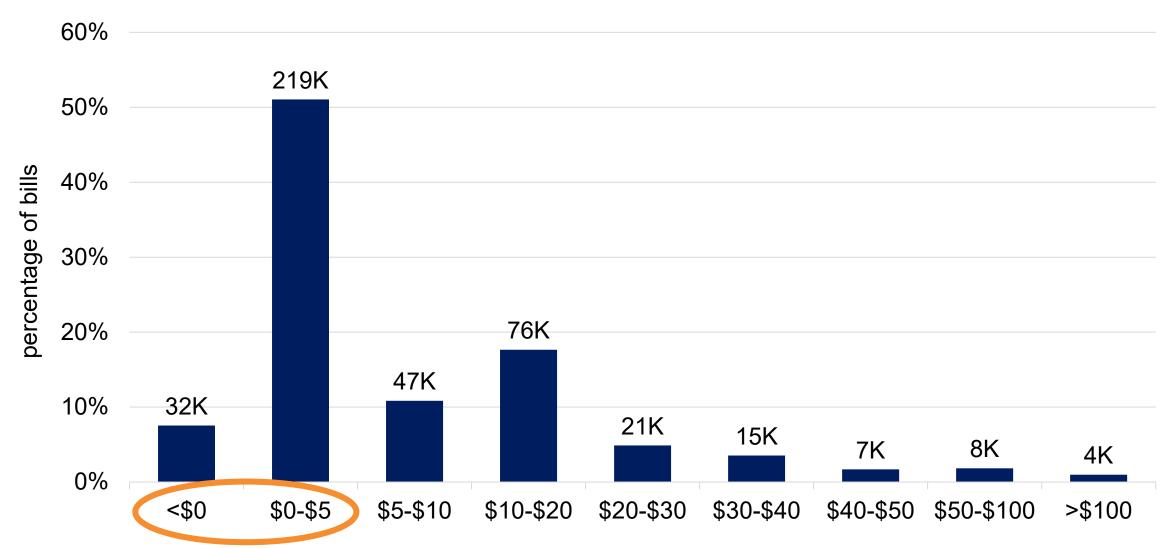






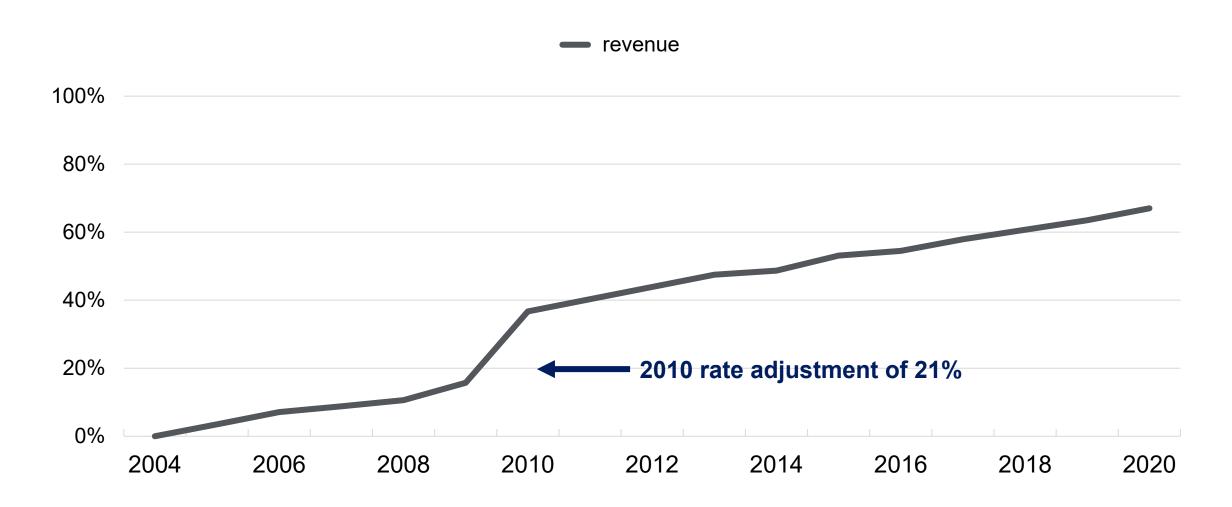


DISTRIBUTION OF RECOMMENDED JULY 2021 INCREASE FOR SINGLE FAMILY RESIDENTIAL



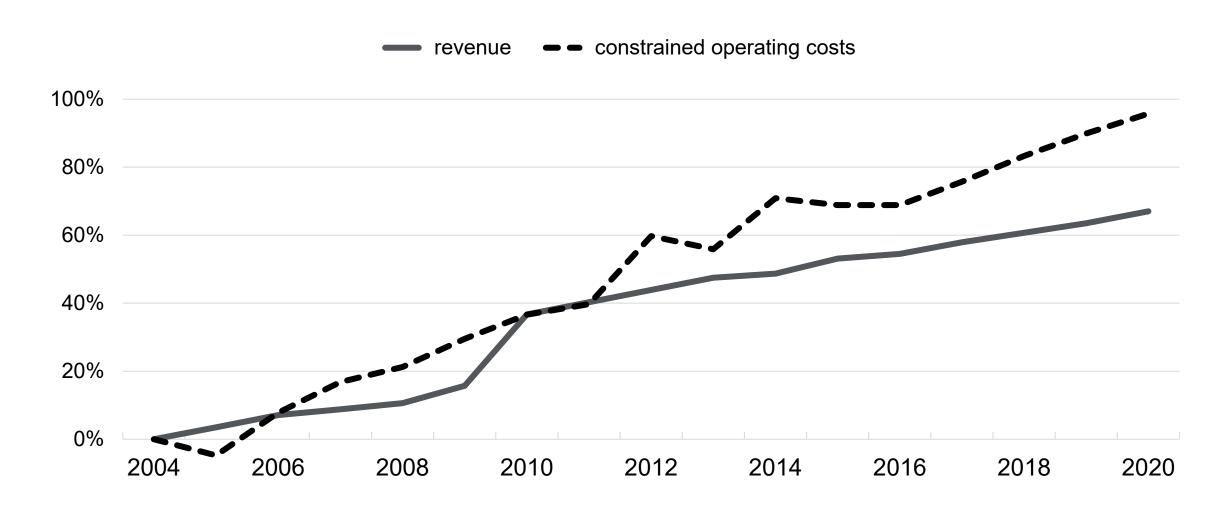


REVENUE CHANGES OVER TIME



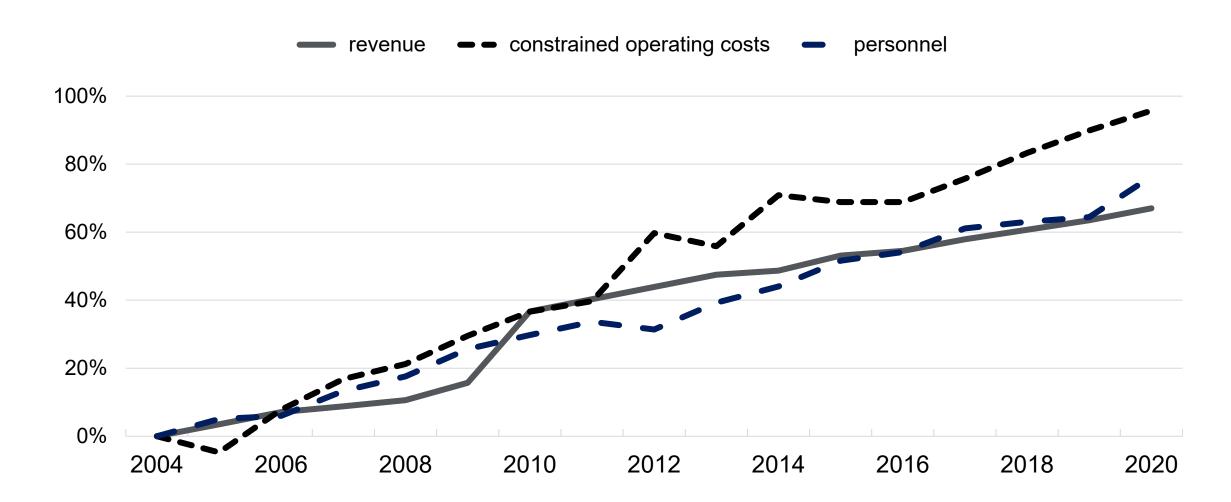


EXPENSES COMPARED TO REVENUES



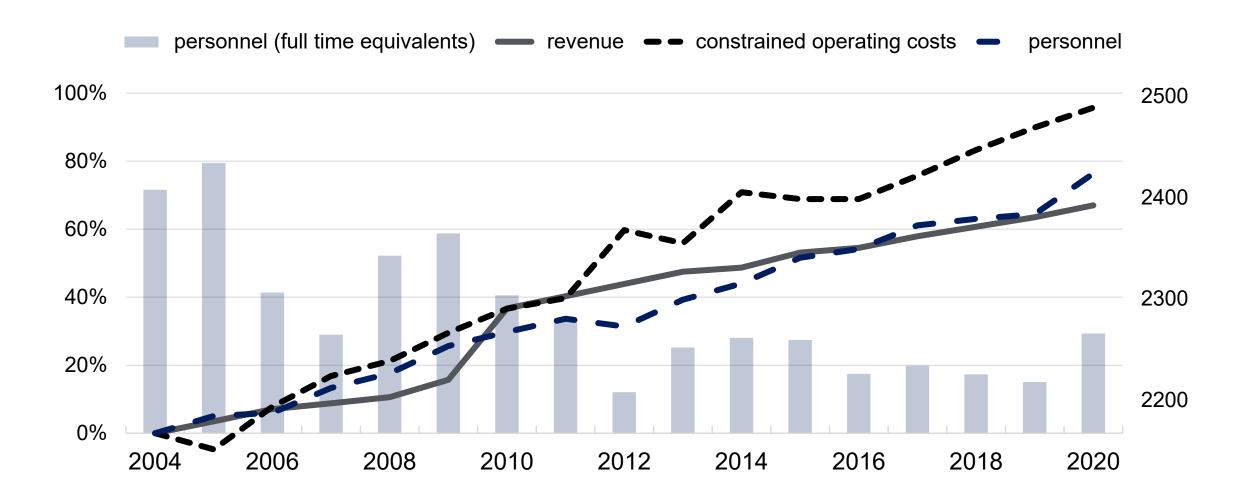


PERSONNEL EXPENSES

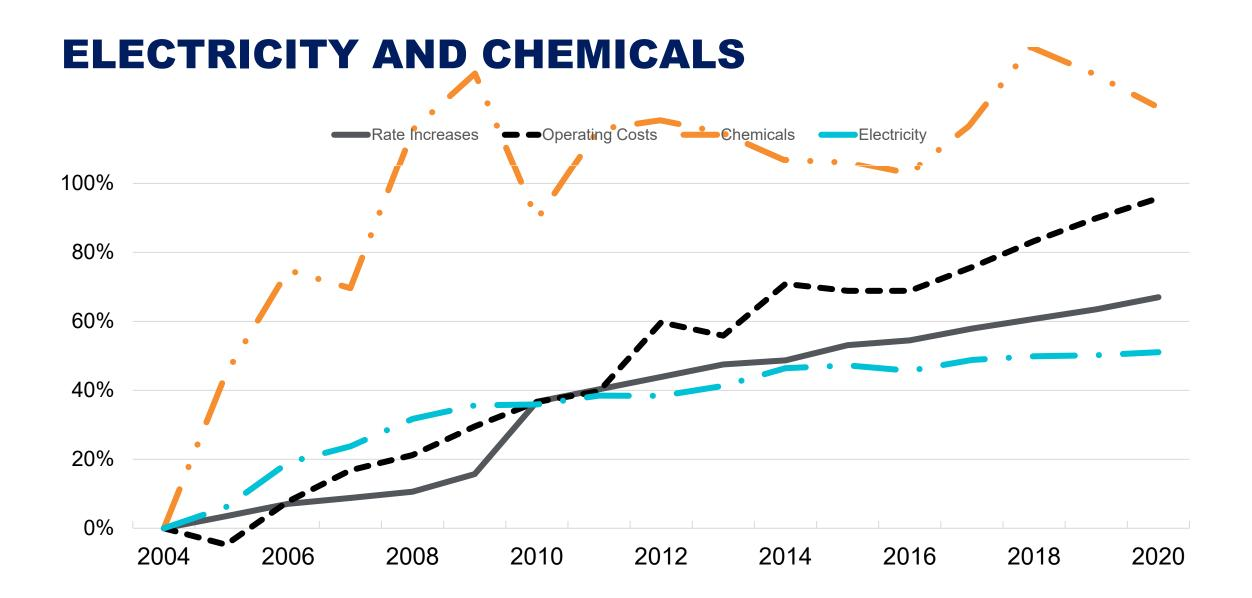




PERSONNEL EXPENSES

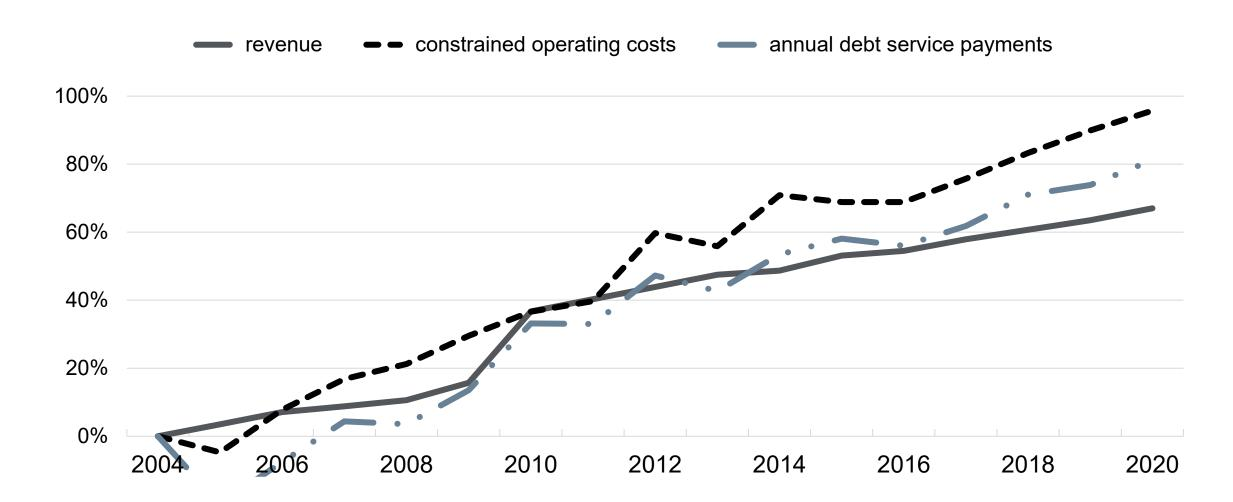






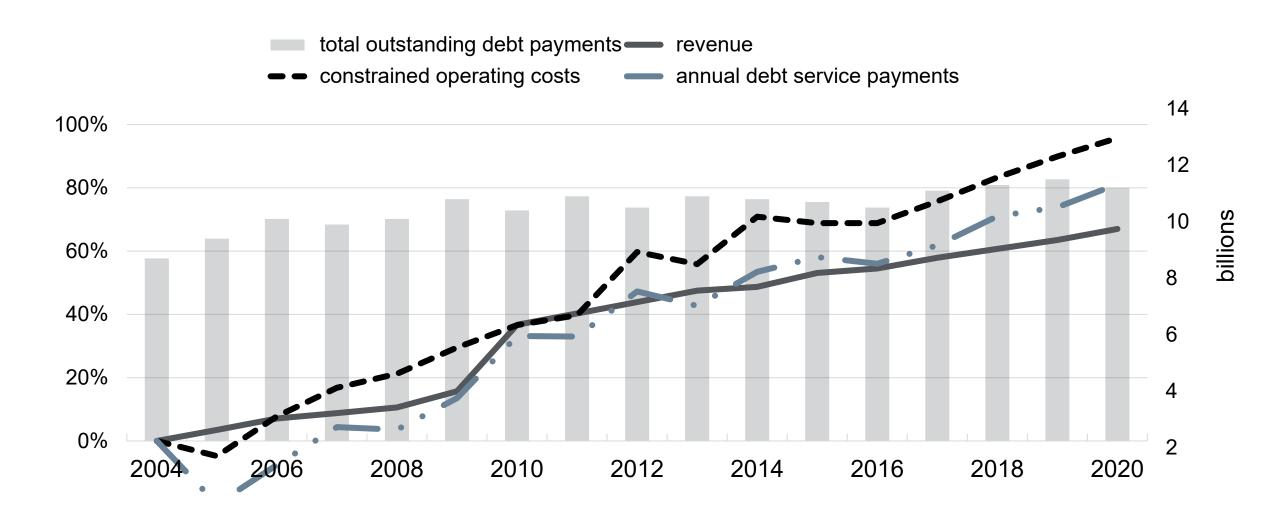


DEBT





DEBT





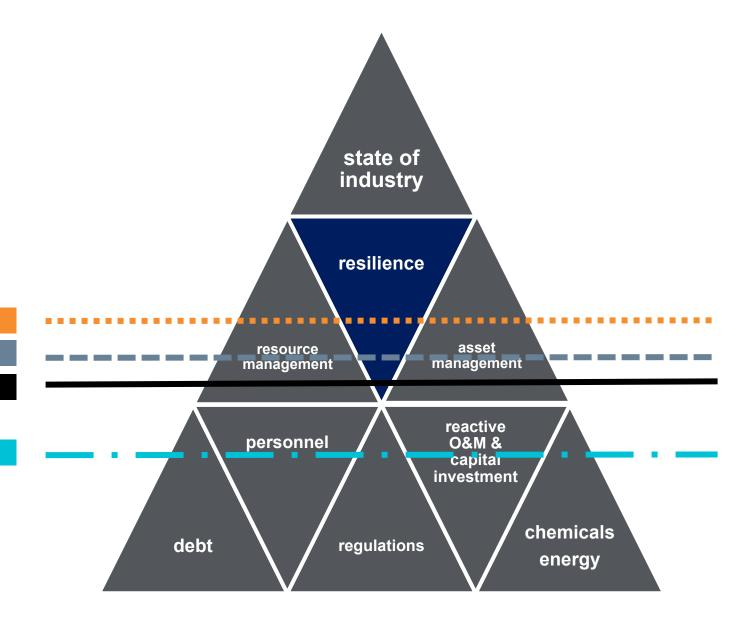
INVESTING FOR RESILIENCE

federal infrastructure bill

recommended funding

where we are

expected degradation





FUND TYPES

GENERAL (property & sales tax)	ENTERPRISE (user fees - rates)
fire	Houston Water
housing	(combined utility system)
libraries	convention & entertainment
parks	Houston airports
police	dedicated drainage &
solid waste	street renewal fund



REVENUE

	UTILITY BILLS	IMPACT FEE	
CHARGE	monthly usage	one-time connection	
CUSTOMER	existing	new	
FUNDS	plants + pipes operations & maintenance	infrastructure for	
TONDS	replace / upgrade existing infrastructure	growth	



COST OF SERVICE RATE STUDY



TIMELINE - RATE STUDY

2010

updated utility rates & impact fees

2015

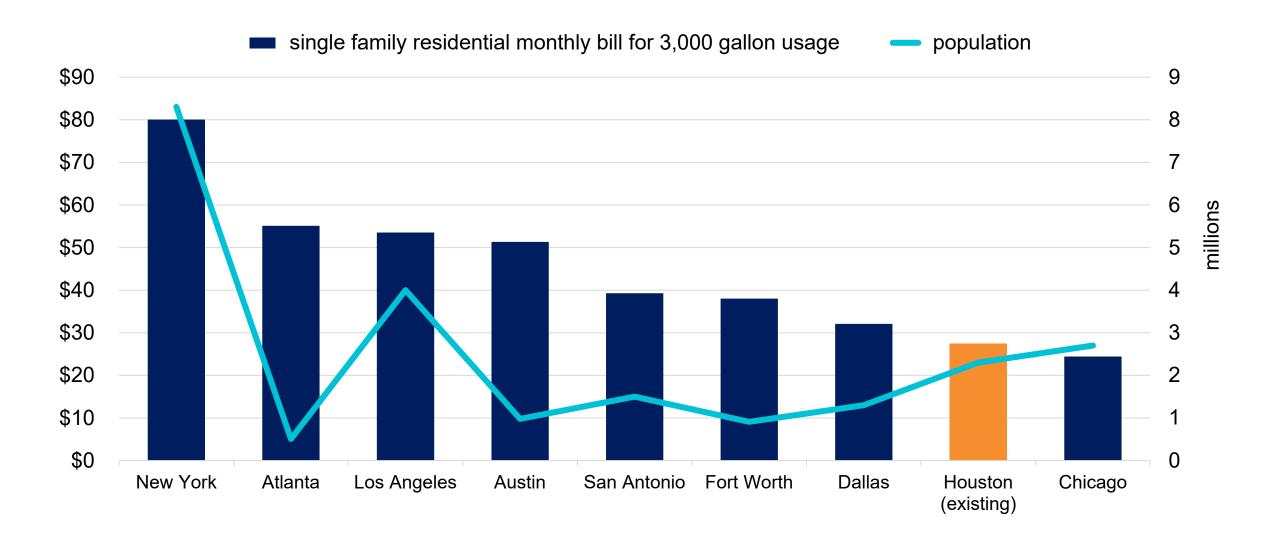
studied utility rates

2021

update
utility rates &
impact fees



MONTHLY BILL COMPARISON





RATE DEVELOPMENT

revenue requirement analysis

cost of service analysis

rate design



RATE DEVELOPMENT

revenue requirement analysis

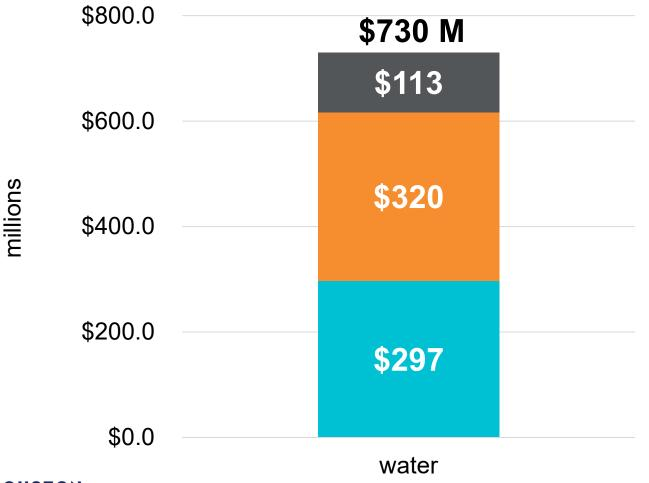
cost of service analysis

rate design



WATER REVENUE REQUIREMENTS (FY 2022*)

■ O&M budget projection ■ debt service ■ PayGo & other



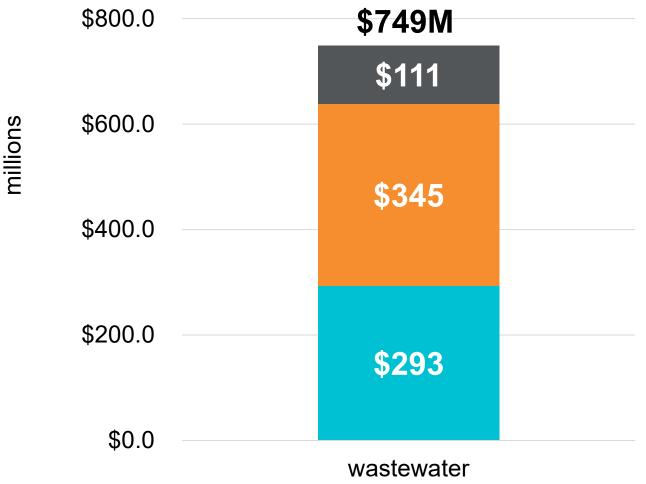
ACTIVITIES

safe drinking water for 4.2M customers
operate & maintain 3 water plants
operate & maintain 7K miles of water line
customer service for 480K accounts
respond & recover from disasters



WASTEWATER REVENUE REQUIREMENTS (FY 2022*)

O&M budget projection ■ debt service ■ PayGo & other

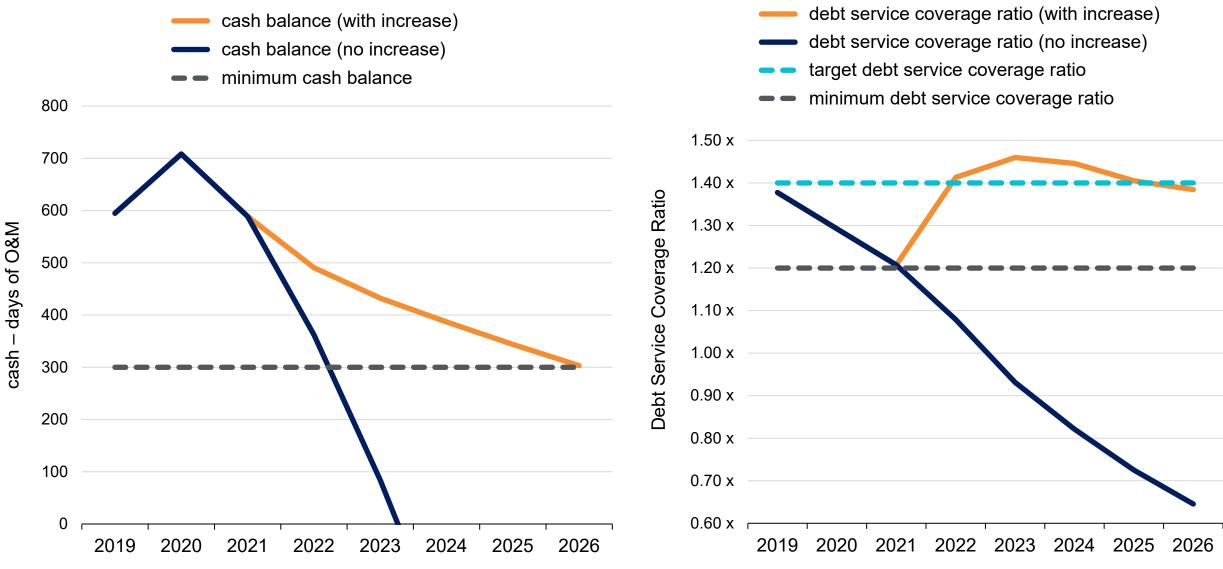


ACTIVITIES

treat wastewater for 2M customers
comply with consent decree
operate & maintain 39 plants and 381 lift stations
maintain 6.2K miles of gravity & force mains
rehab/renew or replace 155 miles of wastewater line
customer service for 480K accounts
respond to & recover from disasters



RESERVE FUND & DEBT SERVICE COVERAGE





RATE DEVELOPMENT

revenue requirement analysis

cost of service analysis

rate design



COST ALLOCATION FACTORS

COMPONENT	TYPE	WATER	WASTEWATER
monthly charge based on meter size	fixed	customer service capacity fire flow	customer service capacity
volumetric rate	variable	base peaking	flow waste stream characteristics



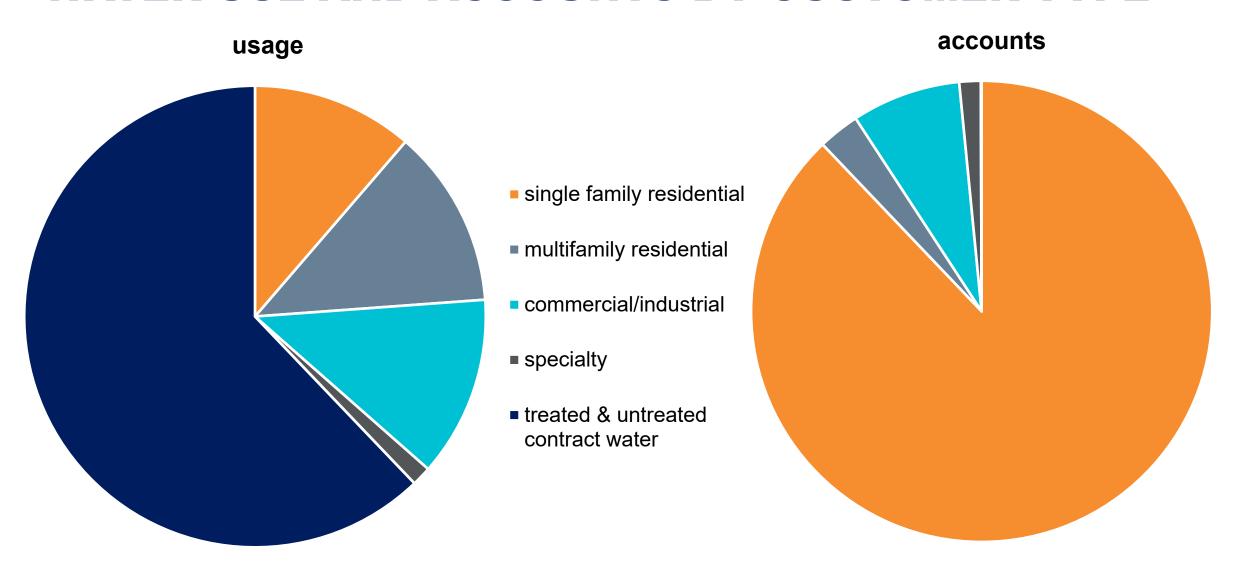


FIRE FLOW

- minimum infrastructure to support fire flow is needed throughout the city
- provides a critical public safety benefit



WATER USE AND ACCOUNTS BY CUSTOMER TYPE





USAGE BY CUSTOMER TYPE

TYPE	MEDIAN MONTHLY USAGE	MOST COMMON METER SIZE	90 th PERCENTILE MONTHLY USAGE
single family residential	3.4K gallons	5/8 inch	9K gallons
multifamily residential	13K gallons	1 inch	485K gallons
commercial	5K gallons	5/8 inch	95K gallons



RATE DEVELOPMENT

revenue requirement analysis

cost of service analysis

rate design




RATE DEVELOPMENT

COMPONENT	TYPE	BASIS	RECOVERS
basic service	fixed	customer type meter size	capacity fire flow customer service
consumption	variable	customer type metered water usage	operations & maintenance
TCEQ	fixed	per connection	state connection fee (pass-through)
conservation credit	variable	single family residential 3K gallons or less	n/a



SAMPLE UTILITY BILL – SINGLE FAMILY RESIDENTIAL 5/8 INCH METER WITH 3,000 GALLONS USAGE



City of Houston Utility Bill

713.371.1400 www.houstonwater.org

Detailed Meter Usage

Meter Type	Meter Number	Meter Size (Inches)	Previous Reading	Current Reading	Gallons in Thousands	Read Date	
WATER RES	000####-##-0.625	0.625	1106	1109	3	current	

Payments Received	Adjustments	Current Charges	
4/1/2021 \$##.##		Residential Base Water Charge Water Basic Service Residential Base Sewer Charge Wastewater Basic Service Residential Consumption Water Charge Residential Consumption Sewer Charge Wastewater Drainage Charge Solid Waste Cart Fee	\$5.82 \$12.37 \$8.26 \$0.94 \$5.00 \$1.14



SAMPLE UTILITY BILL – SINGLE FAMILY RESIDENTIAL 5/8 INCH METER WITH 3,000 GALLONS USAGE

Previous Reading	Current Reading	Gallons in Thousands	Read Date
1107	1110	3	current

	Current Charges		after July 1, 202	21
	Residential Water Basic Service Charge	\$5.82	\$6.25	
	Residential Wastewater Basic Service Charge	\$ 12.37	\$10.00	
	Residential Consumption Water Charge	\$8.26	\$3.00	
	Residential Consumption Wastewater Charge	\$0.94	\$12.00	
	Drainage Charge	\$5.00	\$5.00*	
	Solid Waste Cart Fee	\$1.14	\$1.14*	
	TCEQ Connection Fee	·	\$0.21	
HOUSTON	TOTAL	33.53	\$37.60	\$4.07



*Drainage Charge and Solid Waste Cart Fee are not part of this study.

SINGLE FAMILY RESIDENTIAL CONSUMPTION RATES

	WATER		WASTI	EWATER		
RATE BLOCK	EXISTING	PROP. JULY 2021	EXISTING	PROP. JULY 2021		
customers with usage ເ	p to 3K gallons per mont	th (includes conservation o	credit)			
first 1 kgal	\$0.16					
next 1 kgal	\$7.65	\$1.00	r	n/a		
next 1 kgal	\$0.45					
customers with usage in	customers with usage in excess of 3K gallons per month (not eligible for conservation credit)					
first 1 kgal	\$0.16		\$0.20			
next 1 kgal	\$7.65		\$0.41	\$4.00		
next 1 kgal	\$0.45	¢5 50	\$0.33			
next 1 kgal	\$12.56	\$5.50	\$17.20			
next 1 kgal	\$5.29		\$6.22			
next 1 kgal	\$5.29			¢40.50		
next 6 kgal	\$5.74	\$8.00	ΦΟ ΟΓ	\$10.50		
next 8 kgal	\$9.46	\$11.00	\$9.05			
next 20 kgal	\$9.46	\$15.00				



SAMPLE UTILITY BILL – SINGLE FAMILY RESIDENTIAL 5/8 INCH METER WITH 4,000 GALLONS USAGE

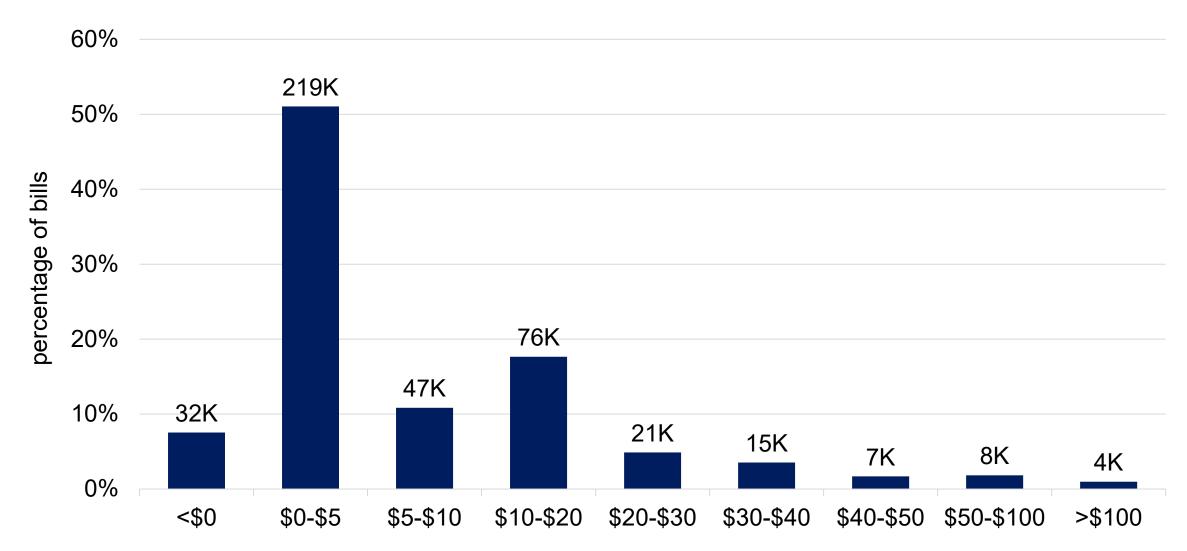
Previous Reading	Current Reading	Gallons in Thousands	Read Date
1106	1110	4	current

	Current Charges		after July 1, 202	<u>?</u> 1
	Residential Water Basic Service Charge	\$5.82	\$6.25	
	Residential Wastewater Basic Service Charge	\$12.37	\$10.00	
	Residential Consumption Water Charge	\$20.51	\$22.00	
	Residential Consumption Wastewater Charge	\$17.88	\$22.50	
	Drainage Charge	\$5.00	\$5.00*	
	Solid Waste Cart Fee	\$1.14	\$1.14*	
	TCEQ Connection Fee		\$0.21	
HOUSTON	TOTAL	\$62.72	\$67.10	



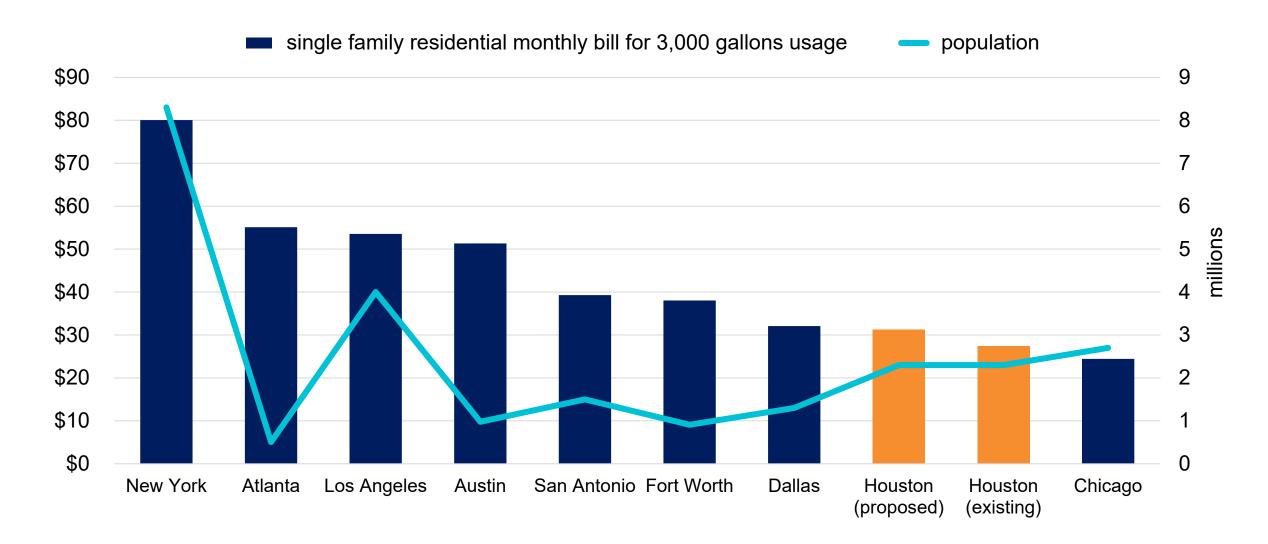
^{*}Drainage Charge and Solid Waste Cart Fee are not part of this study.

DISTRIBUTION OF RECOMMENDED JULY 2021 INCREASE FOR SINGLE FAMILY RESIDENTIAL





MONTHLY BILL COMPARISON





SAMPLE UTILITY BILL – MULTIFAMILY RESIDENTIAL 1-INCH METER WITH 13,000 GALLONS USAGE

Previous Reading	Current Reading	Gallons in Thousands	Read Date
4445	4458	13	current

	Current Charges		after July 1, 202	1
	Multifamily Water Basid Service Charge	\$7.50	\$8.79	
	Multifamily Wastewater Basic Service Charge	\$11.17	\$12.42	
	Multifamily Consumption Water Charge	\$87.88	\$96.20	
	Multifamily Consumption Wastewater Charge	\$60.4 5	\$70.80	
	Drainage Charge	\$33.11	\$33.11*	
	Solid Waste Cart Fee	\$1.14	\$1.14*	
	TCEQ Connection Fee		\$0.21	
USTON	TOTAL	\$201.25	\$222.67	\$21.42



SAMPLE UTILITY BILL – COMMERCIAL 5/8-INCH METER WITH 5,000 GALLONS USAGE

Previous Reading Current Reading		Gallons in Thousands	Read Date
3901	3906	5	current

Current Charges		after July 1, 2021
Commercial Basic Service Water Charge	\$6.05	\$6.25
Commercial Basic Service Wastewater Charge	\$10.6 4	\$10.00
Commercial Consumption Water Charge	\$23.88	\$27.75
Commercial Consumption Wastewater Charge	\$ 33.88	\$37.00
Drainage Charge	\$46.88	\$46.88*
TCEQ Connection Fee		\$0.21
	\$121.33	\$128.09



\$6.76

LEAK BALANCE REMAINING

additional relief for private side leaks remedy for excessive balances single family residential only average benefit for qualified single family residential customers

– low-income seniors: \$752

all others: \$1,749



*2019 Approved Leak Adjustments



IMPACT FEES



THE BAYOU



TIMELINE IMPACT FEES



*In accordance with section 418.016 of the Texas Government Code, the Office of the Governor grants the City of Houston's request to suspend Texas Local Gov't Code Sections 395.014(a)(6) and 395.052 to the extent necessary to delay until **July 1, 2021** the deadlines for updating the capital improvement plan required under Chapter 395 of the Local Government Code.



IMPACT FEE COMPARISON

	POPULATION	IMPACT FEE
AUSTIN	979K	\$7.2K
SAN ANTONIO	1.5M	\$7.2K*
LOS ANGELES	4.0M	\$5.6K
FORT WORTH	910K	\$3.5K
ATLANTA	507K	\$3.5K
HOUSTON (EXISTING)	2.3M	\$1.9K
CHICAGO	2.7M	\$3.8K/acre
NEW YORK	8.3M	N/A
DALLAS	1.3M	N/A

^{*} San Antonio has multiple services areas. This represents the average fee. 2019 census.gov



IMPACT FEE CALCULATION

LAND USE ASSUMPTIONS

provides <u>number of added</u> service units

water: 195,259 wastewater: 98,363

CAPITAL IMPROVEMENTS

provides **cost** of eligible capital improvements

water: \$1,263,798,197 wastewater: \$455,738,955

CALCULATED IMPACT FEE =

cost of eligible capital improvements

added service units



maximum allowed impact fee is 50% calculated impact fee TLGC 395.014(7)(B)

WATER IMPACT FEE CALCULATION

\$1,263,798,197 calculated fee = 195,259 service units

= **\$6,472.42** per service unit

	CALCULATED IMPACT FEE	MAXIMUM ALLOWED	FEE	% OF CALCULATED
current	\$3,837.62	\$1,918.81	\$790.55	20.6%
proposed	\$6,472.42	\$3,236.21	\$1,618.11 (FY2022)	25.0% (FY 2022)



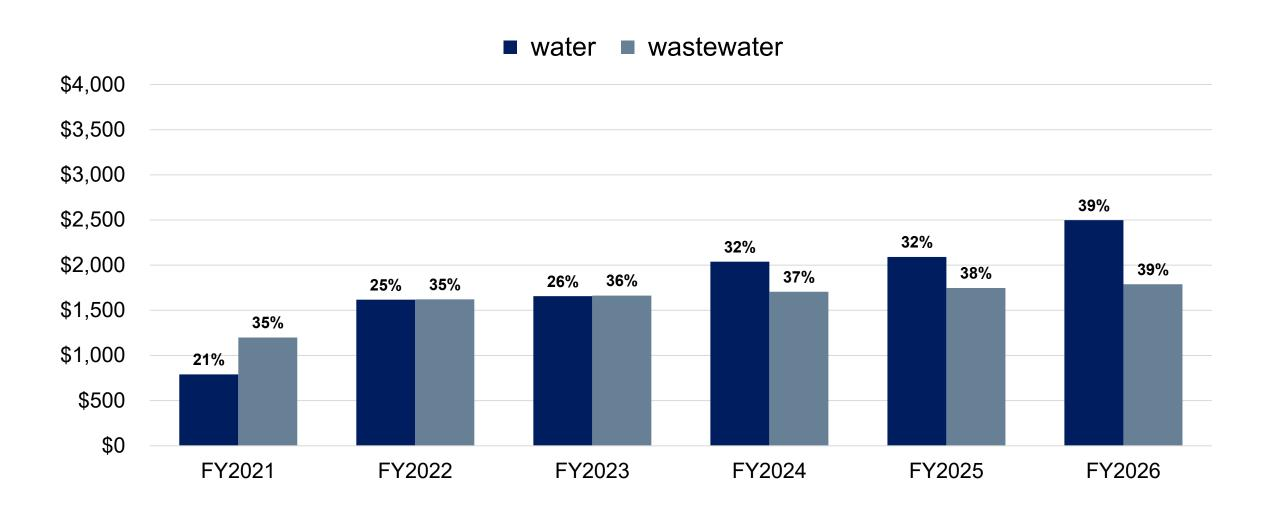
WASTEWATER IMPACT FEE CALCULATION

= **\$4,633.24** per service unit

	CALCULATED IMPACT FEE	MAXIMUM ALLOWED	FEE	% OF CALCULATED
current	\$3,426.02	\$1,713.01	\$1,199.11	35.0%
proposed	\$4,633.24	\$2,316.62	\$1,621.63 (FY2022)	35.0% (FY 2022)



IMPLEMENTATION PLAN





IMPACT FEE COMPARISON

	POPULATION	IMPACT FEE
AUSTIN	979K	\$7.2K
SAN ANTONIO	1.5M	\$7.2K*
LOS ANGELES	4.0M	\$5.6K
FORT WORTH	910K	\$3.5K
ATLANTA	507K	\$3.5K
HOUSTON (PROPOSED)	2.3M	\$3.2K
CHICAGO	2.7M	\$3.8K/acre
NEW YORK	8.3M	N/A
DALLAS	1.3M	N/A

^{*} San Antonio has multiple services areas. This represents the average fee. 2019 census.gov



SCHEDULE

MARCH 24	Council Action Calling Public Hearing	
APRIL 1	Planning Commission	
APRIL 20	Planning Commission Comments to Council	
APRIL 27 Budget & Fiscal Affairs		
APRIL 28 Public Hearing at City Council		
MAY	Council Action	



PURPOSE

together we create a strong foundation for Houston to thrive



5 TO THRIVE VALUES

integrity teamwork ownership communication respect



thank you!



houstonpublicworks.org





@houpublicworks