Housing & Community Affairs Committee

May 16, 2017







Sylvester Turner, Mayor

Tom McCasland, Director

Petition Tax Increment Reinvestment Zone

CHAPTER 311, TAX CODE Sec. 311.05



- ...petition is submitted to the governing body of the municipality or county by the owners of property constituting at least 50 percent of the appraised value of the property in the area
-the project plan must provide that at least onethird of the tax increment of the zone be used to provide affordable housing during the term of the 70ne...



Sources of \$46 Million

- Average annual amount: \$16 million
- \$46 million is composed of the following:
 - \$16.5 million was the starting balance in FY2007 when the city begin using the new SAP financial system.
 - \$29.5 million unallocated balance that has grown slowly from 2011 through today



Single-Family Activities \$17,900,489

- Home repair
- New construction
- Community Land Trust
- Down payment assistance
- Activity delivery costs



Multifamily Activities \$10,000,000

- Multifamily rehab
- New construction
- Leverage for Section 108 Loans and other HUD funds
- Activity delivery



Land Acquisition \$10,000,000

- Strategic acquisition by LARA
- Land for both Single Family & Multifamily
- Complete
 Community focus



Efforts to End Homeless \$2,000,000

- Barrier Buster funds
- Efforts leading directly to permanent homes for individuals



HCDD General Fund Dollars Only \$492,996

TIRZ Funds Support Administration of HCDD's \$57,989,236 Annual Budget and \$166,500,000 in Disaster Recovery Funds

Affordable Housing Admin & Federal/State Grant Leveraging	\$4,614,498.70	Costs for administering local, state and federal funded activities by HCDD
Rent/Lease	\$850,000	Office space for HCDD at 601 Sawyer
Information Technology	\$750,000	OnBase – Hardware, software and store expenses for document tracking for compliance purposes

Disaster Recovery Budget Reallocations

CDBG-DR15 Program Budget									
Activities	Original Budget Amount	Substantial Amendment Amount	New Budget Amount						
Public Facilities / Infrastructure	\$29,232,000.00	\$11,143,507.21	\$40,375,507.21						
Housing (Single Family Housing									
Program)	\$12,000,000.00		\$12,000,000.00						
Strategic Buyout	\$20,000,000.00	(\$9,340,000.00)	\$10,660,000.00						
Planning	\$2,000,000.00	(\$1,803,507.21)	\$196,492.79						
Administration	\$3,328,000.00		\$3,328,000.00						
Total	\$66,560,000.00	\$0.00	\$66,560,000.00						



Changes to 2015-2019 Consolidated Plan and Citizen Participation Plan

- 2015-2019 Consolidated Plan
 - Adding Complete Communities as local target areas
 - Updating with information about disaster related needs
- Citizen Participation Plan
 - Adding updated regulatory language

HOME and CDBG Budget Reallocations

HOME Investment Partnerships Program								
Budget Year		Budget		E	Budget			
Amended	Activity	D	ecrease	Increase				
2016	Multifamily Development	(\$2,4	00,000.00)					
2016	2016 *Tenant Based Rental Assistance			\$2,40	00,000.00			
Total HOME Budget Changes:		(\$2,400,000.00)		\$2,40	00,000.00			
*Indicates a new activity for the Plan year								

Community Development Block Grant (CDBG)									
Budget Year		Budget	Budget						
Amended	Activity	Decrease	Increase						
2013	Lead Based Paint	(\$63,578.31)							
2013	2013 Economic Development								
2013	*Housing Services		\$240,000.00						
Total CDBG Budget Changes:		\$240,000.00	\$240,000.00						
*Indicates a new activity for the Plan year									

Housing Assistance Programs

\$2.4 Million HOME Funds

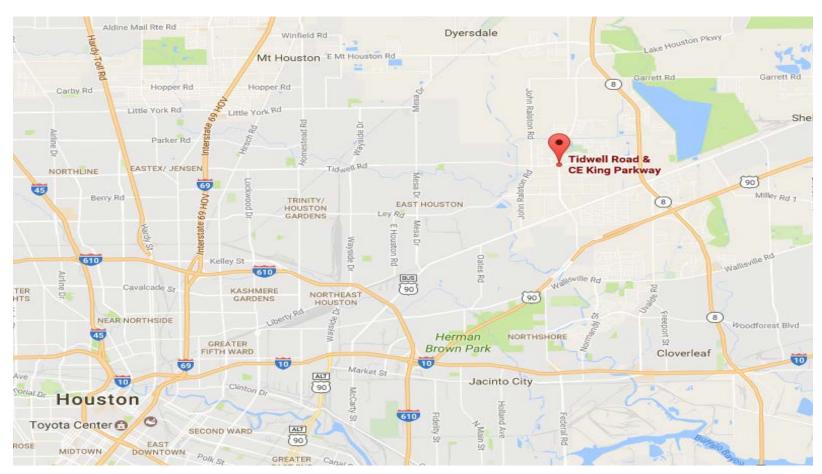
- Fund Financial
 Assistance Intermediary
 for chronically homeless
- Help cover gap from HUD budget shortfall
- Provide rent and utility assistance
- Serve up to 250 families

\$1 Million TIRZ Funds

- Fund voucher mobility program
- Allow families with at least one child aged 4-8 to move to areas zoned to excellent elementary schools
- Family must already have a Housing Choice Voucher



The Vireo Apartments Tidwell and CE King Parkway - ETJ



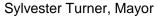
Non-Competitive 4% Tax Credit Applicant

Housing & Community Affairs Committee Director's Report

May 16, 2017









Tom McCasland, Director

Blue Tarp Initiative Progress Report As of 05/11/2017

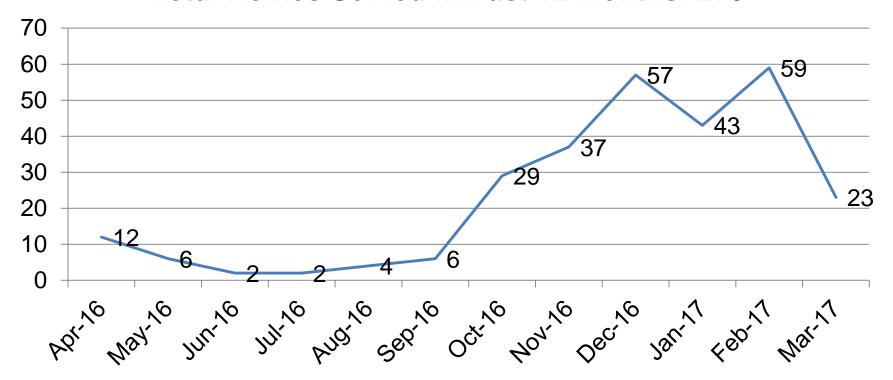
Intake Applications					1,226							
	Completed Applications							าร	465			
No Response						e	150					
Ineligible					le	360						
In Progress						SS	119					
Title Issues						es	37					
Tax Issues						es	37					
Declined Services					es	25						
Tax and Title Issues					es	33						
Council District	Α	В	С	D	Е	F	G	Н	I	J	K	Total
Completed	9	192	5	149	5	0	0	62	18	1	24	465
No Response	1	26	0	55	3	2	0	38	15	0	10	150

Count

Status Report

Home Repair & Blue Tarp Programs

Total Homes Served in Past 12 Months: 270

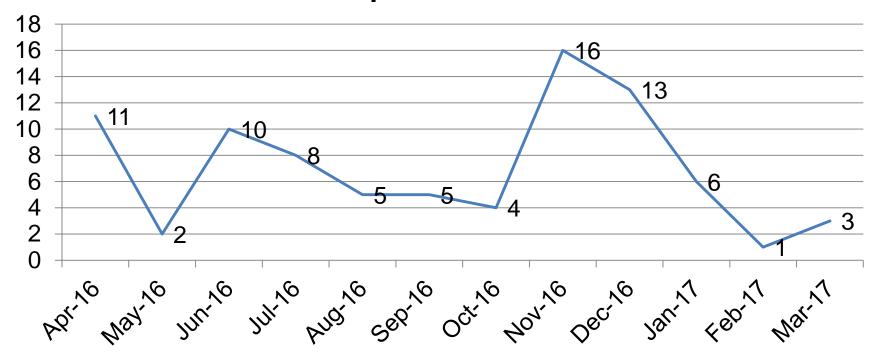


Total Cost of Repairs: \$1,673,646

Total Admin: \$251,047 (15%)

Disaster Recovery 2 Single-Family Home Program

Total Homes Completed in Past 12 Months: 84

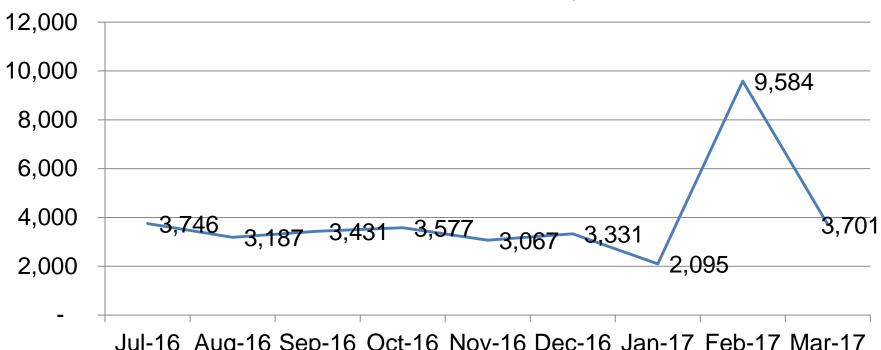


Expenditures: \$8,937,433

Admin & Project Delivery: \$2,186,434 (24%)

Public Services

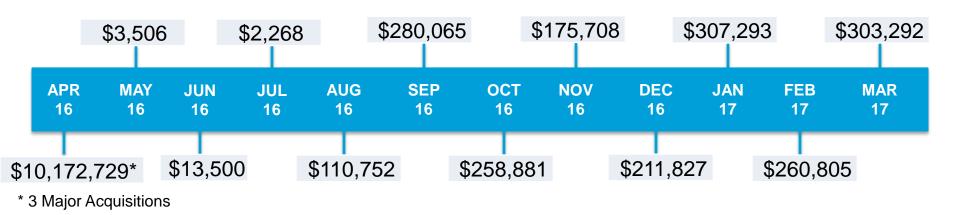
Number of Clients Served by Month



Jul-16 Aug-16 Sep-16 Oct-16 Nov-16 Dec-16 Jan-17 Feb-17 Mar-17

Total Expenditures: \$17,964,677 Total Admin & Project Delivery: \$435,822 (2%)

Public Facilities Expenditures by Month

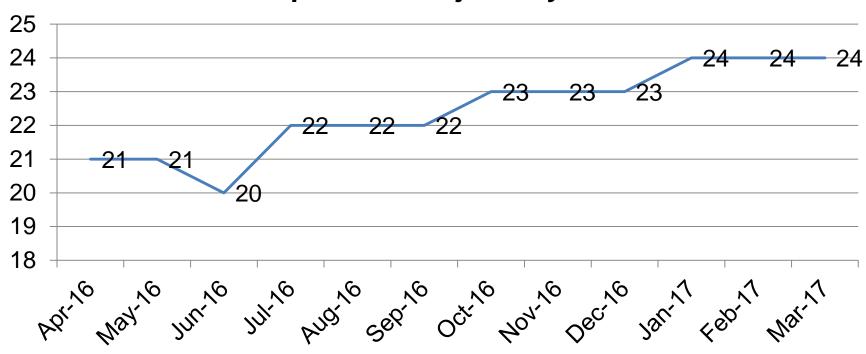


Total Expenditures: \$12,896,197

Total Admin & Project Delivery: \$795,571 (6%)

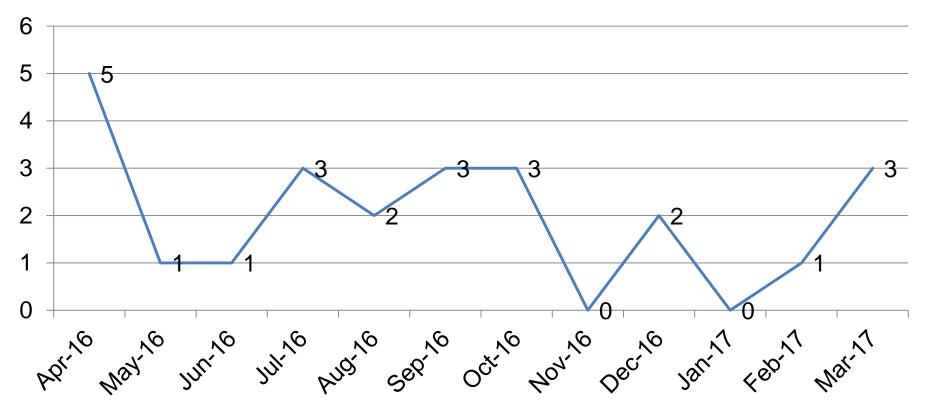
Public Facilities

Unduplicated Projects by Month



Homebuyer Assistance Program

Total Homeowners Assisted in Past 12 Months: 24



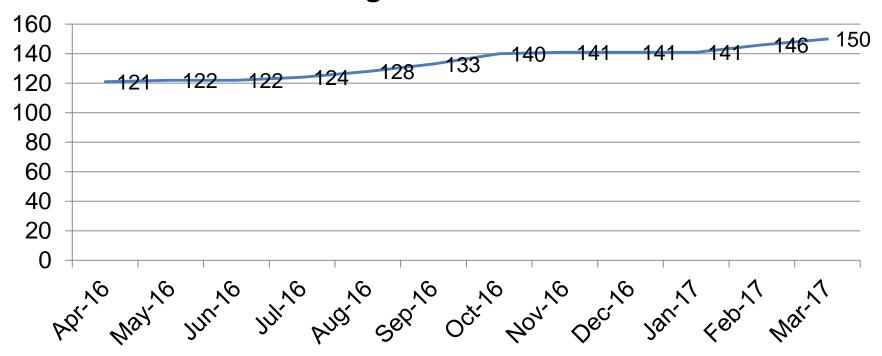
Total Expenditures to Date: \$360,036

Total Admin: \$285,003 (79%)



Multifamily Housing Programs

Housing Units Per Month



Total Expenditures: \$14,109,385

Total Admin & Project Delivery: \$783,896 (5%)



Brenda **Arnold Scott**

Deputy Director Planning and Grants Management

Retiring



What An Accomplished Career Looks Like

28.7
Years of Services

100,000
Affordable Homes
Created

\$2
Billion
Federal & Local
Funds Secured

\$200
Million
Liabilities
Mitigated

1.5
Million
Houstonians
Served

A Lasting Legacy

1988

Hired by Legal as paralegal assisting General Council for HCDD

1990

Accepted promotional transfer to Housing Department

2011

Created
Planning and
Grants
Management
Division of
HCDD

2015

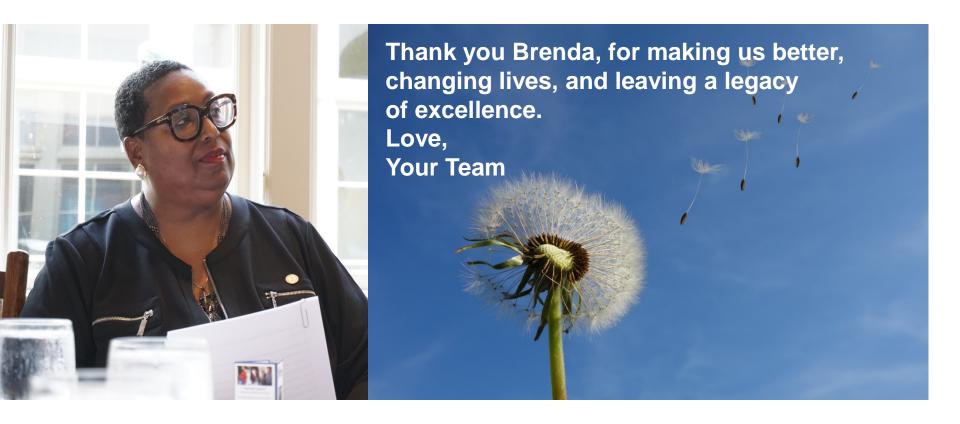
Promoted to
Deputy
Director of
Housing
Department



8 promotions in 28 years



The Sky's the Limit



THANK YOU



HOUSTONHOUSING.ORG





