### **Housing & Community Affairs Committee**

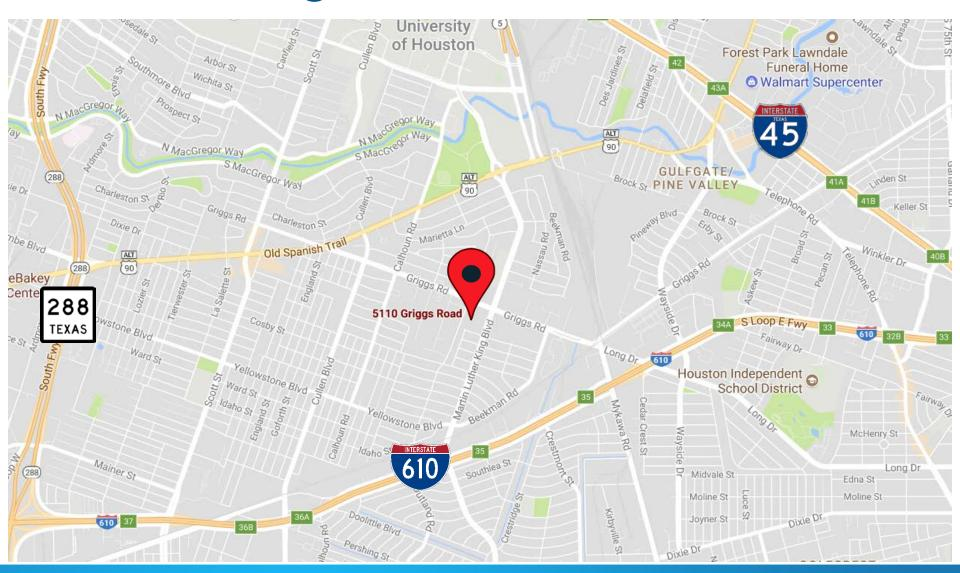
August 15, 2017







Sylvester Turner, Mayor Tom McCasland, Director





Total Project Cost: \$47,301,485 COH Funding: \$16,800,00

District: D



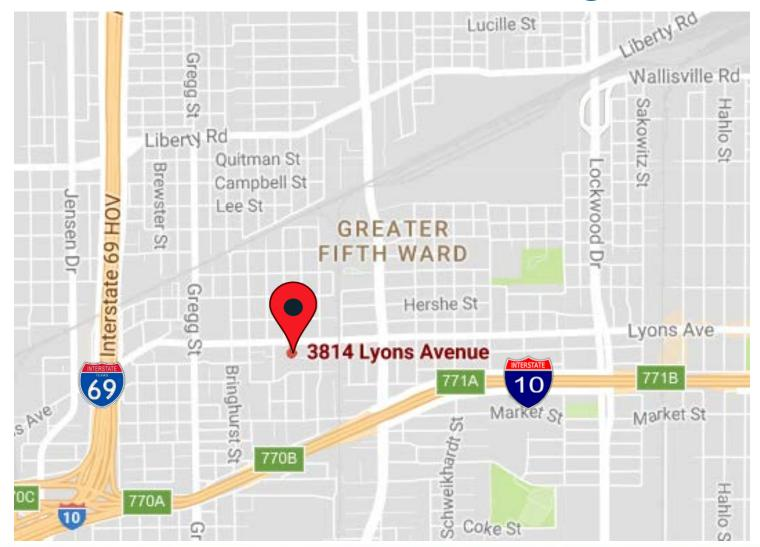






- Development is 90% complete
- Faces nearly \$6 million gap due to increases in construction and demolition cost
  - \$4 million contributed from developer fee
  - \$500,000 added from change to 80% rents
  - \$1.5 million proposed in additional CDBG-DR funding

# Pleasant Hill Village



## Pleasant Hill Village

Total Project Cost: \$3,577,201 COH Funding: \$3,267,201

District: B



# Pleasant Hill Village

- Rehabilitation project for 165-unit senior development in Fifth Ward
  - Additional \$1 million proposed grant results from restructuring the deal to reduce overall cost
  - Cost per unit for CoH is \$18,286

# Houston Housing Finance Corp.

District: D



### HHFC Lease

- Lease with option to purchase includes
  - 9.177 acres to be purchased from HCC
  - 2.944 acres already owned by CoH
- Annual lease payments are \$600,000 from years 3-9, and escalate to \$660,000 for years 10-30
- HHFC will pay \$325,000 of additional lease payment for every year property remains tax exempt.

# **HHFC** Purchase Option

- After one year, HHFC will have the right to purchase the land for
  - \$13.85 million plus
  - \$34.65 per square foot for the developable land from the 2.944 owned by CoH

# Priority for Repayment


- City will fully recoup \$8.8 million of EDI grant funds for use in other developments
- \$5.062 million in Section 108 Loans will be amortized over 20 years

# Housing & Community Affairs Committee Director's Report

August 15, 2017





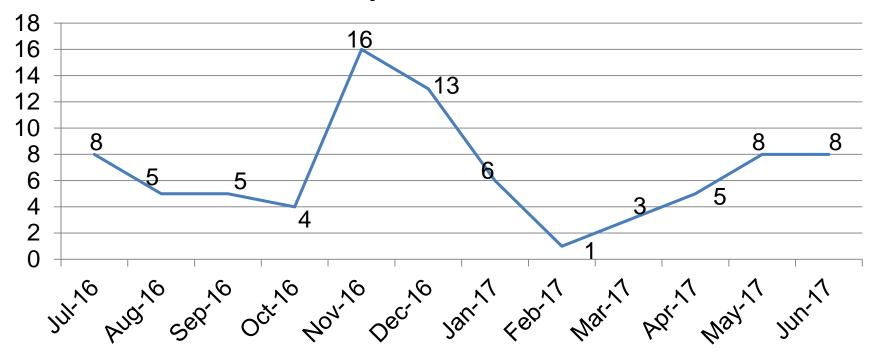




Tom McCasland, Director

# Disaster Recovery 2 Single-Family Home Program

**Total Homes Completed in Past 12 Months: 74** 

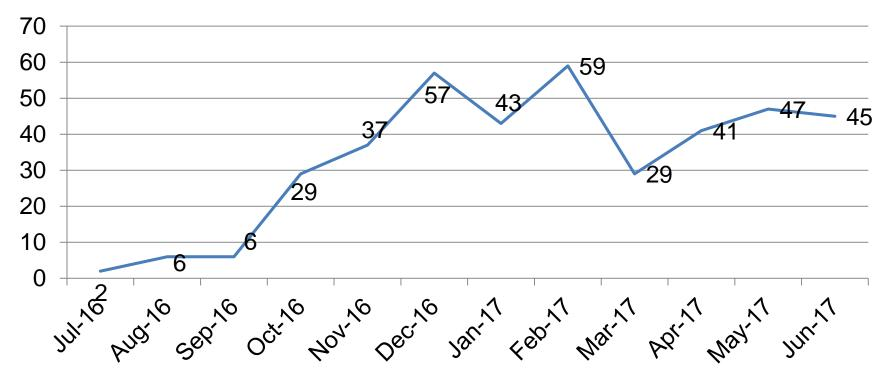


Expenditures: \$7,875,142

Admin & Project Delivery: \$2,056,054 (26.1%)

### Home Repair Program

#### **Total Homes Served in Past 12 Months: 399**



Total Cost of Repairs: \$3,346,300.70

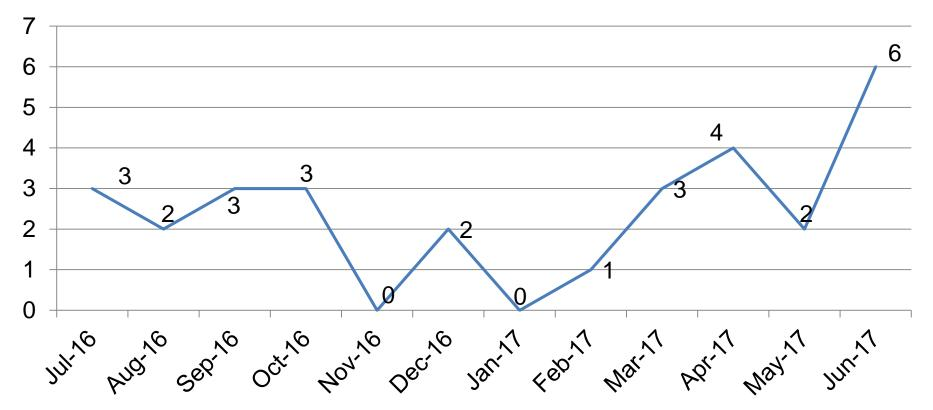
Total Admin: \$278,054.63 (8.3%)

# Blue Tarp Initiative Progress Report As of 08/11/2017

Status Report										Count			
Intake Applications										1,826			
	Completed Applications									708			
Ineligible & No Response									:	917			
Applications Under Review									,	128			
Title Issues									;	20			
Tax Issues										10			
Declined Services									}	27			
Tax and Title Issues										16			
Council District	Α	В	С	D	Е	F	G	Н	ı	J	K	Total	
Completed	30	711	11	570	22	9	0	255	101	10	107	557	
No Response	1	26	0	55	3	2	0	38	15	0	10	150	

### Homebuyer Assistance Program

**Total Homeowners Assisted in Past 12 Months: 29** 



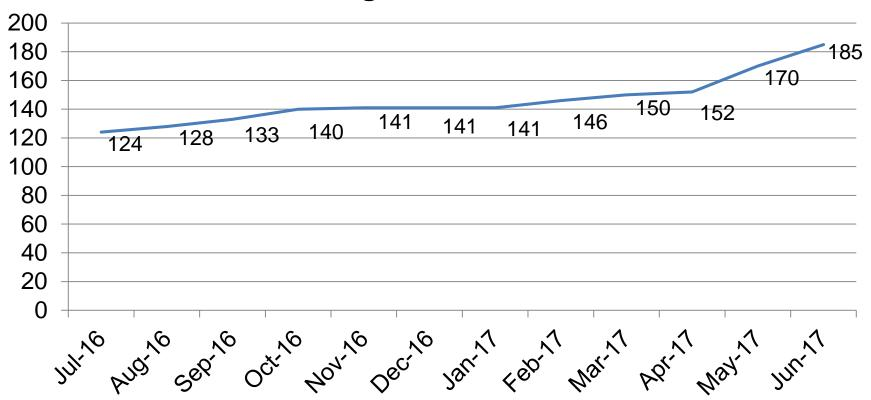
Total Expenditures to Date: \$493,974

Total Admin: \$262,073 (53%)



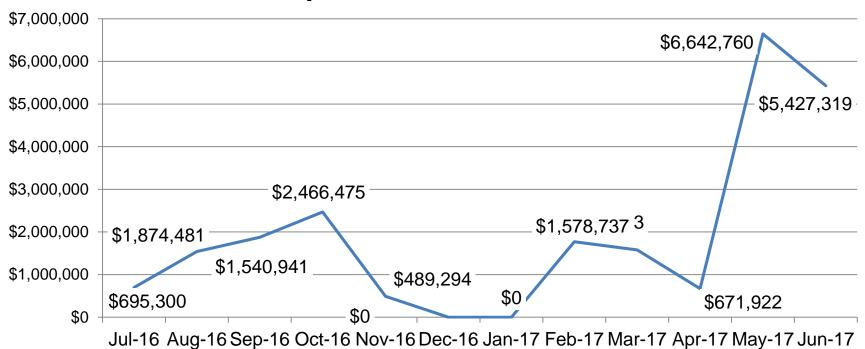
### Multifamily Housing Programs

#### **Housing Units Per Month**



### Multifamily Housing Programs

#### **Expenditures Per Month**



Total Expenditures: \$17,729,873

Total Admin & Project Delivery: \$730,026 (4.1%)

#### **Public Facilities**

#### **Program Expenditures by Month**

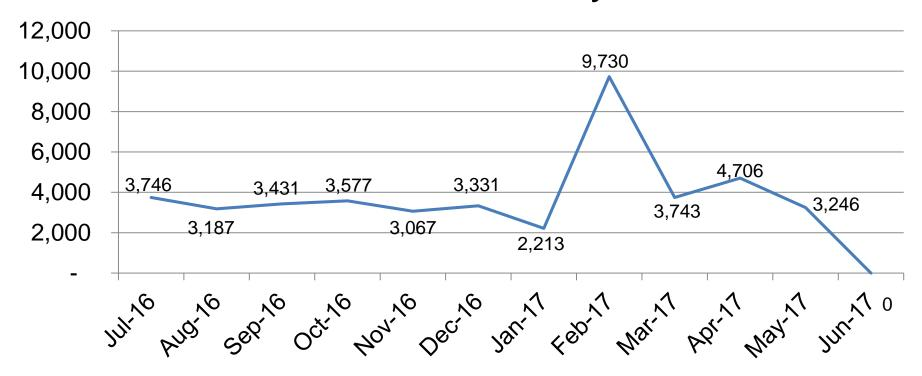


Total Expenditures: \$2,590,711 Current Projects: 24

Total Admin & Project Delivery: \$791,420 (30.5%)

#### **Public Services**

#### **Number of Clients Served by Month**



Total Expenditures: \$19,183,339

Total Admin: \$587,782 (2.9%)

## Preview of Projects in Development

- Star of Hope
- New Hope Housing at Reed Road
- SER-Ninos Children's Library
- SER-Jobs for Progress







Total Project Cost: \$58.7M COH Funding: \$800,000 District D

















### NHH at Reed Road

Total Project Cost: \$31,197,200 COH Funding: \$10,100,000

District: D





# **SER-Ninos Library**



### **SER-Ninos Library**

Total Project Cost: \$3.4 Million COH Funding: \$2 Million District J





# **SER-Jobs for Progress**



District I
City Investment: \$5.5 Million
Project Cost: \$10.4 Million



September 19 • 8:30 AM 1710 Telephone Road

# THANK YOU



HOUSTONHOUSING.ORG





