Update: Houston's Homeless Response System

Marc Eichenbaum
Special Assistant to the Mayor for Homeless Initiatives



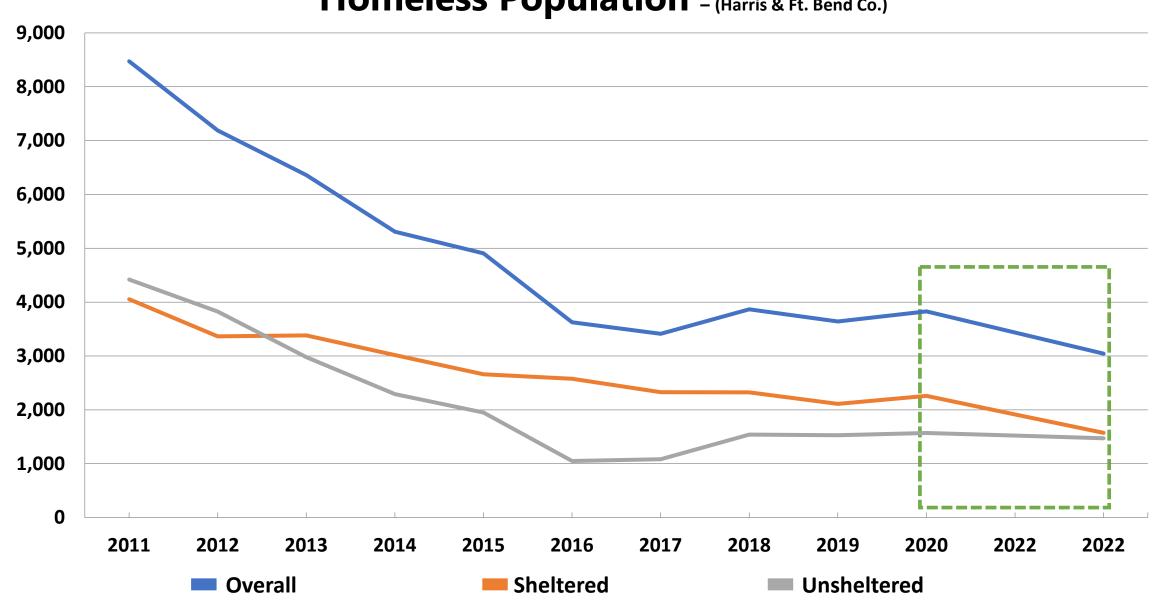




2022 Count & Survey

Population Trends/Changes





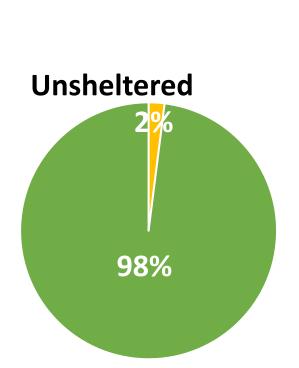
2022 Count

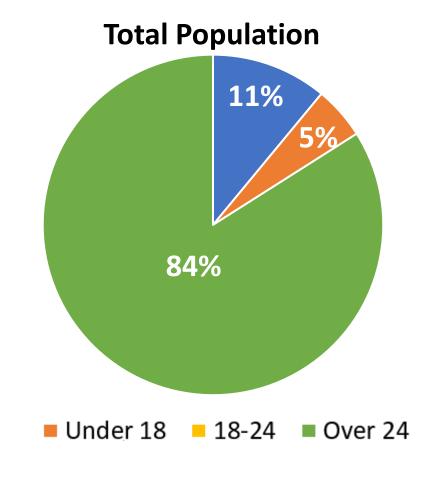
Greater Houston Area (Harris, Ft. Bend & Montgomery Co.)

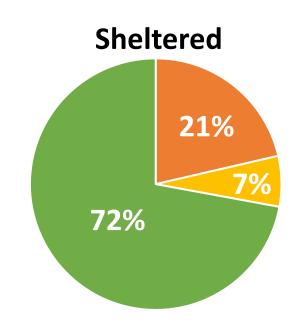
	Sheltered	Unsheltered	Total
2011	4,053	4,418	8,471
2020	2,318	1,656	3,974
2022	<mark>1,721</mark>	<mark>1,502</mark>	<mark>3,223</mark>

- 62% Overall Reduction since 2011.
- 19% Overall Reduction during Pandemic
 - Street/Unsheltered: -9%
- 2002 53% Sheltered + 47% Unsheltered
- 95% Unsheltered Pop. In Harris Co.

Age Distribution







- Only 1 unaccompanied, unsheltered child
- All Children (under 18) sheltered are w/ household unit.
 - 98% of unsheltered population is 25 or older
 - 30% of unsheltered population is 55 or older.

2022 – Population Characteristics

Of all those counted:

- 20% were experiencing chronic homeless
- 10% were <u>Veterans</u>
- 15% DV Victims

Of those experiencing unsheltered homelessness:

- 27% homeless due to a natural disaster or the Pandemic
 - 14% were homeless due to a natural disaster
 - of which 90% due to Hurricane Harvey
 - o 13% were homeless due to economic impact of COVID-19
 - of which 30% of these were homeless for the first time

2022 Count – Hurricane Harvey Impact

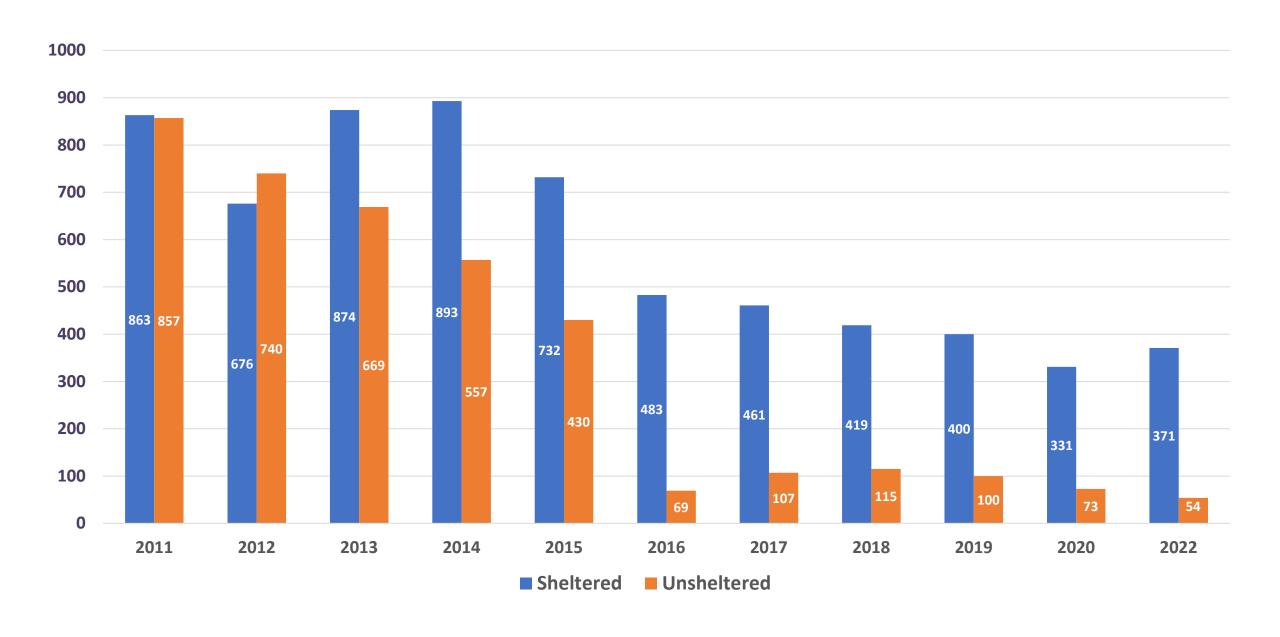
Hurricane Harvey Data

(landfall - 8/2017)

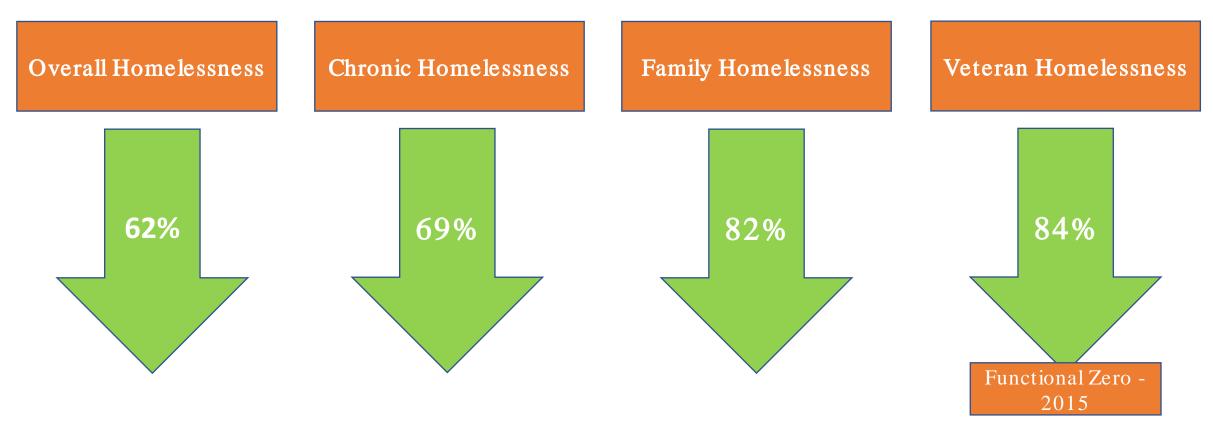
2018	2021	2022
19%	17%	13%

Long Term, Residual Impacts of Crises

Yearly Comparison – Survivors of Domestic Violence

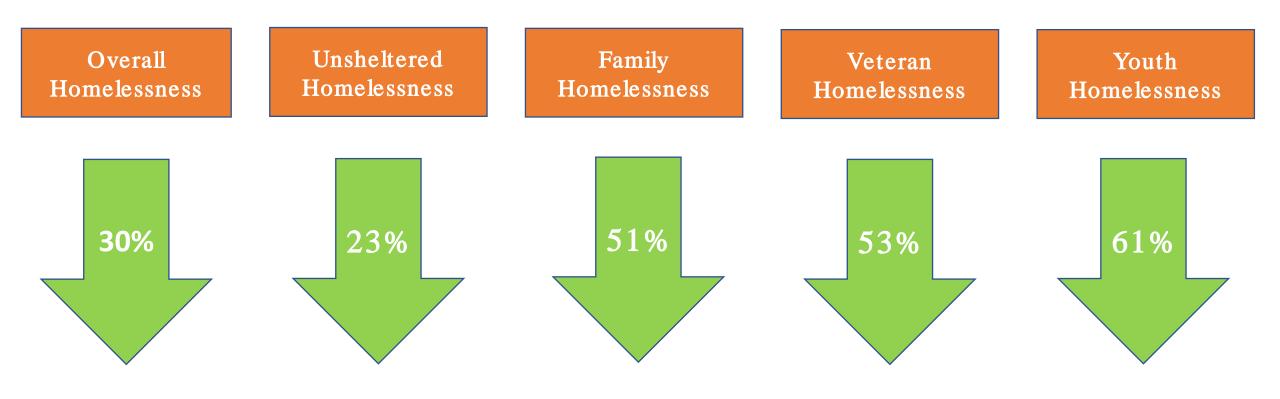


62% reduction in homelessness since 2011



- 25,500+ Individuals Permanently Housed since 20011
- 8,500+ Clients Currently Housed

30% Reduction in Homelessness since Mayor Turner Took Office (2015 VS. 2022)



- 19,000+ Individuals Permanently Housed since 2016
- 22,600+ Clients Housed since 2016

Community COVID-19 Homeless Housing Program (CCHHP)

Overview



Initial 2 Yr. Goal - House 5,000 Individuals

- Housed 8,000+ individuals in first 18 months.
- New Goal- House 7,000 additional individuals by 2024.
- Leading the nation in permanently housing the homeless during COVID



\$165 Million (\$65M + 100M)

- 90% Federal Funds (primarily COVID related)
- Funded by the City, County & State
- Outreach/Housing Navigation, Rent, Supportive Services, etc.

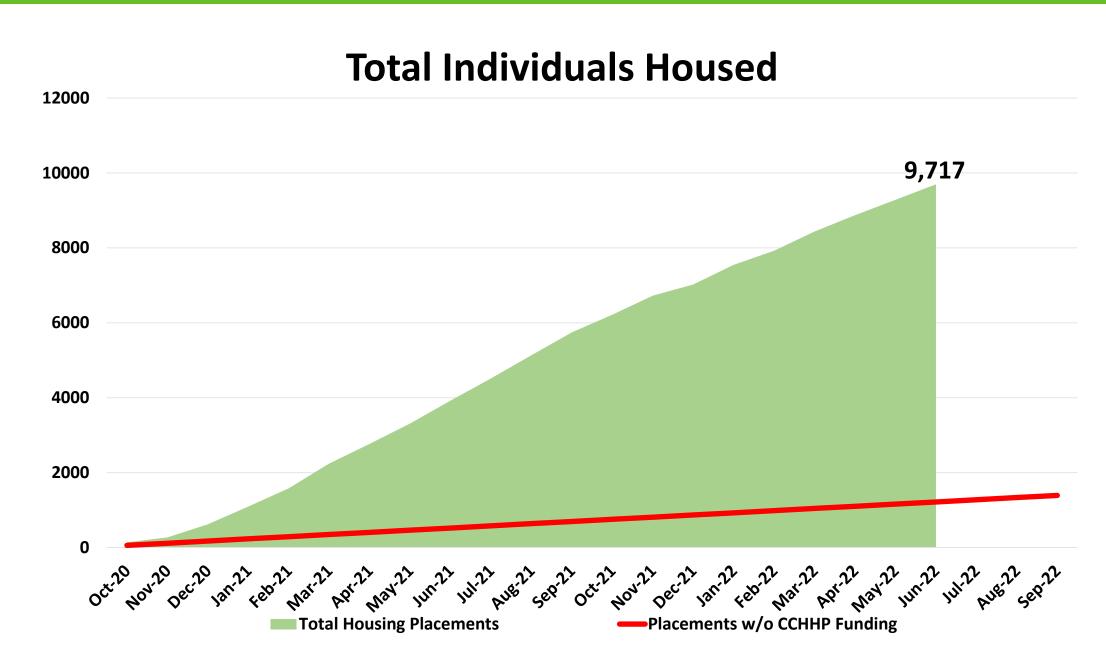


Joint Project - City + County

- Coalition for the Homeless planning & management
- Local homeless agencies housing and case management



Housing as an Infectious Disease Control Response



Three Components



PSH

Provide long-term rental assistance & supportive services to individuals primarily living on the streets and/or in encampments.

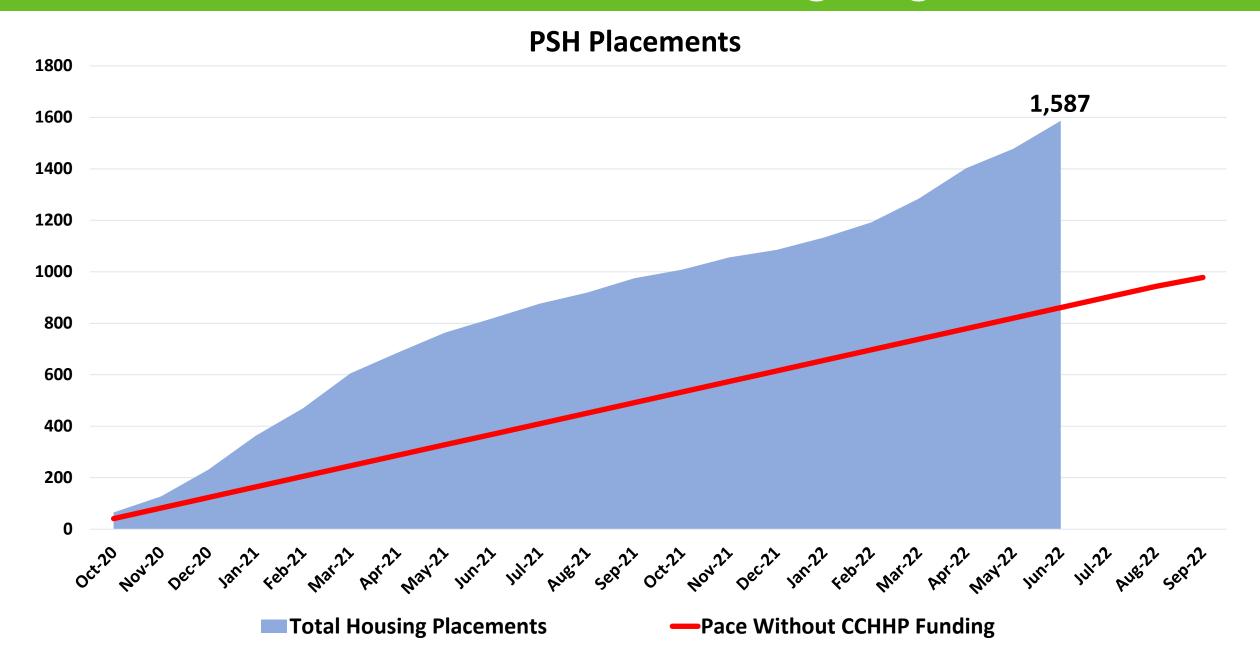
Rapid Rehousing

Provide short-term rental support (up to 1-year) & case management for households currently and/or newly homeless.

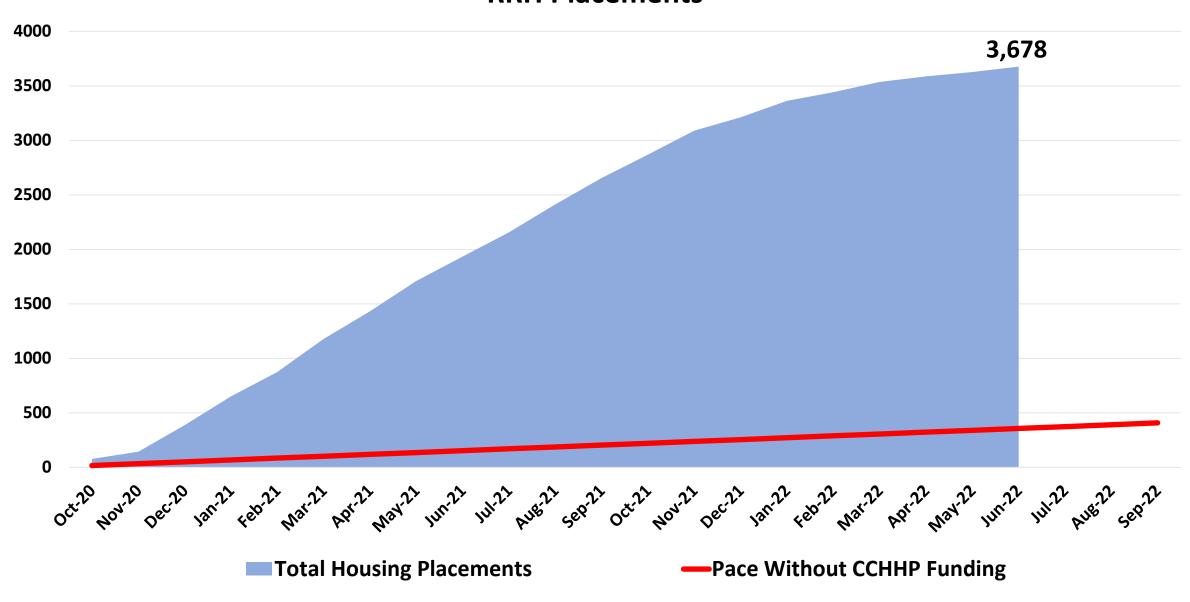
Diversion

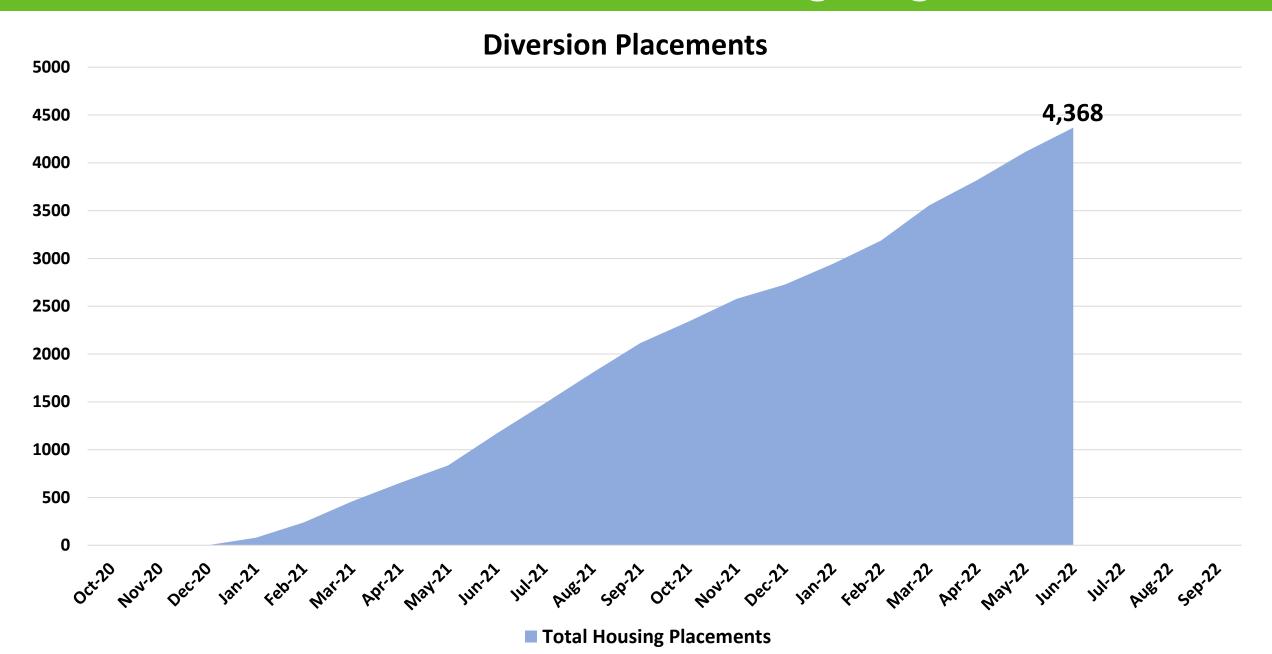
Homeless prevention services to maintain or regain housing (optional: up to 3-months rent assistance) to prevent people facing housing instability from entering the homeless system.



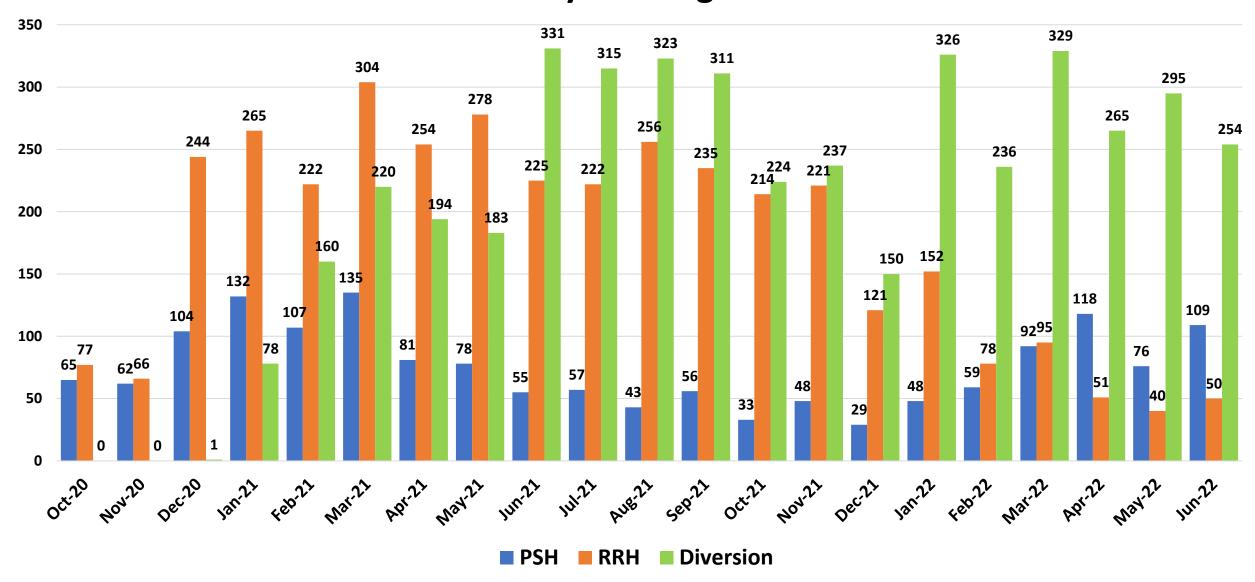


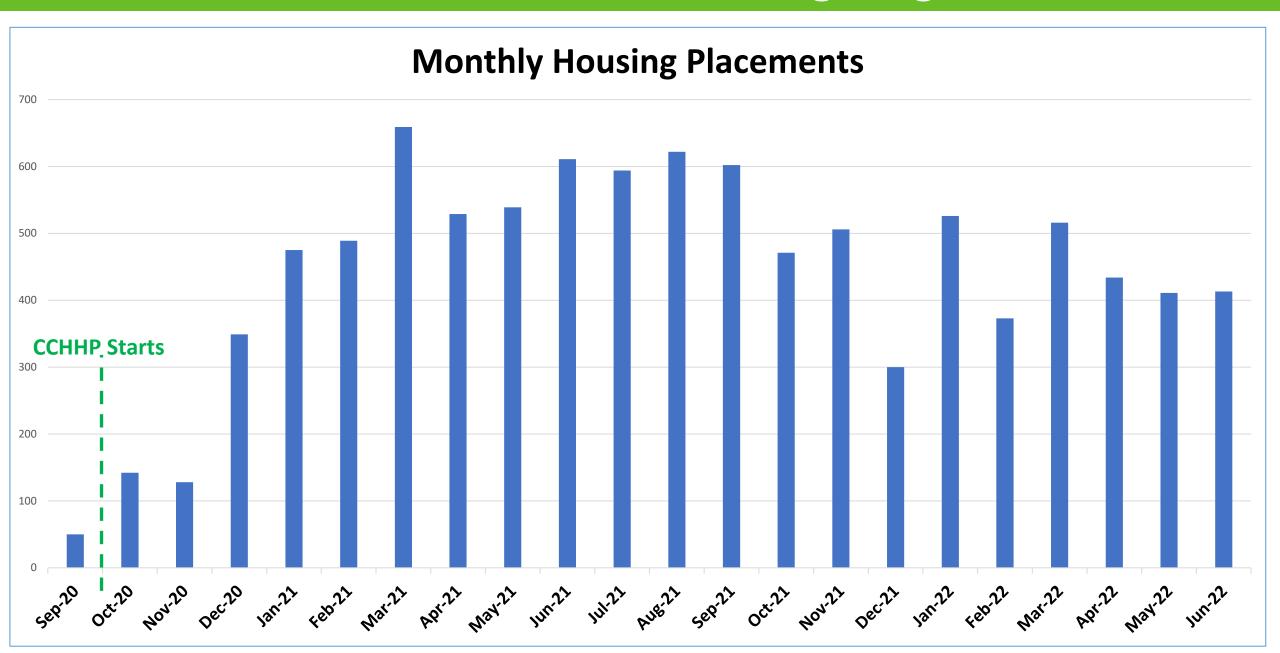


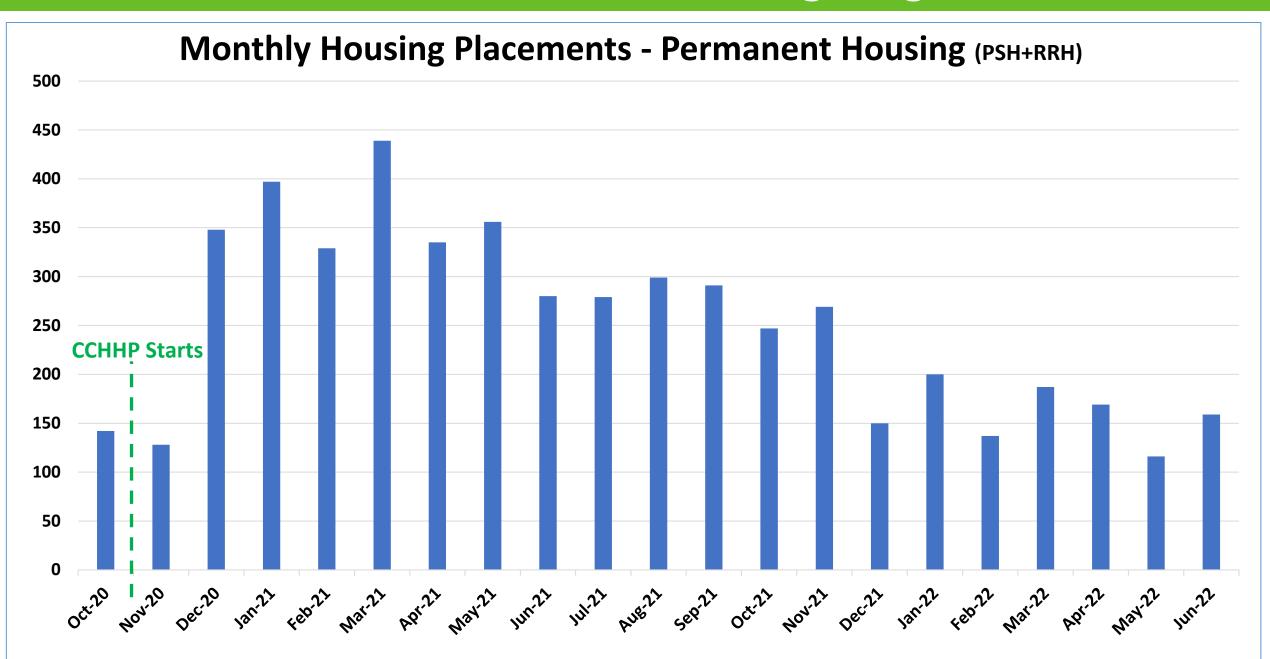




Total Monthly Housing Placements

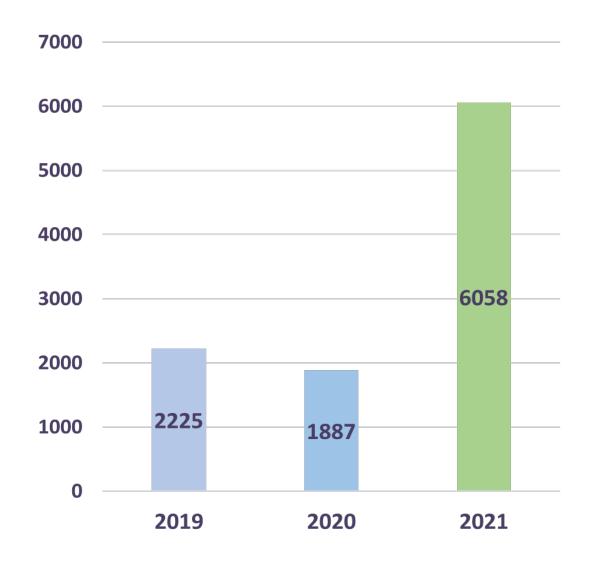




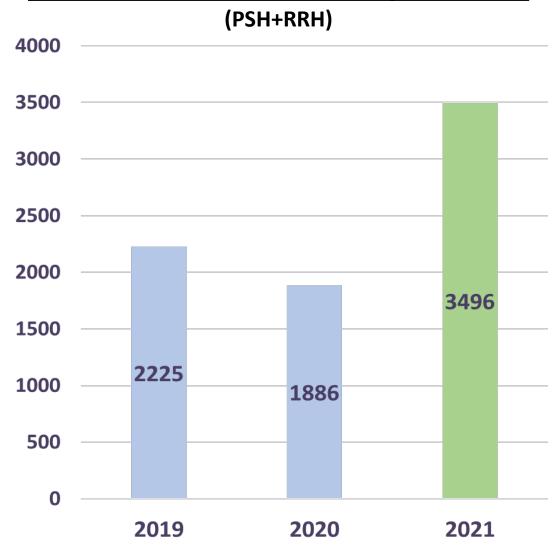


Impact: COVID-19 Homeless Housing Program

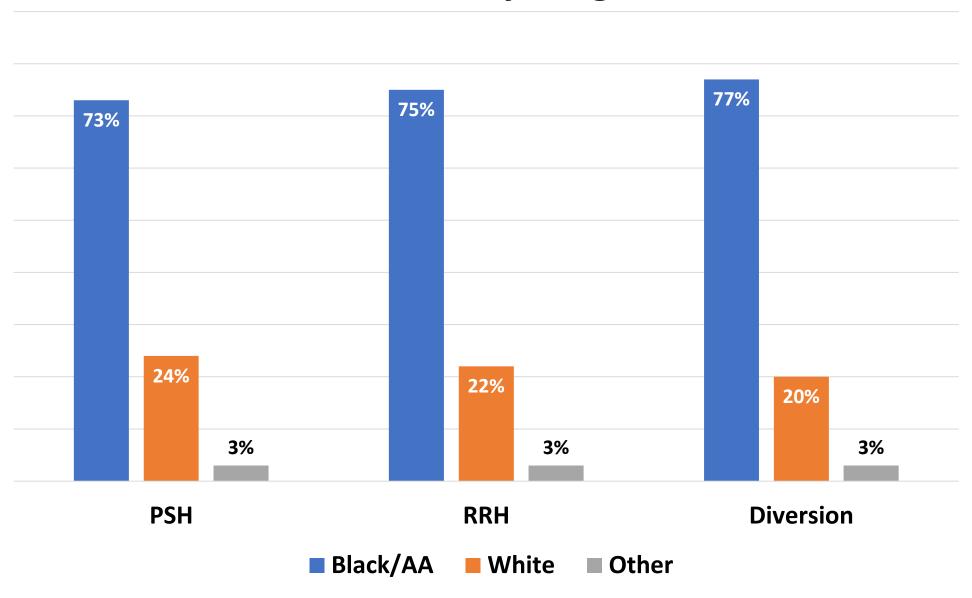
Individuals Housed



Individuals Permanently Housed



Race Data by Program



Racial Equity

	City Pop.	Homeless Pop.	CHHP Served
Black / African American	17%	55%	74%
Hispanic / Latino	38%	14%	12%
White / Anglo	35%	33%	12%
Other	10%	3%	2%

Next Step - COVID Homeless Housing Program

Phase 2



\$100 Million

- 3-year Program (funds must be spent by September 2023)
- Funded by: City, County & State
- Federal (COVID) Funding



Housing Vouchers

- 1,000 Emergency Housing Vouchers
- 400 Emergency Housing Vouchers from the State (pending request)
- Must be utilized by September 2024
- Vouchers are good through 2030



Goals

- House an Additional 7,000 Individuals
- Reduce Overall Homeless Population by ½ ... again
- Decommission all Medium and Large Encampments
- Reduce Unsheltered Homeless Population to approx. 1000 individuals

Encampment Decommissioning through Housing

Embracing Housing as the Solution to Homelessness and Encampments

COVID funds help speed housing effort for homeless

By R.A. Schuetz

STAFF WRITER

At the southern corner of downtown, underneath the tangle of freeways where I-45 meets I-69, Monday night was filled with quiet anticipation. Housing was coming.

In the encampment called home by roughly three dozen, Steven Dennis couldn't sleep. Regina Tut talked of her excitement. A man named Angel wondered if he could finally start anew.

And as the morning

broke, balmy and clear, there they were: Staff from a collection of groups working to serve the homeless were raising a white canopy a few yards from the double row of tents sheltered beneath I-45. Housing navigators and case managers setting up at tables and folding chairs underneath. A van from Metro that would drive people to a converted hotel, where they'd live until connected with permanent housing, pulling up at the side of the block.

Since more than \$65 million in COVID-related fund-



Marie D. De Jesús / Staff photographer

A man gathers his belongings from an encampment under I-45 before getting transported to new housing.

ton and Harris County's coffers, they have worked in tandem with a number of partners to ramp up the housing units available to move people out of homelessness. As they've done so, they've picked up the pace at which homeless encampments are being "decommissioned" - the group's term for offering the residents of a camp permanent housing, then clearing the site, usually with fencing, to prevent the camp from reforming. The process provides a way out

of chronic homelessness to the many who choose housing and the services that go with it, a dislocation to the smaller group who do not.

The ultimate success of Houston's encampment strategy could have rippling effects across the country. Cities including Austin and Dallas are seeking to emulate Houston's program, said Marc Eichenbaum, special assistant to the mayor for homeless initiatives; others, including Denver and Spokane, Wash., are watching closely.

Homeless continues on A13

Index

 Comics.......D4
 Editorials.....A15
 Obituaries...A14
 Texas Inc......B1

 Crossword...D3
 Horoscope...D4
 Sports.......C1
 TV.........D3

 Directory.....A2
 Lottery......A2
 Star.......D1
 Weather.....A16

@HoustonChron Houston-Chronicle HoustonChronicle Com: Visit now for breaking news, constantly updated stories, sports coverage, podcasts and a searchable news archive.



Decommissioned Encampments & Results (as of 4/15/22)

Encampments Decommissioned **57**

Individuals Engaged 343

Individuals Housed 307 (90%)

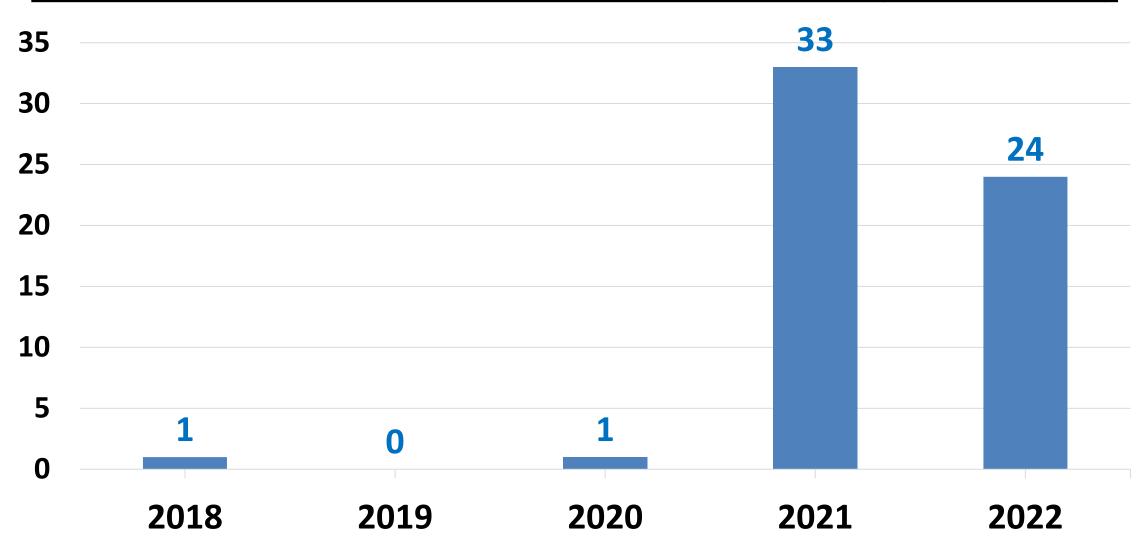
Indiv. Housed by System*
267 (78%)

*in permanent housing or at Temp. Nav. Center awaiting permanent housing placement.

Location	Number of Encampments	Number of Inhabitants	Refused	Self-Resolved	Housed by System	Total Housed (Self + System)	Wellness Cntr - "Bonus" Clients
45 N / Crosstimbers	2	28	1	1	26	27	0
500 Fannin	1	11	1	0	10	10	0
Triangle	1	3	0	0	3	3	0
Allen Parkway / 45N	2	53	3	4	46	50	0
Hollister/Tidwell	1	10	0	2	8	10	0
i10 W / Silber	1	2	2	0	0	0	0
59 SW / F.V. + Westpark	2	11	7	0	4	4	0
US90 / S Post Oak	1	2	1	0	1	1	0
Louisiana / Pierce (Fed Building)	1	8	2	1	5	6	0
i10 W - San Felipe / Blalock	2	3	1	1	1	2	0
290 corridor - part 1	5	17	2	1	14	15	0
290 corridor - part 2	4	21	3	1	17	18	0
610-Heights	1	10	1	1	8	9	0
Hamilton / "Hilltop"	1	35	5	8	22	30	0
45 South part 1	3	22	0	3	19	22	3
45 South part 2	5	17	0	1	16	17	0
610 / Post Oak	1	2	0	2	0	2	0
45 North- Tidwell to Beltway 8	3	20	2	6	12	18	0
610 NW	4	11	2	0	9	9	1
610 W / Uptown	4	12	2	3	7	10	0
610 SW / Beechnut	1	3	0	0	3	3	0
i10 W / Houston Ave	1	2	0	1	1	2	0
i10 E - City	1	1	0	0	1	1	0
45 N Central	3	6	0	0	6	6	0
288 Central / Section H	2	1	0	0	1	1	0
610 E / Fulton	1	4	0	2	2	4	2
Spur / Richmond	2	13	0	0	13	13	1
Spur / West Alabama	1	14	0	2	12	14	1
Total	57	343	36	40	267	307	8

Decommissioned Encampments

Encampments Decommissioned through Housing



Encampment Decommissioning

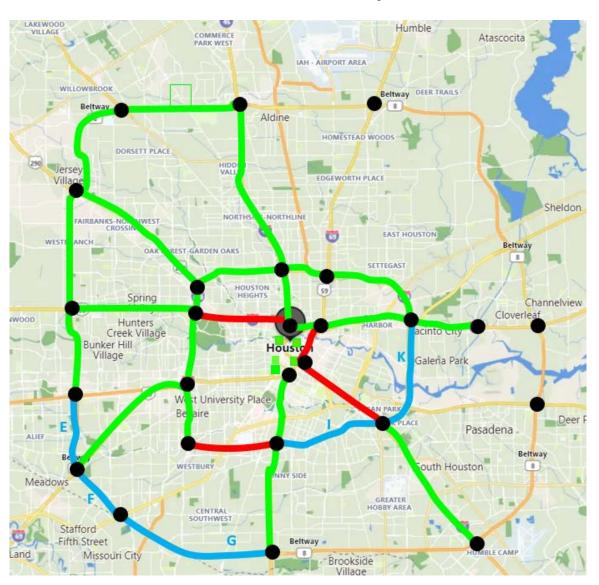




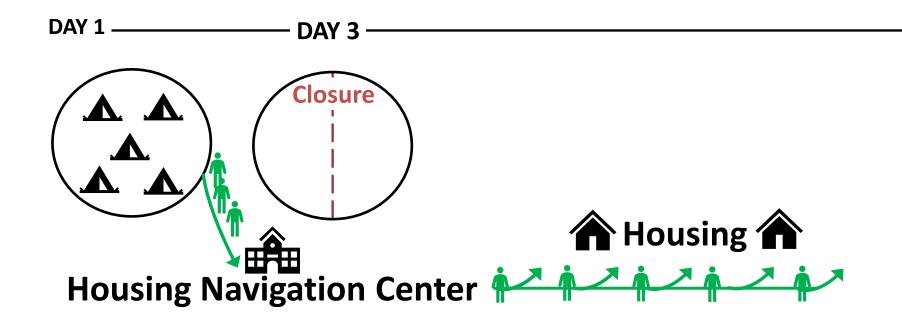
Encampment Decommissioning-Housing Strategy

Phase 1 – Street level tents/structures at major intersections and highways.

Key = Decommissioned through housing and/or no encampments. = Decommissioning almost complete = Planned decommission w/n a month = Substantial structures.



Role of the Housing Navigation Center



Note: To house all inhabits and decommission an encampment in 3 to 5 days, requires 4-8 weeks of (mainly offsite) prep work.

DAY 90

Housing Unit Crisis

Three Keys of Homeless Housing







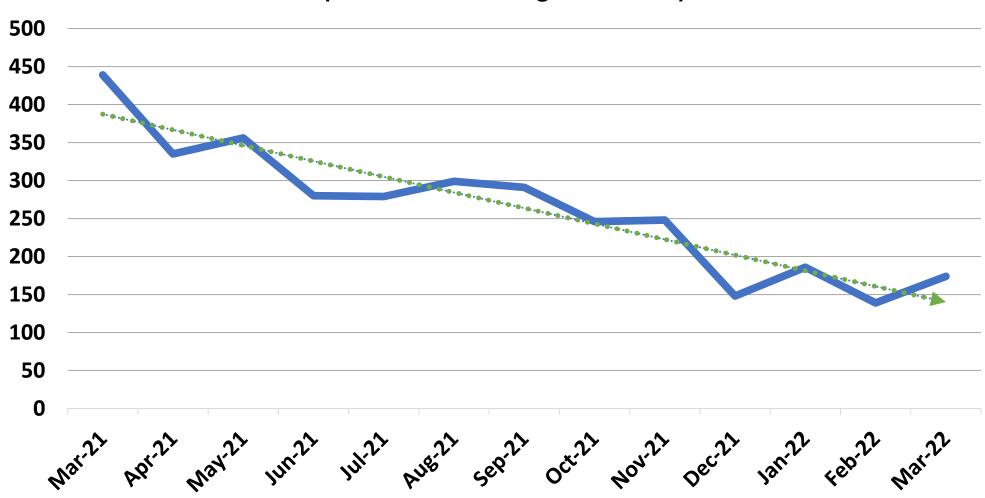
1- Bedroom Shortage Crises



Housing Units

1-Bedroom Shortage - Impact on Individuals Housed

(Permanent Housing: PSH + RRH)



Solutions Explored

- Enhanced Landlord Engagement Team
- Apartment Incentives
- Apartment Locator/Broker Incentive Program
- Utility Payee Program
- Parent Leasing Pilot
- Co-Housing Clients in Shared Units
- Supp. Property Damage Insurance Pool
- Mayor's Office Landlord Intervention
- "Rapid Development" Supportive Housing and/or non-traditional Acquisition/Conversion

Traditional Solution – Cap. Development



New Hope Housing - Sakowitz



New Hope Housing's Rittenhouse

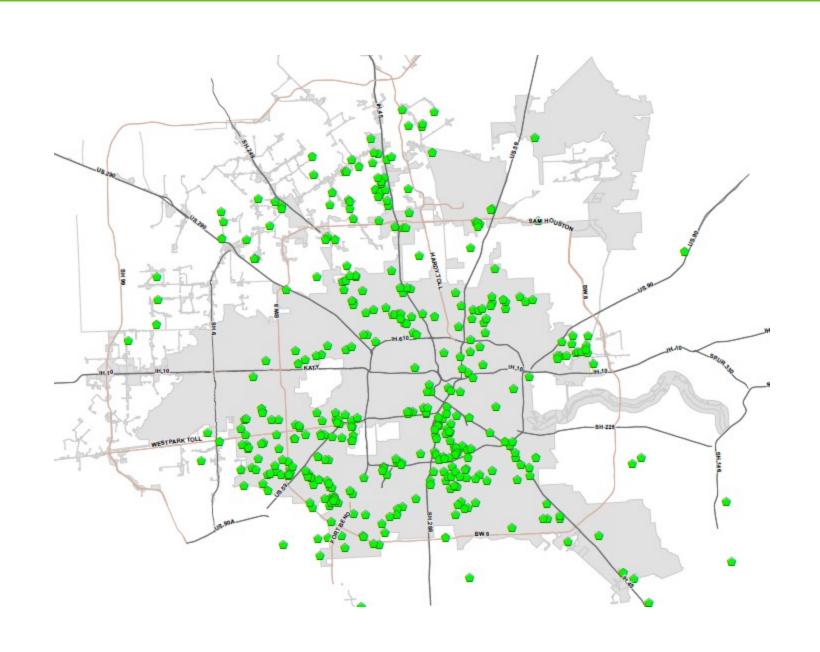


The Women's Home - Jane Cizik Garden Place



Travis Street Plaza Apartments

Traditional Solution – Open Market











Acquisition and Construction Comparison

	New Multifamily Development	Existing Multifamily Acquisition	Motel Acquisition Conversion
Cost / unit	\$150-180k / unit	\$100-200k / unit	\$40-80k / unit
Time to become Operational	2-3 Years	6 - 24 months	3-8 months

Marc Eichenbaum Special Assistant to the Mayor for Homeless Initiatives

Marc.Eichenbaum@houstontx.gov





