PUBLIC SECTOR SERVICES MANAGEMENT SYSTEM - CONTRACT EXTENSION



Mai Fung, Assistant Director – Enterprise Applications, Houston Information Technology Services

Summer Xiao, Deputy Chief Information Officer – Enterprise Applications/Project Management Office, Houston Information Technology Services

May 04th, 2023

BOTTOM LINE UP FRONT



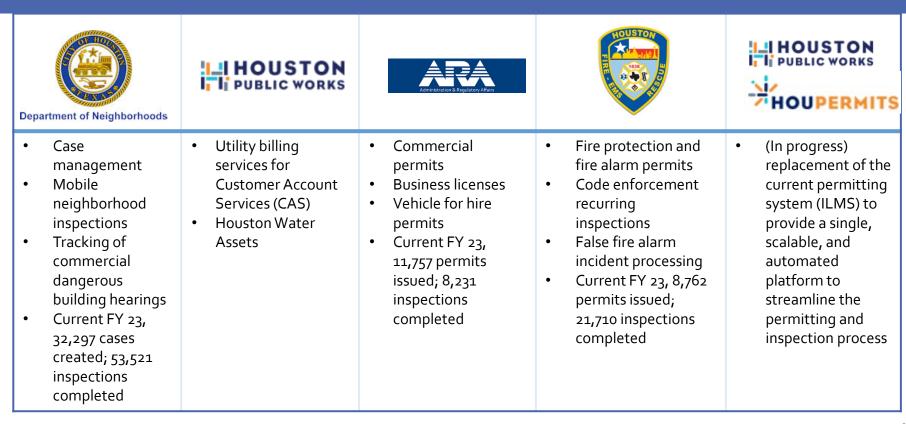
Council Action Request	Amend contract to extend and increase maximum spending authority					
Vendor	Infor Public Sector, Inc.					
Purpose	Streamline citizen services including utility customer service for water billing, various licenses, permits, and inspections. Request to extend the contract for additional license acquisition					
Spending Authority Requested	Original \$14,795,359.71 + \$9,596,508.09 = \$24,391,867.80					
Term	Original Term — May 28 th , 2017 — May 27 th , 2024 New Term — May 28 th , 2024 — May 27 th , 2029					
MWBE Goal	24%					
Primary Department Users	ARA, DON, HFD, HPW					

Public Sector Services Management System – Vendor Software Overview

Software is used by a variety of industries as well as federal, state, and local governments to streamline business and citizen services. The Community Development and Regulation software (CDR) include the following modules:

- Licensing Issue, renew, and collect fees
- Permitting Applications, reviews, hearings, inspections, and fees
- Billing Invoices, notices, payments, fees, and delinquencies
- Public portal Application submittal, fee collection, and project status visibility
- Mobile inspections Mobile Field Inspector App to process inspections and citations

Public Sector Services Management System – Usage Overview



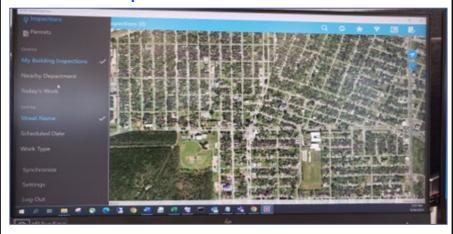
PUBLIC SECTOR SERVICES MANAGEMENT SYSTEM USAGE HIGHLIGHTS



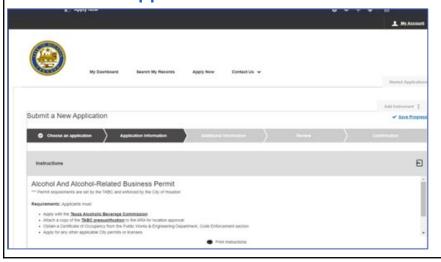
DON Mobile Inspection




HFD Field Inspection



ARA Permit Application



HPW Water Billing



Financial Forecast

	Year 1	Year 2		Year 3		Year 4	Year 5	Total
HITS Maintenance	\$ 573,551.27	\$ 596,493.32	\$	620,353.05	\$	645,167.17	\$ 670,973.86	\$ 3,106,538.67
HITS Subscription	\$ 105,908.50	110,144.84	\$	114,550.64	\$	119,132.66	\$ 123,897.97	\$ 573,634.61
HPW Maintenance	\$ 562,258.65	\$ 584,748.99	, \$	608,138.95		632,464.51	\$ 657,763.09	\$ 3,045,374.19
HPW Subscription	\$ 30,902.26	32,138.35	\$	33,423.88		34,760.84	\$ 36,151.27	\$ 167,376.60
Planned Growth	\$ 379,523.34	564,705.10	\$	575,293.30		586,305.04	\$ 597,757.24	\$ 2,703,584.02
Total	\$ 1,652,144.02	1,888,230.60	\$	1,951,759.82	_	2,017,830.22	\$ 2,086,543.43	\$ 9,596,508.09



A&D

