CITY OF HOUSTON

BUSINESS OPPORTUNITY

Minority, Women, and Small Business Enterprise Awards Report FY2017 July 01, 2016 - June 30, 2017






Table of Contents

| MWSBE Awards Summary | 3-5 |
|---|----------|
| Citywide Summary | |
| Citywide Dollars Awarded | 6 |
| Year to Date Participation Citywide | 6 |
| Citywide MWSBE Awards by Certification Type | 7 |
| Citywide MWSBE Awards by Vendor Type | 7 |
| Citywide MWSBE Awards by Ethnicity and Contract Type | 7 |
| Citywide MWSBE Awards by Ethnicity | 7 |
| Citywide MWSBE Awards by Industry Type | 8 |
| Utilization of Certified Vendors by Industry Type | 8 |
| Citywide Awards by Department | 9 |
| MWSBE Awards by Department | |
| Administration Departments | |
| Administration and Regulatory Affairs | 11 |
| City Controller's Office | 12 |
| Finance | 13 |
| Houston Information Technology Services | 14 |
| Human Resources | 15 |
| Legal Mayor's Office | 15 17 |
| Mayor's Office Strategic Procurement Division | 17 |
| | 10 |
| Development and Maintenance Departments | |
| Fleet Management Department | 19 |
| General Services Department | 20 |
| Houston Airport System | 21 |
| Public Works and Engineering | 22 |
| Solid Waste Management Department | 23 |
| Human and Cultural Services | |
| Department of Neighborhoods | 24 |
| Houston Health Department | 25 |
| Housing and Community Development Department | 26 |
| Houston Parks and Recreation Department | 27 |
| Houston Public Library | 28 |
| Public Safety Departments | |
| Houston Emergency Center | |
| Houston Fire Department | 29 |
| Houston Police Department | 30 |
| Municipal Courts Department | 31 |
| Appendices | |
| APPENDIX A: Citywide Exempt and Waiver Contracts | 32-45 |
| APPENDIX B: Contracts by Council District | 46 |
| APPENDIX C: Historically Underutilized Business (HUB) | 47 |
| APPENDIX D: Disadvantaged Business Enterprise (DBE) Contracts | 48 |





Background

In furtherance of the City of Houston's commitment to ensure the success of minority, women-owned, and small business enterprises (MWSBEs), the Office of Business Opportunity (OBO) is charged with creating a competitive and diverse business environment in the City of Houston by promoting the growth and success of these historically underutilized businesses, through their meaningful participation in the government procurement process. This progress is measured, in part, by monitoring the extent of these groups' participation on City contracts.

In compliance with Chapter 15, Article V of the City Code of Ordinances, this report details the progress city departments have made towards attaining the utilization goals established for the City's MWSBE program. In addition, for the purpose of reporting the awards to certified firms on all city-related contracts, this report includes the dollars amounts awarded to certified Disadvantaged Business Enterprises (DBE) who participate in United States Department of Transportation funded contracts (listed separately in Appendix C).

MWSBE Awards Summary *

Year to date FY2017, the City of Houston awarded a total of \$1,120,174,256 to firms on construction, professional services, and goods & services agreements, with \$230,611,089 awarded to certified minority, women, and small, business enterprises (MWSBE) firms. Of that, \$81,129,767 were exempt contracts, \$223,046,810 were contracts with waivers, and \$15,692,641 were non-goal oriented contracts. Therefore the total dollar amount awarded on goal-oriented contracts only was \$800,305,038, of which \$217,581,158 was awarded to certified MWSBE firms, yielding an average utilization rate of 27.2 %

On analyzing participation of MWSBE firms on **goal-oriented** contracts by **ethnicity**, Hispanic-owned businesses received the largest share-\$80,801,900 or 37.1 % of the total amount awarded to certified firms. Asian-owned businesses came in second, \$43,096,369 award or 19.8 % of dollars awarded. Black-owned firms came in third with \$41,629,944 or 19.1 %. Caucasian Women- owned firms were fourth with \$31,469,766 or 14.5 %. Other-owned firms were fifth with \$11,360,703 or 5.2 %. Native American-owned firms were six with \$4,986,335 or 2.3 % . Awards to certified firms each on these contracts totaled 3033 with the following breakdown: Hispanic - 807, Black - 741, Caucasian Women - 592 , Asian - 576, Non-minority Male - 258, Native American - 39.

When analyzed by **industry**, MWSBE certified firms on **goal-oriented** construction contracts were awarded \$120,819,447, which is 30.5 % of the total amount of \$396,293,167 awarded in all city-related construction projects. \$62,586,848 or 32.2 % of all professional services contracts awarded citywide, totaling \$194,668,887, went to certified firms. A total of \$34,174,863 was awarded to certified firms on goods & services projects, which is 16.3 % of the \$209,342,983 awarded to all goods & services projects citywide.

*This report excludes PCard for the second half of FY2018.

Summary of Exempt and Contracts with Waivers

As stated above, \$81,129,767 were contracts exempt from a goal for reasons such as grant and state funds. The remaining \$223,046,810 include contracts that are subject for approval by OBO for a goal waiver due to sole source, non-divisibility, interlocal agreements, cooperative purchasing agreements, DIR, HGAC, no certified firms available, etc. Please see Appendix A for more details.





Certification Types

Minority Business Enterprise (MBE) certification applies to firms owned and operated by minorities. MBE goals may be applied to any locally funded contract type.

Women Business Enterprise (WBE) certification applies to firms owned and operated by females. As of July 1, 2013, pursuant to amendments to Chapter 15, Article V of the City Code of Ordinances, WBEs have been reinstated on construction contracts, therefore, WBE goals are now applied to any locally funded contract types.

Small Business Enterprise (SBE) certification is race and gender neutral, and applies only to eligible firms in the construction industry. SBEs can be used, up to 4%, to meet contract specific subcontracting MWBE goals on construction related contracts.

Persons with Disabilities Business Enterprise (PDBE) certification applies to eligible firms owned and operated by a disabled veteran or individuals with an existing medically determined physical or mental impairment of a chronic or permanent character. PDBE utilization may be used to augment citywide goals set by City Council. Most PDBEs have multiple certification types. At the time that a contract is awarded, the prime contractor determines which certification type will be utilized. In most cases, PDBEs are utilized as an MBE or SBE.

Disadvantaged Business Enterprise (DBE) certification is a federal certification and applies to firms owned and operated by economically disadvantaged individuals. DBE goals apply only to U.S. Department of Transportation contracts that receive Federal financial assistance.

Goal Oriented Contracts

There are three types of goal-oriented contract and non-contract projects: construction, professional services and purchase of goods & services. These projects are goal-oriented, which requires MWSBE utilization. The following are the types of goal-oriented contracts and their annual citywide goals set by City Council.

Construction contracts are related to construction projects above \$1M. The citywide goal for construction contracts is 34%.

Professional Services contracts (also known as Regulated contracts) require a professional license e.g. architect, engineer, attorney, or accountant etc. The citywide goal for professional services contracts is 24%.

Goods & Services^{*} contracts provide for the supply of goods and non-personal or nonprofessional services above \$100K. The citywide goal for goods & services contracts is 11%.

The following are subcategories under goods & services contracts. These are non goal-oriented contract types and do not have citywide goals set by City Council. Note: the utilization of certified vendors on purchase orders and Pcards augments the citywide goal achievement percentage. Purchase orders and Pcard purchases are included in the "goods & services total" in this report.

- Purchase orders: direct orders for various purchases made from vendors.
- PCard purchases: direct purchases from vendors using City of Houston purchasing cards





Contracts with Waivers** are contracts that don't have a goal per Chapter 15, Article V, Section 15-83, these contracts must be reviewed and approved by the Office of Business Opportunity (OBO). The following reflect the most frequent circumstances under which OBO may approve a request to waive a contract goal:

- Emergency Contracts A public or administrative emergency exists which requires the goods or services being procured to be provided with unusual immediacy.
- Specialized Contract If goods and services being procured are specialized, technical or of a unique nature as to require the contracting department to select its contractor without application of a goal.
- Economic Burden or Risk If requiring a goal would impose an unwarranted economic burden or risk on the City or unduly delay acquisition of the goods or services, or is not in the best interest of the City.
- No MWSBEs available There are no MWSBEs available in the market to perform the work required in the contract or who possess the specialized license or certification required to do the work.
- Interlocal Agreements/Cooperative Purchasing Agreements/DIR/HGAC These are agreements the City enters into with other governmental entities in the interest of cooperatively sharing resources for their mutual benefit.
- Non Divisible The contract cannot be divided to include the use of subcontractors.
- Sole Source Contracts awarded to meet a need that can only be supplied from a firm that provides specialized and/or unique products or services.
- **Direct shipment** Contracts where the goods are directly shipped to the customer.

* As per the recommendation of Strategic Purchasing Division, 'Purchasing' Contracts will be referred to as 'Goods & Services'. The Report has been edited to reflect this change.

**Departments are required to request a 0% goal from OBO, however, in some cases a department has requested a 0% goal directly from City Council.

Non Goal-Oriented Contracts - Construction contracts \$1,000,000 or less and Goods & Services contracts \$100.000 or less. These are contracts that do not require certified firms or a review from the Office of Business Opportunity.





Citywide Dollars Awarded

| | Α | В | C=A+B | D=B/C |
|-----------------------|---------------------|-----------------|-------------------------|------------|
| Contract Type | Non MWSBE Amount | MWSBE Amount | Total Amount Awarded | MWSBE % |
| Construction | \$275,473,721 | \$120,819,447 | \$396,293,167 | 30.5 % |
| Professional Services | \$132,082,039 | \$62,586,848 | \$194,668,887 | 32.2 % |
| Goods & Services | \$175,168,121 | \$34,174,863 | \$209,342,983 | 16.3 % |
| Total | \$582,723,881 | \$217,581,158 | \$800,305,038 | 27.2 % |
| Exempt Contracts | \$76,688,865 | \$4,440,902 | \$81,129,767 | 5.5 % |
| Waiver Contracts | \$220,632,563 | \$2,414,247 | \$223,046,810 | 1.1 % |
| Non-Goal Oriented | \$9,517,860 | \$6,174,782 | \$15,692,641 | 39.3 % |
| Grand Total | \$889,563,168 | \$230,611,089 | \$1,120,174,256 | 20.6 % |

A. Non MWSBE Amount-Dollars awarded to non-certified firms on contract and non-contract projects. Non-certified prime contractors and non-certified subcontractors

are both utilized on projects, therefore this category includes prime and subcontractors.

B. MWSBE Amount - Dollars awarded to certified MWSBE firms on contract and non-contract projects. Certified MWSBEs can serve as both prime and subcontractors, therefore prime and subcontractors are both included in this category.

C. Total Amount Awarded - Total contract and non-contract dollars awarded to certified and non-certified firms.

D. MWSBE % - Percentage of the amount awarded to certified firms compared to the total amount awarded to certified and non-certified firms.

July 2016 - June 2017 **Contract Area** Total **MWSBE** % Construction - DBE \$17,261,349 4.4 % Construction - MBE \$57,757,518 14.6 % Construction - MWBE \$22,347,866 5.6 % Construction - SBE \$5.913.810 1.5 % Construction - WBE \$16,892,301 4.3 % Construction - Other \$646,602 0.2 % Construction Total \$396,293,167 \$120,819,447 30.5 % Professional Services - MBE \$12,168,979 6.3 % Professional Services - MWBE \$40,894,295 21.0 % Professional Services - WBE \$123.431 0.1 % Professional Services - Other \$9,400,144 4.8 % \$62,586,848 Professional Services Total \$194,668,887 32.2 % Goods & Services - MBE \$9,486,302 5.3 % Goods & Services - MWBE \$18,381,608 10.3 % Goods & Services - WBE \$930,834 0.5 % Goods & Services - Other \$1,319,633 0.7 % Total Goods & Services Contracts \$178,706,599 \$30,118,376 16.9 % Purchase Orders \$23,457,983 \$3,694,024 15.7 % PCARD \$7,178,402 \$362,462 5.0 % Goods & Services Total \$209,342,983 \$34,174,863 16.3 % **Total without Exempt Purchases** \$217,581,158 27.2 % \$800,305,038 5.5 % Exempt Contracts \$81,129,767 \$4,440,902 Waiver Contracts \$223,046,810 \$2,414,247 1.1 % Non-Goal Oriented \$15,692,641 \$6,174,782 39.3 % 20.6 % **Total with Exempt Purchases** \$1,120,174,256 \$230,611,089

Year to Date Participation Citywide

1. Beginning FY2014, contracts with DBEs were tracked separately - See Appendix C for more details

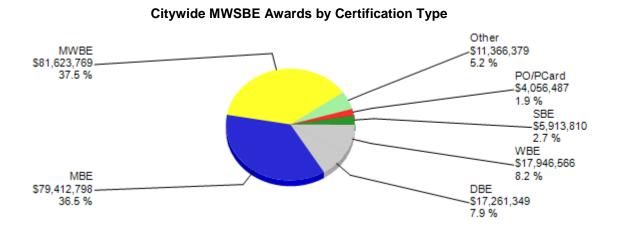
MWBE certification type was introduced to represent subcontractors whose use as an MBE or WBE was undetermined at the time the contract was awarded.
Purchase orders and Pcards have multiple certification types which do not require a designation at the time of purchase.

4. Beginning FY2015, contracts exempt from a goal were further categorized into Exempt Contracts and Contracts with waivers.

5. "Other" represents firms whose certification details were undetermined.







* PO/Pcards do not require that certification type be designated at the time of purchase

Citywide MWSBE Awards by Vendor Type

| | | Α | В | C=A/Grand Total |
|-------------|---------------|---------------|---------------|-----------------|
| Vendor Type | Non MWSBE | MWSBE | Total Award | Percent (%) |
| Prime | \$548,759,199 | \$40,287,095 | \$589,046,294 | 5.0 % |
| SubContract | \$7,384,784 | \$173,237,575 | \$180,622,360 | 21.6 % |
| PO/PCard | \$26,579,898 | \$4,056,487 | \$30,636,385 | 0.5 % |
| Grand Total | \$582,723,881 | \$217,581,158 | \$800,305,038 | 27.2 % |

* PO/Pcards do not require the vendor type designated.

Citywide MWSBE Awards by Ethnicity and Contract Type

| Contract Type | Asian | Black | Caucasian Women | Hispanic | Native American | Non-minority Male | Other | Total |
|-----------------------|--------------|--------------|--------------------|--------------|--------------------|----------------------|--------------|---------------|
| Construction | \$18,538,011 | \$21,212,387 | \$15,256,757 | \$58,353,850 | \$2,912,447 | \$3,899,393 | \$646,602 | \$120,819,447 |
| Professional Services | \$23,585,691 | \$9,920,667 | \$6,339,316 | \$11,623,015 | \$1,673,975 | \$1,716 | \$9,442,468 | \$62,586,848 |
| Goods & Services | \$972,667 | \$10,496,890 | \$9,873,693 | \$10,825,034 | \$399,913 | \$335,032 | \$1,271,633 | \$34,174,863 |
| Grand Total | \$43,096,369 | \$41,629,944 | \$31,469,766 | \$80,801,900 | \$4,986,335 | \$4,236,141 | \$11,360,703 | \$217,581,158 |

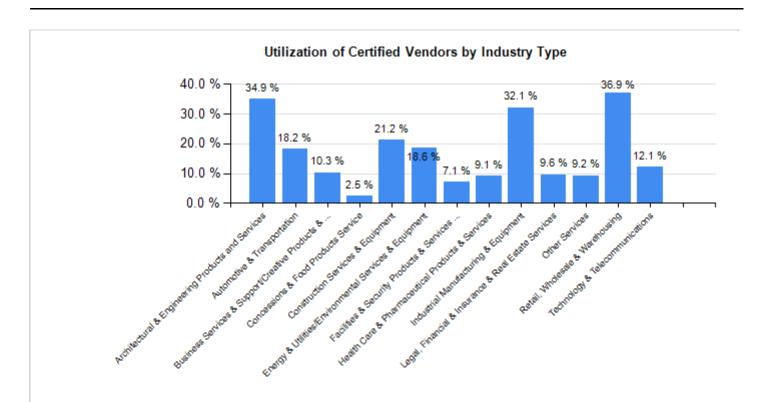
Citywide MWSBE Awards by Ethnicity

| | Asian | Black | Caucasian Women | Hispanic | Native American | Non-minority Male | Other | Total |
|-----------------|--------------|--------------|--------------------|--------------|--------------------|----------------------|--------------|---------------|
| Count of Amount | 576 | 741 | 592 | 807 | 39 | 258 | 20 | 3033 |
| Sum of Amount | \$43,096,369 | \$41,629,944 | \$31,469,766 | \$80,801,900 | \$4,986,335 | \$4,236,141 | \$11,360,703 | \$217,581,158 |
| Percentage | 19.8% | 19.1% | 14.5% | 37.1% | 2.3% | 1.9% | 5.2% | 100.0 % |



Citywide Summary FY2017 Jul 01, 2016 - Jun 30, 2017

| | Α | В | C = B/A | D | E=D/B |
|--|------------------------------------|--------------------------------------|---------------------------------|---------------|-----------------------|
| Industry Type | Number of Certified Firms | Number of Certified Firms Used | Percentage of Utilization | Amount | Average per Vendor |
| Architectural & Engineering Products and Services | 258 | 90 | 34.9 % | \$55,087,185 | \$612,080 |
| Automotive & Transportation | 148 | 27 | 18.2 % | \$2,917,524 | \$108,056 |
| Business Services & Support/Creative Products & Services | 497 | 51 | 10.3 % | \$6,456,507 | \$126,598 |
| Concessions & Food Products Service | 81 | 2 | 2.5 % | \$1,385,528 | \$692,764 |
| Construction Services & Equipment | 877 | 186 | 21.2 % | \$88,039,658 | \$473,331 |
| Energy & Utilities/Environmental Services & Equipment | 113 | 21 | 18.6 % | \$2,157,602 | \$102,743 |
| Facilities & Security Products & Services (Janitorial/Security/HVAC) | 310 | 22 | 7.1 % | \$8,837,120 | \$401,687 |
| Health Care & Pharmaceutical Products & Services | 77 | 7 | 9.1 % | \$1,241,245 | \$177,321 |
| Industrial Manufacturing & Equipment | 56 | 18 | 32.1 % | \$5,064,875 | \$281,382 |
| Legal, Financial & Insurance & Real Estate Services | 167 | 16 | 9.6 % | \$2,440,714 | \$152,545 |
| Other Services | 130 | 12 | 9.2 % | \$1,173,688 | \$97,807 |
| Retail, Wholesale & Warehousing | 149 | 55 | 36.9 % | \$13,964,683 | \$253,903 |
| Technology & Telecommunications | 182 | 22 | 12.1 % | \$4,517,485 | \$205,340 |
| Undetermined | | 21 | | \$24,297,347 | \$1,157,017 |
| Grand Total | 3045 | 550 | 18.1 % | \$217,581,158 | \$395,602 |



Citywide MWSBE Awards by Industry Type





Citywide Summary FY2017 Jul 01, 2016 - Jun 30, 2017

| | Non MWSBE | | Μ | WSBE | Total Award | | |
|--|-----------|---------------|-------|---------------|-------------|---------------|-----------------------|
| | | A | | В | | C=A+B | D=B/C |
| Department/Division ² | Count | Amount | Count | Amount | Count | Total | Current Percentage |
| Administration and Regulatory Affairs | 565 | \$11,971,310 | 14 | \$290,134 | 579 | \$12,261,444 | 2.4 % |
| City Controller's Office * | 86 | \$275,395 | 17 | \$1,973 | 103 | \$277,368 | 0.7 % |
| City Council * | 174 | \$58,805 | | | 174 | \$58,805 | |
| City of Houston * | 141 | \$139,958 | 6 | \$30,554 | 147 | \$170,512 | 17.9 % |
| City Secretary * | 1 | \$20 | | | 1 | \$20 | |
| Department of Neighborhoods | 182 | \$65,664 | 6 | \$52,506 | 188 | \$118,170 | 44.4 % |
| Finance Department | 134 | \$10,820,976 | 9 | \$2,645,837 | 143 | \$13,466,813 | 19.6 % |
| Fleet Management Department | 7,924 | \$15,445,767 | 452 | \$1,007,052 | 8,376 | \$16,452,819 | 6.1 % |
| General Services Department | 1,646 | \$5,833,468 | 207 | \$6,237,871 | 1,853 | \$12,071,338 | 51.7 % |
| Houston Health Department | 1,551 | \$5,925,480 | 40 | \$2,507,155 | 1,591 | \$8,432,635 | 29.7 % |
| Housing and Community Development Department | 129 | \$9,579,257 | 29 | \$615,683 | 158 | \$10,194,940 | 6.0 % |
| Houston Airport System | 2,091 | \$110,358,363 | 205 | \$48,591,650 | 2,296 | \$158,950,013 | 30.6 % |
| Houston Emergency Center * | 135 | \$50,060 | 2 | \$964 | 137 | \$51,024 | 1.9 % |
| Houston Fire Department | 907 | \$2,488,217 | 26 | \$328,941 | 933 | \$2,817,157 | 11.7 % |
| Houston Information Technology Services | 208 | \$11,240,148 | 11 | \$2,414,557 | 219 | \$13,654,705 | 17.7 % |
| Houston Parks and Recreation Department | 1,448 | \$13,641,810 | 44 | \$2,328,304 | 1,492 | \$15,970,115 | 14.6 % |
| Houston Police Department | 1,181 | \$3,799,813 | 68 | \$361,716 | 1,249 | \$4,161,529 | 8.7 % |
| Houston Public Library | 299 | \$873,417 | 28 | \$43,018 | 327 | \$916,435 | 4.7 % |
| Human Resources | 217 | \$2,705,085 | 15 | \$1,156,824 | 232 | \$3,861,909 | 30.0 % |
| Legal Department | 1,315 | \$935,475 | 5 | \$204,608 | 1,320 | \$1,140,083 | 17.9 % |
| Mayor's Office | 548 | \$1,648,054 | 11 | \$374,633 | 559 | \$2,022,687 | 18.5 % |
| Municipal Courts Department | 401 | \$109,467 | 3 | \$3,212 | 404 | \$112,679 | 2.9 % |
| Office of Business Opportunity | 47 | \$781,788 | 3 | \$226,758 | 50 | \$1,008,546 | 22.5 % |
| Planning and Development Department | 78 | \$36,880 | 1 | \$145 | 79 | \$37,025 | 0.4 % |
| Public Works and Engineering | 4,991 | \$350,169,306 | 1,773 | \$135,841,666 | 6,764 | \$486,010,972 | 28.0 % |
| Solid Waste Management Department | 309 | \$183,915 | 31 | \$73,736 | 340 | \$257,651 | 28.6 % |
| Strategic Procurement Division | 16 | \$23,585,981 | 27 | \$12,241,660 | 43 | \$35,827,640 | 34.2 % |
| Total | 26,724 | \$582,723,881 | 3,033 | \$217,581,158 | 29,757 | \$800,305,038 | 27.2% |

* Departments denoted with an asterisk only include expenditures for purchase orders and Pcards, which are not goal-oriented and do not require certified firms on each purchase. However, certified firms that were utilized on purchase orders and Pcards are counted toward the goods & services goal.

(1) Excludes exempt, waivers non goal-oriented contracts and PCards for the second half of FY2018.

(2) The amounts for strategic Purchasing and City of Houston reflect contracts and non-contracts processed for multiple departments and cannot be applied to the certified vendor awards for one department only.

(3) Finance Department figures include General Government transactions as well.



Table of Contents

MWSBE Awards by Department

City of Houston

Administration Departments

Administration and Regulatory Affairs City Controller's Office Finance Department Houston Information Technology Services Human Resources Legal Department Mayor's Office Office of Business Opportunity Strategic Procurement Division

Public Safety Departments

Houston Emergency Center Houston Fire Department Houston Police Department Municipal Courts Department

Development and Maintenance Departments

Fleet Management Department General Services Department Houston Airport System Planning and Development Department Public Works and Engineering Solid Waste Management Department

Human and Cultural Services

Department of Neighborhoods Houston Health Department Housing and Community Development Department Houston Parks and Recreation Department Houston Public Library



7/1/2016-6/30/2017

The Administration and Regulatory Affairs Department (ARA) provides efficient and logical solutions to administrative and regulatory challenges. The department oversees Parking, Operations/3-1-1, Payroll, Administrative Services, BARC (the City's Animal Shelter and Adoption Facility), Transportation and Insurance Management.

Year to date in FY2017, ARA awarded \$34,353,129, of which \$290,134 was awarded to certified firms, accounting for 0.8 % utilization over all awards. However from this amount, \$22,091,684 was either exempt from MWBE goals, granted a waiver, or non goal-oriented. From the remaining \$12,261,444, the department registered 2.4 % utilization by awarding a total of \$290,134 to certified firms.

FY2017 Dollars Awarded

| | А | В | C=A+B | D=B/C |
|-----------------------|---------------------|-----------------|-------------------------|------------|
| Contract Type | Non MWSBE Amount | MWSBE Amount | Total Amount Awarded | MWSBE % |
| Construction | \$0 | \$0 | \$0 | 0.0 % |
| Professional Services | \$11,444,998 | \$279,702 | \$11,724,700 | 2.4 % |
| Goods & Services | \$526,313 | \$10,431 | \$536,744 | 1.9 % |
| Total | \$11,971,310 | \$290,134 | \$12,261,444 | 2.4 % |
| Exempt Contracts | \$2,306,748 | \$0 | \$2,306,748 | 0.0 % |
| Waiver Contracts | \$19,775,337 | \$0 | \$19,775,337 | 0.0 % |
| Non-Goal Oriented | \$9,600 | \$0 | \$9,600 | 0.0 % |
| Grand Total | \$34,062,995 | \$290,134 | \$34,353,129 | 0.8 % |

FY2017 MWSBE Awards by Vendor Type

| | | Α | В | C=A/Grand Total |
|-------------|--------------|-----------|--------------|-----------------|
| Vendor Type | Non MWSBE | MWSBE | Total Award | Percent (%) |
| Prime | \$11,417,229 | | \$11,417,229 | 0.0 % |
| SubContract | \$27,769 | \$279,702 | \$307,471 | 2.3 % |
| PO/PCard | \$526,313 | \$10,431 | \$536,744 | 0.1 % |
| Total Award | \$11,971,310 | \$290,134 | \$12,261,444 | 2.4 % |

* PO/Pcards do not require the vendor type designated.



Awards by Certification Type

* PO/Pcards do not require that certification type be designated at the time of purchase

FY2017 MWSBE Awards by Ethnicity

| | Asian | Black | Caucasian Women | Hispanic | Total |
|-----------------|----------|----------|--------------------|-----------|-----------|
| Count of Amount | 1 | 2 | 2 | 9 | 14 |
| Sum of Amount | \$29,928 | \$41,774 | \$3,076 | \$215,356 | \$290,134 |
| Percentage | 10.3% | 14.4% | 1.1% | 74.2% | 100.0 % |



City Controller's Office

Details by Department

7/1/2016-6/30/2017

The City Controller serves as the City's Chief Financial Officer and is responsible for ensuring that the assets of the City are properly accounted for and expended in a manner consistent with applicable laws, policies, plans and procedures. To accomplish this goal, the City Controller performs various functions including but not limited to certifying the availability of City funds prior to Council approval of City commitments, processing and monitoring disbursements which total 2.4 billion dollars annually, investing the City's funds, conducting internal audits of City departments and federal grant programs, operating and maintaining the City's financial management system, conducting the sale of the City's public improvement and revenue bonds, and producing a comprehensive annual financial report.

Year to date in FY2017, CTR awarded \$277,368, of which \$1,973 was awarded to certified firms, accounting for 0.7 % utilization over all awards. However from this amount, \$0 was either exempt from MWBE goals, granted a waiver, or non goal-oriented. From the remaining \$277,368, the department registered 0.7 % utilization by awarding a total of \$1,973 to certified firms.

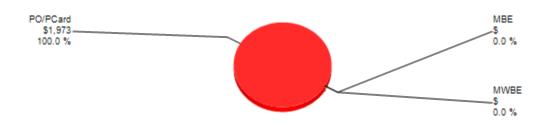
| FY2017 Dollars Awarded | | | | | | | | |
|------------------------|---------------------|-----------------|-------------------------|------------|--|--|--|--|
| | А | В | C=A+B | D=B/C | | | | |
| Contract Type | Non MWSBE Amount | MWSBE Amount | Total Amount Awarded | MWSBE % | | | | |
| Construction | \$0 | \$0 | \$0 | 0.0 % | | | | |
| Professional Services | \$0 | \$0 | \$0 | 0.0 % | | | | |
| Goods & Services | \$275,395 | \$1,973 | \$277,368 | 0.7 % | | | | |
| Total | \$275,395 | \$1,973 | \$277,368 | 0.7 % | | | | |
| Exempt Contracts | \$0 | \$0 | \$0 | 0.0 % | | | | |
| Waiver Contracts | \$0 | \$0 | \$0 | 0.0 % | | | | |
| Non-Goal Oriented | \$0 | \$0 | \$0 | 0.0 % | | | | |
| Grand Total | \$275,395 | \$1,973 | \$277,368 | 0.7 % | | | | |

FY2017 MWSBE Awards by Vendor Type

| | | Α | В | C=A/Grand Total |
|-------------|-----------|---------|-------------|-----------------|
| Vendor Type | Non MWSBE | MWSBE | Total Award | Percent (%) |
| Prime | \$56,000 | \$0 | \$56,000 | 0.0 % |
| SubContract | \$0 | \$0 | \$0 | 0.0 % |
| PO/PCard | \$219,395 | \$1,973 | \$221,368 | 0.7 % |
| Total Award | \$275,395 | \$1,973 | \$277,368 | 0.7 % |

* PO/Pcards do not require the vendor type designated.





* PO/Pcards do not require that certification type be designated at the time of purchase

FY2017 MWSBE Awards by Ethnicity

| | Black | Caucasian Women | Hispanic | Total |
|-----------------|-------|--------------------|----------|---------|
| Count of Amount | 4 | 8 | 5 | 17 |
| Sum of Amount | \$0 | \$900 | \$1,073 | \$1,973 |
| Percentage | 0.0% | 45.6% | 54.4% | 100.0 % |



7/1/2016-6/30/2017

The Finance Department's (FIN) mission is to safeguard the fiscal integrity of the City, and enable City stakeholders to do the same. The department's responsibilities are distributed among the Director's Office, Administrative Office of City Council, Financial Planning and Analysis, Financial Reporting and Operations, Performance Improvement, Strategic Purchasing, and Treasury and Capital Management. General Government (GG) transactions are included in the summary. GG transactions are citywide expenditures, primarily in the form of purchase orders and Pcards.

Year to date in FY2017, FIN awarded \$70,618,226, of which \$4,632,639 was awarded to certified firms, accounting for 6.6 % utilization over all awards. However from this amount, \$45,644,815 was either exempt from MWBE goals, granted a waiver, or non goal-oriented. From the remaining \$24,973,412, the department registered 18.6 % utilization by awarding a total of \$4,632,639 to certified firms.

FY2017 Dollars Awarded

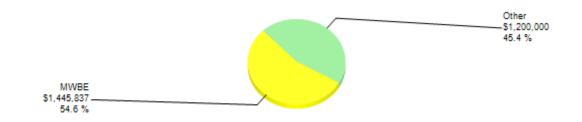
| | A | В | C=A+B | D=B/C |
|-----------------------------|---------------------|-----------------|-------------------------|------------|
| Contract Type | Non MWSBE Amount | MWSBE Amount | Total Amount Awarded | MWSBE % |
| Construction | \$0 | \$0 | \$0 | 0.0 % |
| Professional Services | \$10,884,074 | \$2,696,175 | \$13,580,249 | 19.9 % |
| Goods & Services Total | \$9,421,072 | \$1,936,465 | \$11,357,537 | 17.1 % |
| Goods & Services Total (GG) | \$35,626 | \$0 | \$35,626 | 0.0 % |
| Total | \$20,340,772 | \$4,632,639 | \$24,973,412 | 18.6 % |
| Exempt Contracts | \$45,074,815 | \$0 | \$45,074,815 | 0.0 % |
| Waiver Contracts | \$570,000 | \$0 | \$570,000 | 0.0 % |
| Non-Goal Oriented | \$0 | \$0 | \$0 | 0.0 % |
| Grand Total | \$65,985,587 | \$4,632,639 | \$70,618,226 | 6.6 % |

FY2017 MWSBE Awards by Vendor Type

| | | Α | В | C=A/Grand Total |
|-------------|--------------|-------------|--------------|-----------------|
| Vendor Type | Non MWSBE | MWSBE | Total Award | Percent (%) |
| Prime | \$10,724,672 | | \$10,724,672 | 0.0 % |
| SubContract | | \$2,645,837 | \$2,645,837 | 19.6 % |
| PO/PCard | \$96,304 | | \$96,304 | 0.0 % |
| Total Award | \$10,820,976 | \$2,645,837 | \$13,466,813 | 19.6 % |

* PO/Pcards do not require the vendor type designated.

Awards by Certification Type



* PO/Pcards do not require that certification type be designated at the time of purchase

FY2017 MWSBE Awards by Ethnicity

| | Black | Caucasian Women | Hispanic | Other | Total |
|-----------------|-------------|--------------------|----------|-------------|-------------|
| Count of Amount | 6 | 1 | 1 | 1 | 9 |
| Sum of Amount | \$1,262,927 | \$83,055 | \$99,855 | \$1,200,000 | \$2,645,837 |
| Percentage | 47.7% | 3.1% | 3.8% | 45.4% | 100.0 % |



7/1/2016-6/30/2017

The Houston Information Technology Services Department (HITS) primarily focuses on IT governance, the building of customer service centric relationships/partnerships, and operational efficiency. The department's projects includes the Radio Replacement Project, replacing the existing infrastructure with a state-of-the-art system to enhance reliability and efficiency. HITS also manages the City's SAP ERP organization and the Customer Service Center (CSC), which is a single point of contact for all City users to direct questions and report problems regarding IT services.

Year to date in FY2017, HITS awarded \$28,758,209, of which \$2,414,557 was awarded to certified firms, accounting for 8.4 % utilization over all awards. However from this amount, \$15,103,504 was either exempt from MWBE goals, granted a waiver, or non goal-oriented. From the remaining \$13,654,705, the department registered 17.7 % utilization by awarding a total of \$2,414,557 to certified firms.

FY2017 Dollars Awarded

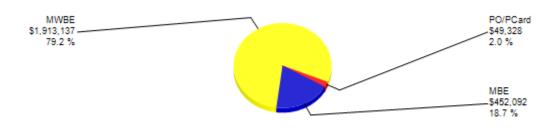
| | A | В | C=A+B | D=B/C |
|-----------------------|---------------------|-----------------|-------------------------|------------|
| Contract Type | Non MWSBE Amount | MWSBE Amount | Total Amount Awarded | MWSBE % |
| Construction | \$0 | \$0 | \$0 | 0.0 % |
| Professional Services | \$0 | \$0 | \$0 | 0.0 % |
| Goods & Services | \$11,240,148 | \$2,414,557 | \$13,654,705 | 17.7 % |
| Total | \$11,240,148 | \$2,414,557 | \$13,654,705 | 17.7 % |
| Exempt Contracts | \$0 | \$0 | \$0 | 0.0 % |
| Waiver Contracts | \$15,013,962 | \$0 | \$15,013,962 | 0.0 % |
| Non-Goal Oriented | \$89,542 | \$0 | \$89,542 | 0.0 % |
| Grand Total | \$26,343,651 | \$2,414,557 | \$28,758,209 | 8.4 % |

FY2017 MWSBE Awards by Vendor Type

| | | Α | В | C=A/Grand Total |
|-------------|--------------|-------------|--------------|-----------------|
| Vendor Type | Non MWSBE | MWSBE | Total Award | Percent (%) |
| Prime | \$11,004,855 | | \$11,004,855 | 0.0 % |
| SubContract | | \$2,365,229 | \$2,365,229 | 17.3 % |
| PO/PCard | \$235,293 | \$49,328 | \$284,621 | 0.4 % |
| Total Award | \$11,240,148 | \$2,414,557 | \$13,654,705 | 17.7 % |

* PO/Pcards do not require the vendor type designated.

Awards by Certification Type



* PO/Pcards do not require that certification type be designated at the time of purchase

FY2017 MWSBE Awards by Ethnicity

| | Asian | Black | Caucasian Women | Hispanic | Total |
|-----------------|----------|-------------|--------------------|----------|-------------|
| Count of Amount | 3 | 4 | 1 | 3 | 11 |
| Sum of Amount | \$59,704 | \$1,816,192 | \$452,092 | \$86,569 | \$2,414,557 |
| Percentage | 2.5% | 75.2% | 18.7% | 3.6% | 100.0 % |



Human Resources

Details by Department

7/1/2016-6/30/2017

The Human Resources Department (HR) is committed to the recruitment, retention and development of a highly diverse workforce, serving more than 21,000 city employees across 25 city departments. HR manages services for Safety and Risk Management, Workers' Compensation, Benefits Administration, Talent Management, Strategic Planning and Citywide Corporate Training.

Year to date in FY2017, HR awarded \$5,337,629, of which \$1,156,824 was awarded to certified firms, accounting for 21.7 % utilization over all awards. However from this amount, \$1,475,720 was either exempt from MWBE goals, granted a waiver, or non goal-oriented. From the remaining \$3,861,909, the department registered 30.0 % utilization by awarding a total of \$1,156,824 to certified firms.

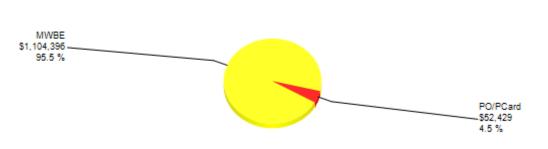
FY2017 Dollars Awarded

| | A | В | C=A+B | D=B/C |
|-----------------------|---------------------|-----------------|-------------------------|------------|
| Contract Type | Non MWSBE Amount | MWSBE Amount | Total Amount Awarded | MWSBE % |
| Construction | \$0 | \$0 | \$0 | 0.0 % |
| Professional Services | \$0 | \$0 | \$0 | 0.0 % |
| Goods & Services | \$2,705,085 | \$1,156,824 | \$3,861,909 | 30.0 % |
| Total | \$2,705,085 | \$1,156,824 | \$3,861,909 | 30.0 % |
| Exempt Contracts | \$0 | \$0 | \$0 | 0.0 % |
| Waiver Contracts | \$1,475,720 | \$0 | \$1,475,720 | 0.0 % |
| Non-Goal Oriented | \$0 | \$0 | \$0 | 0.0 % |
| Grand Total | \$4,180,805 | \$1,156,824 | \$5,337,629 | 21.7 % |

FY2017 MWSBE Awards by Vendor Type

| | | Α | В | C=A/Grand Total |
|-------------|-------------|-------------|-------------|-----------------|
| Vendor Type | Non MWSBE | MWSBE | Total Award | Percent (%) |
| Prime | \$2,344,655 | | \$2,344,655 | 0.0 % |
| SubContract | | \$1,104,396 | \$1,104,396 | 28.6 % |
| PO/PCard | \$360,430 | \$52,429 | \$412,859 | 1.4 % |
| Total Award | \$2,705,085 | \$1,156,824 | \$3,861,909 | 30.0 % |

* PO/Pcards do not require the vendor type designated.



Awards by Certification Type

* PO/Pcards do not require that certification type be designated at the time of purchase

FY2017 MWSBE Awards by Ethnicity

| | Asian | Black | Caucasian Women | Non-minority Male | Total |
|-----------------|-------|-----------|--------------------|----------------------|-------------|
| Count of Amount | 2 | 2 | 10 | 1 | 15 |
| Sum of Amount | \$794 | \$105,097 | \$1,049,321 | \$1,613 | \$1,156,824 |
| Percentage | 0.1% | 9.1% | 90.7% | 0.1% | 100.0 % |



Legal Department

Details by Department

7/1/2016-6/30/2017

The Legal Department (LGL) strives to provide the highest quality municipal legal services to the City, its elected and appointed officials, and its employees in the most efficient manner feasible.

Year to date in FY2017, LGL awarded \$6,554,083, of which \$204,608 was awarded to certified firms, accounting for 3.1 % utilization over all awards. However from this amount, \$5,414,000 was either exempt from MWBE goals, granted a waiver, or non goal-oriented. From the remaining \$1,140,083, the department registered 17.9 % utilization by awarding a total of \$204,608 to certified firms.

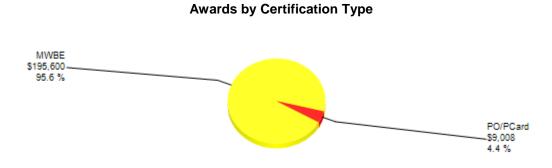
FY2017 Dollars Awarded

| | А | В | C=A+B | D=B/C |
|-----------------------|---------------------|-----------------|-------------------------|------------|
| Contract Type | Non MWSBE Amount | MWSBE Amount | Total Amount Awarded | MWSBE % |
| Construction | \$0 | \$0 | \$0 | 0.0 % |
| Professional Services | \$619,400 | \$195,600 | \$815,000 | 24.0 % |
| Goods & Services | \$316,075 | \$9,008 | \$325,083 | 2.8 % |
| Total | \$935,475 | \$204,608 | \$1,140,083 | 17.9 % |
| Exempt Contracts | \$1,900,000 | \$0 | \$1,900,000 | 0.0 % |
| Waiver Contracts | \$3,434,000 | \$0 | \$3,434,000 | 0.0 % |
| Non-Goal Oriented | \$80,000 | \$0 | \$80,000 | 0.0 % |
| Grand Total | \$6,349,475 | \$204,608 | \$6,554,083 | 3.1 % |

FY2017 MWSBE Awards by Vendor Type

| | | Α | В | C=A/Grand Total |
|-------------|-----------|-----------|-------------|-----------------|
| Vendor Type | Non MWSBE | MWSBE | Total Award | Percent (%) |
| Prime | \$619,400 | | \$619,400 | 0.0 % |
| SubContract | | \$195,600 | \$195,600 | 17.2 % |
| PO/PCard | \$316,075 | \$9,008 | \$325,083 | 0.8 % |
| Total Award | \$935,475 | \$204,608 | \$1,140,083 | 17.9 % |

* PO/Pcards do not require the vendor type designated.



* PO/Pcards do not require that certification type be designated at the time of purchase

FY2017 MWSBE Awards by Ethnicity

| | Black | Caucasian Women | Hispanic | Total |
|-----------------|---------|--------------------|----------|-----------|
| Count of Amount | 2 | 1 | 2 | 5 |
| Sum of Amount | \$7,822 | \$195,600 | \$1,186 | \$204,608 |
| Percentage | 3.8% | 95.6% | 0.6% | 100.0 % |



Mayor's Office

Details by Department

7/1/2016-6/30/2017

The Mayor's Office (MYR) is responsible for the general management of the City and for seeing that laws and ordinances are enforced. Divisions of the Mayor's Office include, but are not limited to, CitizensNet, Crime Victims Assistance, Cultural Affairs, Economic Development, Green Houston, HTV (Municipal Channel), Intergovernmental Relations, International Trade and Development, Public Safety and Homeland Security, and Special Events.

Year to date in FY2017, MYR awarded \$5,459,687, of which \$1,426,388 was awarded to certified firms, accounting for 26.1 % utilization over all awards. However from this amount, \$3,437,000 was either exempt from MWBE goals, granted a waiver, or non goal-oriented. From the remaining \$2,022,687, the department registered 18.5 % utilization by awarding a total of \$374,633 to certified firms.

FY2017 Dollars Awarded

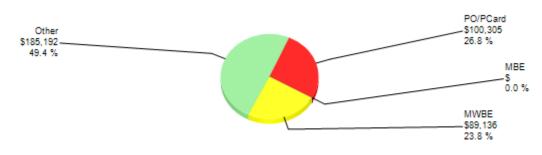
| | А | В | C=A+B | D=B/C |
|-----------------------|---------------------|-----------------|-------------------------|------------|
| Contract Type | Non MWSBE Amount | MWSBE Amount | Total Amount Awarded | MWSBE % |
| Construction | \$0 | \$0 | \$0 | 0.0 % |
| Professional Services | \$933,358 | \$223,692 | \$1,157,050 | 19.3 % |
| Goods & Services | \$714,696 | \$150,941 | \$865,637 | 17.4 % |
| Total | \$1,648,054 | \$374,633 | \$2,022,687 | 18.5 % |
| Exempt Contracts | \$600,750 | \$74,250 | \$675,000 | 11.0 % |
| Waiver Contracts | \$1,729,495 | \$977,505 | \$2,707,000 | 36.1 % |
| Non-Goal Oriented | \$55,000 | \$0 | \$55,000 | 0.0 % |
| Grand Total | \$4,033,299 | \$1,426,388 | \$5,459,687 | 26.1 % |

FY2017 MWSBE Awards by Vendor Type

| | | Α | В | C=A/Grand Total |
|-------------|-------------|-----------|-------------|-----------------|
| Vendor Type | Non MWSBE | MWSBE | Total Award | Percent (%) |
| Prime | \$1,093,707 | | \$1,093,707 | 0.0 % |
| SubContract | | \$274,328 | \$274,328 | 13.6 % |
| PO/PCard | \$554,347 | \$100,305 | \$654,652 | 5.0 % |
| Total Award | \$1,648,054 | \$374,633 | \$2,022,687 | 18.5 % |

* PO/Pcards do not require the vendor type designated.





* PO/Pcards do not require that certification type be designated at the time of purchase

FY2017 MWSBE Awards by Ethnicity

| | Black | Caucasian Women | Hispanic | Non-minority Male | Other | Total |
|-----------------|----------|--------------------|----------|----------------------|-----------|-----------|
| Count of Amount | 2 | 3 | 2 | 2 | 2 | 11 |
| Sum of Amount | \$12,500 | \$87,223 | \$89,136 | \$582 | \$185,192 | \$374,633 |
| Percentage | 3.3% | 23.3% | 23.8% | 0.2% | 49.4% | 100.0 % |



7/1/2016-6/30/2017

The Strategic Procurement Division (SPD) falls under the operational direction of the Finance Department. The division manages and facilitates procurement services, overseeing all aspects of the procurement process, and is a guide for potential and current suppliers doing business with the City. Amongst other responsibilities, the division also works with City departments to renew their contracts/develop new contracts, as well as work with them to prepare Requests for Proposals (RFPs).

Year to date in FY2017, SPD awarded \$59,637,522, of which \$12,550,975 was awarded to certified firms, accounting for 21.0 % utilization over all awards. However from this amount, \$23,809,881 was either exempt from MWBE goals, granted a waiver, or non goal-oriented. From the remaining \$35,827,640, the department registered 34.2 % utilization by awarding a total of \$12,241,660 to certified firms.

FY2017 Dollars Awarded

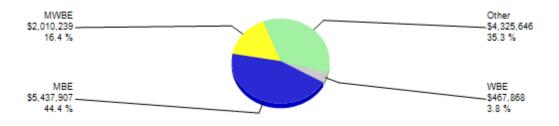
| | A | В | C=A+B | D=B/C |
|-----------------------|---------------------|-----------------|-------------------------|------------|
| Contract Type | Non MWSBE Amount | MWSBE Amount | Total Amount Awarded | MWSBE % |
| Construction | \$0 | \$0 | \$0 | 0.0 % |
| Professional Services | \$11,244,473 | \$3,550,886 | \$14,795,360 | 24.0 % |
| Goods & Services | \$12,341,507 | \$8,690,774 | \$21,032,281 | 41.3 % |
| Total | \$23,585,981 | \$12,241,660 | \$35,827,640 | 34.2 % |
| Exempt Contracts | \$0 | \$0 | \$0 | 0.0 % |
| Waiver Contracts | \$23,446,518 | \$309,315 | \$23,755,833 | 1.3 % |
| Non-Goal Oriented | \$54,048 | \$0 | \$54,048 | 0.0 % |
| Grand Total | \$47,086,546 | \$12,550,975 | \$59,637,522 | 21.0 % |

FY2017 MWSBE Awards by Vendor Type

| | | Α | В | C=A/Grand Total |
|-------------|--------------|--------------|--------------|-----------------|
| Vendor Type | Non MWSBE | MWSBE | Total Award | Percent (%) |
| Prime | \$23,585,981 | \$5,822,174 | \$29,408,155 | 16.3 % |
| SubContract | | \$6,419,486 | \$6,419,486 | 17.9 % |
| Total Award | \$23,585,981 | \$12,241,660 | \$35,827,640 | 34.2 % |

* PO/Pcards do not require the vendor type designated.

Awards by Certification Type



* PO/Pcards do not require that certification type be designated at the time of purchase

FY2017 MWSBE Awards by Ethnicity

| | Asian | Black | Caucasian Women | Hispanic | Native American | Other | Total |
|-----------------|-----------|-------------|--------------------|-------------|-----------------|-------------|--------------|
| Count of Amount | 2 | 9 | 7 | 5 | 2 | 2 | 27 |
| Sum of Amount | \$302,276 | \$1,197,477 | \$787,337 | \$5,535,342 | \$93,582 | \$4,325,646 | \$12,241,660 |
| Percentage | 2.5% | 9.8% | 6.4% | 45.2% | 0.8% | 35.3% | 100.0 % |



7/1/2016-6/30/2017

The mission of the Fleet Management Department (FMD) is to maximize the use and value of the City's vehicle assets. The department partners with other City departments to provide quality services and reliable, safe, and environmentally-efficient vehicles in a cost-effective and transparent manner.

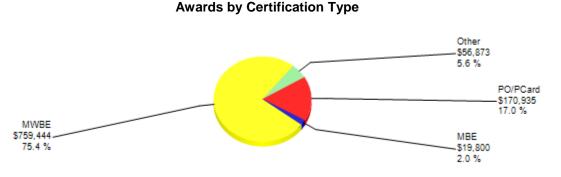
Year to date in FY2017, FMD awarded \$42,981,492, of which \$1,007,052 was awarded to certified firms, accounting for 2.3 % utilization over all awards. However from this amount, \$26,528,673 was either exempt from MWBE goals, granted a waiver, or non goal-oriented. From the remaining \$16,452,819, the department registered 6.1 % utilization by awarding a total of \$1,007,052 to certified firms.

| FY2017 Dollars Awarded | | | | | | | |
|------------------------|---------------------|-----------------|-------------------------|------------|--|--|--|
| | А | В | C=A+B | D=B/C | | | |
| Contract Type | Non MWSBE Amount | MWSBE Amount | Total Amount Awarded | MWSBE % | | | |
| Construction | \$0 | \$0 | \$0 | 0.0 % | | | |
| Professional Services | \$0 | \$0 | \$0 | 0.0 % | | | |
| Goods & Services | \$15,445,767 | \$1,007,052 | \$16,452,819 | 6.1 % | | | |
| Total | \$15,445,767 | \$1,007,052 | \$16,452,819 | 6.1 % | | | |
| Exempt Contracts | \$0 | \$0 | \$0 | 0.0 % | | | |
| Waiver Contracts | \$26,528,673 | \$0 | \$26,528,673 | 0.0 % | | | |
| Non-Goal Oriented | \$0 | \$0 | \$0 | 0.0 % | | | |
| Grand Total | \$41,974,441 | \$1,007,052 | \$42,981,492 | 2.3 % | | | |

FY2017 MWSBE Awards by Vendor Type

| | | Α | В | C=A/Grand Total |
|-------------|--------------|-------------|--------------|-----------------|
| Vendor Type | Non MWSBE | MWSBE | Total Award | Percent (%) |
| Prime | \$12,321,406 | | \$12,321,406 | 0.0 % |
| SubContract | \$56,873 | \$836,117 | \$892,990 | 5.1 % |
| PO/PCard | \$3,067,488 | \$170,935 | \$3,238,423 | 1.0 % |
| Total Award | \$15,445,767 | \$1,007,052 | \$16,452,819 | 6.1 % |

* PO/Pcards do not require the vendor type designated.



* PO/Pcards do not require that certification type be designated at the time of purchase

FY2017 MWSBE Awards by Ethnicity

| | Asian | Black | Caucasian Women | Hispanic | Native American | Non-minority Male | Other | Total |
|-----------------|-----------|----------|--------------------|-----------|--------------------|----------------------|----------|-------------|
| Count of Amount | 79 | 22 | 91 | 237 | 3 | 19 | 1 | 452 |
| Sum of Amount | \$162,744 | \$84,901 | \$68,269 | \$626,670 | \$1,546 | \$6,050 | \$56,873 | \$1,007,052 |
| Percentage | 16.2% | 8.4% | 6.8% | 62.2% | 0.2% | 0.6% | 5.6% | 100.0 % |



General Services Department

Details by Department

7/1/2016-6/30/2017

The General Services Department (GSD) was established in the year 2000 to construct and maintain the City's building portfolio, and providing a comprehensive suite of services to over 300 facilities; representing 7.7 million square feet of occupied space. GSD assists in identifying the appropriate real estate solutions and provides design and construction services for the development of a facility. Divisions include: Asset Management & Strategic Planning, Design & Construction, Financial & Energy Administrative Services, Property Management, and Security Management.

Year to date in FY2017, GSD awarded \$16,231,332, of which \$6,622,714 was awarded to certified firms, accounting for 40.8 % utilization over all awards. However from this amount, \$4,159,993 was either exempt from MWBE goals, granted a waiver, or non goal-oriented. From the remaining \$12,071,338, the department registered 51.7 % utilization by awarding a total of \$6,237,871 to certified firms.

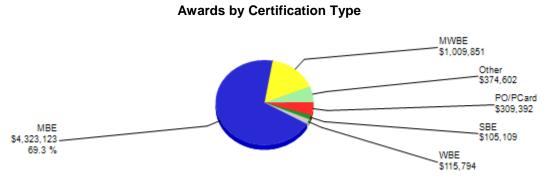
FY2017 Dollars Awarded

| | А | В | C=A+B | D=B/C |
|-----------------------|---------------------|-----------------|-------------------------|------------|
| Contract Type | Non MWSBE Amount | MWSBE Amount | Total Amount Awarded | MWSBE % |
| Construction | \$4,377,914 | \$4,675,387 | \$9,053,301 | 51.6 % |
| Professional Services | \$273,290 | \$1,222,650 | \$1,495,940 | 81.7 % |
| Goods & Services | \$1,182,264 | \$339,833 | \$1,522,097 | 22.3 % |
| Total | \$5,833,468 | \$6,237,871 | \$12,071,338 | 51.7 % |
| Exempt Contracts | \$948,000 | \$187,725 | \$1,135,725 | 16.5 % |
| Waiver Contracts | \$765,990 | \$25,000 | \$790,990 | 3.2 % |
| Non-Goal Oriented | \$2,061,160 | \$172,118 | \$2,233,278 | 7.7 % |
| Grand Total | \$9,608,618 | \$6,622,714 | \$16,231,332 | 40.8 % |

FY2017 MWSBE Awards by Vendor Type

| | | Α | В | C=A/Grand Total |
|-------------|-------------|-------------|--------------|-----------------|
| Vendor Type | Non MWSBE | MWSBE | Total Award | Percent (%) |
| Prime | \$4,172,947 | \$3,782,301 | \$7,955,248 | 31.3 % |
| SubContract | \$627,815 | \$2,146,178 | \$2,773,993 | 17.8 % |
| PO/PCard | \$1,032,706 | \$309,392 | \$1,342,097 | 2.6 % |
| Total Award | \$5,833,468 | \$6,237,871 | \$12,071,338 | 51.7 % |

* PO/Pcards do not require the vendor type designated.



* PO/Pcards do not require that certification type be designated at the time of purchase

FY2017 MWSBE Awards by Ethnicity

| | Asian | Black | Caucasian Women | Hispanic | Native American | Non-minority Male | Other | Total |
|-----------------|-----------|-------------|--------------------|-------------|--------------------|----------------------|-----------|-------------|
| Count of Amount | 38 | 35 | 46 | 69 | 1 | 14 | 4 | 207 |
| Sum of Amount | \$227,793 | \$2,013,795 | \$630,210 | \$1,803,318 | \$1,094,843 | \$93,310 | \$374,602 | \$6,237,871 |
| Percentage | 3.7% | 32.3% | 10.1% | 28.9% | 17.6% | 1.5% | 6.0% | 100.0 % |



Houston Airport System

Details by Department

7/1/2016-6/30/2017

The Houston Airport System (HAS) ranks as one of the largest multi-airport systems in the world. The system consists of: George Bush Intercontinental Airport (IAH)-ranked as the 7th largest U.S. airport, William P. Hobby Airport (HOU), and Ellington Airport (EFD). The 3 airport system serves more than 50 million passengers annually.

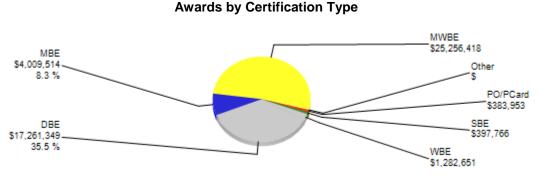
Year to date in FY2017, HAS awarded \$170,306,093, of which \$52,758,096 was awarded to certified firms, accounting for 31.0 % utilization over all awards. However from this amount, \$11,356,080 was either exempt from MWBE goals, granted a waiver, or non goal-oriented. From the remaining \$158,950,013, the department registered 30.6 % utilization by awarding a total of \$48,591,650 to certified firms.

| FY2017 Dollars Awarded | | | | | | | | |
|------------------------|---------------------|-----------------|-------------------------|------------|--|--|--|--|
| | A | В | C=A+B | D=B/C | | | | |
| Contract Type | Non MWSBE Amount | MWSBE Amount | Total Amount Awarded | MWSBE % | | | | |
| Construction | \$52,638,686 | \$22,554,729 | \$75,193,415 | 30.0 % | | | | |
| Professional Services | \$36,399,640 | \$22,712,299 | \$59,111,939 | 38.4 % | | | | |
| Goods & Services | \$21,320,037 | \$3,324,622 | \$24,644,659 | 13.5 % | | | | |
| Total | \$110,358,363 | \$48,591,650 | \$158,950,013 | 30.6 % | | | | |
| Exempt Contracts | \$642,588 | \$2,206,577 | \$2,849,165 | 77.4 % | | | | |
| Waiver Contracts | \$5,771,033 | \$256,643 | \$6,027,675 | 4.3 % | | | | |
| Non-Goal Oriented | \$776,013 | \$1,703,227 | \$2,479,240 | 68.7 % | | | | |
| Grand Total | \$117,547,997 | \$52,758,096 | \$170,306,093 | 31.0 % | | | | |
| | | | | | | | | |

FY2017 MWSBE Awards by Vendor Type

| | | Α | В | C=A/Grand Total |
|-------------|---------------|--------------|---------------|-----------------|
| Vendor Type | Non MWSBE | MWSBE | Total Award | Percent (%) |
| Prime | \$107,033,756 | \$0 | \$107,033,756 | 0.0 % |
| SubContract | | \$48,207,697 | \$48,207,697 | 30.3 % |
| PO/PCard | \$3,324,608 | \$383,953 | \$3,708,561 | 0.2 % |
| Total Award | \$110,358,363 | \$48,591,650 | \$158,950,013 | 30.6 % |

* PO/Pcards do not require the vendor type designated.



* PO/Pcards do not require that certification type be designated at the time of purchase

FY2017 MWSBE Awards by Ethnicity

| | Asian | Black | Caucasian Women | Hispanic | Native American | Non-minority Male | Total |
|-----------------|--------------|-------------|--------------------|--------------|-----------------|----------------------|--------------|
| Count of Amount | 8 | 58 | 46 | 43 | 2 | 48 | 205 |
| Sum of Amount | \$10,527,378 | \$7,113,874 | \$6,848,039 | \$22,017,598 | \$1,675,842 | \$408,919 | \$48,591,650 |
| Percentage | 21.7% | 14.6% | 14.1% | 45.3% | 3.4% | 0.8% | 100.0 % |



7/1/2016-6/30/2017

The Public Works and Engineering (PWE) department is tasked with providing the range of services integral to maintaining the City's infrastructure. Administration, planning, maintenance, construction management and technical engineering all fall under the umbrella of the department's responsibilities, including distribution of billions of gallons of water, and maintenance of over 16,000 miles of streets.

Year to date in FY2017, PWE awarded \$535,277,089, of which \$142,895,636 was awarded to certified firms, accounting for 26.7 % utilization over all awards. However from this amount, \$49,266,118 was either exempt from MWBE goals, granted a waiver, or non goal-oriented. From the remaining \$486,010,972, the department registered 28.0 % utilization by awarding a total of \$135,841,666 to certified firms.

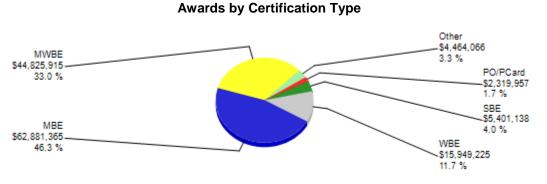
| FY2017 | Dollars | Awarded |
|--------|---------|---------|
|--------|---------|---------|

| | А | В | C=A+B | D=B/C |
|-----------------------|---------------------|-----------------|-------------------------|------------|
| Contract Type | Non MWSBE Amount | MWSBE Amount | Total Amount Awarded | MWSBE % |
| Construction | \$216,055,649 | \$93,200,394 | \$309,256,043 | 30.1 % |
| Professional Services | \$53,089,557 | \$31,454,451 | \$84,544,007 | 37.2 % |
| Goods & Services | \$81,024,101 | \$11,186,821 | \$92,210,922 | 12.1 % |
| Total | \$350,169,306 | \$135,841,666 | \$486,010,972 | 28.0 % |
| Exempt Contracts | \$4,124,400 | \$1,908,750 | \$6,033,150 | 31.6 % |
| Waiver Contracts | \$32,082,819 | \$845,784 | \$32,928,603 | 2.6 % |
| Non-Goal Oriented | \$6,004,928 | \$4,299,436 | \$10,304,365 | 41.7 % |
| Grand Total | \$392,381,454 | \$142,895,636 | \$535,277,089 | 26.7 % |

FY2017 MWSBE Awards by Vendor Type

| | | Α | В | C=A/Grand Total |
|-------------|---------------|---------------|---------------|-----------------|
| Vendor Type | Non MWSBE | MWSBE | Total Award | Percent (%) |
| Prime | \$335,263,198 | \$28,634,620 | \$363,897,818 | 5.9 % |
| SubContract | \$6,408,475 | \$104,887,089 | \$111,295,564 | 21.6 % |
| PO/PCard | \$8,497,633 | \$2,319,957 | \$10,817,591 | 0.5 % |
| Total Award | \$350,169,306 | \$135,841,666 | \$486,010,972 | 28.0 % |

* PO/Pcards do not require the vendor type designated.



* PO/Pcards do not require that certification type be designated at the time of purchase

FY2017 MWSBE Awards by Ethnicity

| | Asian | Black | Caucasian Women | Hispanic | Native American | Non-minority Male | Other | Total |
|-----------------|--------------|--------------|--------------------|--------------|--------------------|----------------------|-------------|---------------|
| Count of Amount | 385 | 514 | 294 | 376 | 31 | 168 | 5 | 1773 |
| Sum of Amount | \$31,691,209 | \$24,018,603 | \$20,464,785 | \$49,342,670 | \$2,120,521 | \$3,697,488 | \$4,506,390 | \$135,841,666 |
| Percentage | 23.3% | 17.7% | 15.1% | 36.3% | 1.6% | 2.7% | 3.3% | 100.0 % |



7/1/2016-6/30/2017

The Solid Waste Management Department (SWMD) provides solid waste services to Houstonians through the collection, disposal, and recycling of discarded material in an efficient and environmentally cost effective manner. The department is responsible for solid waste services to over 423,000 households (of which 376,820 homes are directly serviced by the department).

Year to date in FY2017, SWD awarded \$9,558,574, of which \$73,736 was awarded to certified firms, accounting for 0.8 % utilization over all awards. However from this amount, \$9,300,923 was either exempt from MWBE goals, granted a waiver, or non goal-oriented. From the remaining \$257,651, the department registered 28.6 % utilization by awarding a total of \$73,736 to certified firms.

FY2017 Dollars Awarded


| | А | В | C=A+B | D=B/C |
|-----------------------|---------------------|-----------------|-------------------------|------------|
| Contract Type | Non MWSBE Amount | MWSBE Amount | Total Amount Awarded | MWSBE % |
| Construction | \$0 | \$0 | \$0 | 0.0 % |
| Professional Services | \$0 | \$0 | \$0 | 0.0 % |
| Goods & Services | \$183,915 | \$73,736 | \$257,651 | 28.6 % |
| Total | \$183,915 | \$73,736 | \$257,651 | 28.6 % |
| Exempt Contracts | \$0 | \$0 | \$0 | 0.0 % |
| Waiver Contracts | \$9,262,173 | \$0 | \$9,262,173 | 0.0 % |
| Non-Goal Oriented | \$38,750 | \$0 | \$38,750 | 0.0 % |
| Grand Total | \$9,484,838 | \$73,736 | \$9,558,574 | 0.8 % |

FY2017 MWSBE Awards by Vendor Type

| | | Α | В | C=A/Grand Total |
|-------------|-----------|----------|-------------|-----------------|
| Vendor Type | Non MWSBE | MWSBE | Total Award | Percent (%) |
| PO/PCard | \$183,915 | \$73,736 | \$257,651 | 28.6 % |
| Total Award | \$183,915 | \$73,736 | \$257,651 | 28.6 % |

* PO/Pcards do not require the vendor type designated.

Awards by Certification Type



* PO/Pcards do not require that certification type be designated at the time of purchase

FY2017 MWSBE Awards by Ethnicity

| | Asian | Black | Caucasian Women | Hispanic | Non-minority Male | Total |
|-----------------|----------|----------|--------------------|----------|----------------------|----------|
| Count of Amount | 12 | 11 | 5 | 2 | 1 | 31 |
| Sum of Amount | \$36,744 | \$11,632 | \$24,980 | \$82 | \$299 | \$73,736 |
| Percentage | 49.8% | 15.8% | 33.9% | 0.1% | 0.4% | 100.0 % |

7/1/2016-6/30/2017

Established in 2011, the Department of Neighborhoods (DON) serves as a centralized source of services and resources for residents. Through its seven divisions, the department provides citizen assistance, gang prevention outreach, inspections and the reduction of blight and substandard residential property, signs code enforcement and programs focusing on education, the concerns of people with disabilities, international communities and volunteerism. The department works in collaboration with other City departments and community partners to improve neighborhoods and help make Houston a better place to live.

Year to date in FY2017, DON awarded \$118,170, of which \$52,506 was awarded to certified firms, accounting for 44.4 % utilization over all awards. However from this amount, \$0 was either exempt from MWBE goals, granted a waiver, or non goal-oriented. From the remaining \$118,170, the department registered 44.4 % utilization by awarding a total of \$52,506 to certified firms.

FY2017 Dollars Awarded

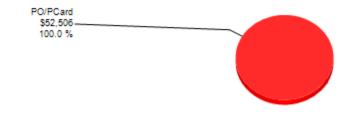
| | А | В | C=A+B | D=B/C |
|-----------------------|---------------------|-----------------|-------------------------|------------|
| Contract Type | Non MWSBE Amount | MWSBE Amount | Total Amount Awarded | MWSBE % |
| Construction | \$0 | \$0 | \$0 | 0.0 % |
| Professional Services | \$0 | \$0 | \$0 | 0.0 % |
| Goods & Services | \$65,664 | \$52,506 | \$118,170 | 44.4 % |
| Total | \$65,664 | \$52,506 | \$118,170 | 44.4 % |
| Exempt Contracts | \$0 | \$0 | \$0 | 0.0 % |
| Waiver Contracts | \$0 | \$0 | \$0 | 0.0 % |
| Non-Goal Oriented | \$0 | \$0 | \$0 | 0.0 % |
| Grand Total | \$65,664 | \$52,506 | \$118,170 | 44.4 % |

FY2017 MWSBE Awards by Vendor Type

| | | Α | В | C=A/Grand Total |
|-------------|-----------|----------|-------------|-----------------|
| Vendor Type | Non MWSBE | MWSBE | Total Award | Percent (%) |
| PO/PCard | \$65,664 | \$52,506 | \$118,170 | 44.4 % |
| Total Award | \$65,664 | \$52,506 | \$118,170 | 44.4 % |

* PO/Pcards do not require the vendor type designated.

Awards by Certification Type



* PO/Pcards do not require that certification type be designated at the time of purchase

FY2017 MWSBE Awards by Ethnicity

| | Black | Caucasian Women | Hispanic | Total |
|-----------------|----------|--------------------|----------|----------|
| Count of Amount | 2 | 1 | 3 | 6 |
| Sum of Amount | \$41,500 | \$2,981 | \$8,025 | \$52,506 |
| Percentage | 79.0% | 5.7% | 15.3% | 100.0 % |



7/1/2016-6/30/2017

The Houston Health Department (HHD) provides traditional public health services and seeks to use innovative methods to meet the community's present and future needs. The department conducts numerous projects, one of which is the AIM project, whereby HHD employees go door-to-door in selected neighborhoods performing assessments, linking residents to services and providing immediate follow-up. The department also partners with nonprofit health centers and hospital district primary care clinics to enhance access to services for residents and improve the City's health profile.

Year to date in FY2017, HHD awarded \$59,495,197, of which \$2,507,155 was awarded to certified firms, accounting for 4.2 % utilization over all awards. However from this amount, \$51,062,562 was either exempt from MWBE goals, granted a waiver, or non goal-oriented. From the remaining \$8,432,635, the department registered 29.7 % utilization by awarding a total of \$2,507,155 to certified firms.

FY2017 Dollars Awarded

| | А | A B | | D=B/C | |
|-----------------------|---------------------|-----------------|-------------------------|------------|--|
| Contract Type | Non MWSBE Amount | MWSBE Amount | Total Amount Awarded | MWSBE % | |
| Construction | \$0 | \$0 | \$0 | 0.0 % | |
| Professional Services | \$0 | \$0 | \$0 | 0.0 % | |
| Goods & Services | \$5,925,480 | \$2,507,155 | \$8,432,635 | 29.7 % | |
| Total | \$5,925,480 | \$2,507,155 | \$8,432,635 | 29.7 % | |
| Exempt Contracts | \$7,059,946 | \$0 | \$7,059,946 | 0.0 % | |
| Waiver Contracts | \$43,812,616 | \$0 | \$43,812,616 | 6 0.0 % | |
| Non-Goal Oriented | \$190,000 | \$0 | \$190,000 | 0.0 % | |
| Grand Total | \$56,988,043 | \$2,507,155 | \$59,495,197 | 4.2 % | |

FY2017 MWSBE Awards by Vendor Type

| | | Α | В | C=A/Grand Total |
|-------------|-------------|-------------|-------------|-----------------|
| Vendor Type | Non MWSBE | MWSBE | Total Award | Percent (%) |
| Prime | \$3,625,036 | \$2,000,000 | \$5,625,036 | 23.7 % |
| SubContract | | \$440,000 | \$440,000 | 5.2 % |
| PO/PCard | \$2,300,444 | \$67,155 | \$2,367,599 | 0.8 % |
| Total Award | \$5,925,480 | \$2,507,155 | \$8,432,635 | 29.7 % |

* PO/Pcards do not require the vendor type designated.





* PO/Pcards do not require that certification type be designated at the time of purchase

FY2017 MWSBE Awards by Ethnicity

| | Asian | Black | Caucasian Women | Hispanic | Non-minority Male | Other | Total |
|-----------------|----------|-------------|--------------------|----------|----------------------|-----------|-------------|
| Count of Amount | 7 | 17 | 9 | 2 | 1 | 4 | 40 |
| Sum of Amount | \$14,722 | \$2,019,694 | \$25,510 | \$1,729 | \$5,500 | \$440,000 | \$2,507,155 |
| Percentage | 0.6% | 80.6% | 1.0% | 0.1% | 0.2% | 17.5% | 100.0 % |



7/1/2016-6/30/2017

The City of Houston's Housing and Community Development Department (HCDD) provides the leadership and financing to make affordable housing and neighborhood revitalization happen in Houston. Currently, the Department administers over \$100 million dollars annually in various federal, state and local programs. From investing in neighborhood parks, multifamily communities and economic development, to providing firsttime homebuyer assistance and funds to serve the homeless, elderly and disabled — HCDD works to improve the quality of life for Houston's neighborhoods and families.

Year to date in FY2017, HCD awarded \$20,348,734, of which \$615,683 was awarded to certified firms, accounting for 3.0 % utilization over all awards. However from this amount, \$10,153,794 was either exempt from MWBE goals, granted a waiver, or non goal-oriented. From the remaining \$10,194,940, the department registered 6.0 % utilization by awarding a total of \$615,683 to certified firms.

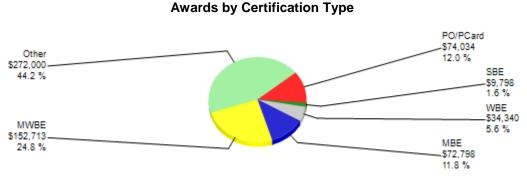
FY2017 Dollars Awarded

| | А | A B C=A+B Non MWSBE MWSBE Total Amount Amount Amount Awarded | | D=B/C | |
|-----------------------|--------------|--|--------------|------------|--|
| Contract Type | | | | MWSBE % | |
| Construction | \$2,401,472 | \$388,936 | \$2,790,408 | 13.9 % | |
| Professional Services | \$6,636,552 | \$75,223 | \$6,711,775 | 1.1 % | |
| Goods & Services | \$541,234 | \$151,524 | \$692,758 | 21.9 % | |
| Total | \$9,579,257 | \$615,683 | \$10,194,940 | 6.0 % | |
| Exempt Contracts | \$10,153,794 | \$0 | \$10,153,794 | 0.0 % | |
| Waiver Contracts | \$0 | \$0 | \$0 | 0.0 % | |
| Non-Goal Oriented | \$0 | \$0 | \$0 | 0.0 % | |
| Grand Total | \$19,733,052 | \$615,683 | \$20,348,734 | 3.0 % | |

FY2017 MWSBE Awards by Vendor Type

| | | Α | В | C=A/Grand Total |
|-------------|-------------|-----------|--------------|-----------------|
| Vendor Type | Non MWSBE | MWSBE | Total Award | Percent (%) |
| Prime | \$8,954,981 | | \$8,954,981 | 0.0 % |
| SubContract | \$263,852 | \$541,649 | \$805,501 | 5.3 % |
| PO/PCard | \$360,424 | \$74,034 | \$434,458 | 0.7 % |
| Total Award | \$9,579,257 | \$615,683 | \$10,194,940 | 6.0 % |

* PO/Pcards do not require the vendor type designated.



* PO/Pcards do not require that certification type be designated at the time of purchase

FY2017 MWSBE Awards by Ethnicity

| | Asian | Black | Caucasian Women | Hispanic | Non-minority Male | Other | Total |
|-----------------|---------|-----------|--------------------|----------|----------------------|-----------|-----------|
| Count of Amount | 8 | 10 | 3 | 5 | 2 | 1 | 29 |
| Sum of Amount | \$3,954 | \$237,626 | \$13,129 | \$67,394 | \$21,580 | \$272,000 | \$615,683 |
| Percentage | 0.6% | 38.6% | 2.1% | 10.9% | 3.5% | 44.2% | 100.0 % |



7/1/2016-6/30/2017

The Houston Parks and Recreation Department (HPARD) stewards & manages over 37,832 acres of parkland & greenspace for the City of Houston; develops & implements recreational programming for citizens of all abilities; maintains greenspace for the Houston Public Library and the Houston Health Department and manages all PRD facilities.

Year to date in FY2017, PRD awarded \$17,240,014, of which \$2,328,304 was awarded to certified firms, accounting for 13.5 % utilization over all awards. However from this amount, \$1,269,900 was either exempt from MWBE goals, granted a waiver, or non goal-oriented. From the remaining \$15,970,115, the department registered 14.6 % utilization by awarding a total of \$2,328,304 to certified firms.

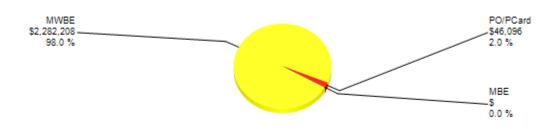
| | А | A B | | D=B/C MWSBE % | |
|-----------------------|----------------------------------|-------------|-------------------------|---------------------|--|
| Contract Type | Non MWSBE MWSBE Amount Amount | | Total Amount Awarded | | |
| Construction | \$0 | \$0 | \$0 | 0.0 % | |
| Professional Services | \$0 | \$0 | \$0 | 0.0 % | |
| Goods & Services | \$13,641,810 | \$2,328,304 | \$15,970,115 | 14.6 % | |
| Total | \$13,641,810 | \$2,328,304 | \$15,970,115 | 14.6 % | |
| Exempt Contracts | \$660,000 | \$0 | \$660,000 | 0.0 % | |
| Waiver Contracts | \$529,900 | \$0 | \$529,900 | 0.0 % | |
| Non-Goal Oriented | \$80,000 | \$0 | \$80,000 | 0.0 % | |
| Grand Total | \$14,911,710 | \$2,328,304 | \$17,240,014 | 13.5 % | |

FY2017 MWSBE Awards by Vendor Type

| | | Α | В | C=A/Grand Total |
|-------------|--------------|-------------|--------------|-----------------|
| Vendor Type | Non MWSBE | MWSBE | Total Award | Percent (%) |
| Prime | \$12,216,797 | | \$12,216,797 | 0.0 % |
| SubContract | \$0 | \$2,282,208 | \$2,282,208 | 14.3 % |
| PO/PCard | \$1,425,013 | \$46,096 | \$1,471,109 | 0.3 % |
| Total Award | \$13,641,810 | \$2,328,304 | \$15,970,115 | 14.6 % |

* PO/Pcards do not require the vendor type designated.





* PO/Pcards do not require that certification type be designated at the time of purchase

FY2017 MWSBE Awards by Ethnicity

| | Asian | Black | Caucasian Women | Hispanic | Non-minority Male | Total |
|-----------------|---------|-------------|--------------------|-----------|----------------------|-------------|
| Count of Amount | 9 | 3 | 17 | 14 | 1 | 44 |
| Sum of Amount | \$8,934 | \$1,392,293 | \$322,720 | \$603,789 | \$568 | \$2,328,304 |
| Percentage | 0.4% | 59.8% | 13.9% | 25.9% | 0.0% | 100.0 % |

Houston Public Library

Details by Department

7/1/2016-6/30/2017

The Houston Public Library (HPL) serves a population of 2.1 million over 634 square miles. HPL includes the Central Library. 3 Special Collection Libraries including the Houston Metropolitan Research Center, the Clayton Center for Genealogical Research, and the African-American Library at the Gregory School, 4 Regional Libraries, 31 Neighborhood Libraries, 4 Express Libraries, 1 Mobile express Library, and 1 Satellite Library.

Year to date in FY2017, HPL awarded \$4,016,435, of which \$43,018 was awarded to certified firms, accounting for 1.1 % utilization over all awards. However from this amount, \$3,100,000 was either exempt from MWBE goals, granted a waiver, or non goal-oriented. From the remaining \$916,435, the department registered 4.7 % utilization by awarding a total of \$43,018 to certified firms.

FY2017 Dollars Awarded


| | А | В | C=A+B | D=B/C |
|-----------------------|---------------------|-----------------|-------------------------|------------|
| Contract Type | Non MWSBE Amount | MWSBE Amount | Total Amount Awarded | MWSBE % |
| Construction | \$0 | \$0 | \$0 | 0.0 % |
| Professional Services | \$0 | \$0 | \$0 | 0.0 % |
| Goods & Services | \$873,417 | \$43,018 | \$916,435 | 4.7 % |
| Total | \$873,417 | \$43,018 | \$916,435 | 4.7 % |
| Exempt Contracts | \$0 | \$0 | \$0 | 0.0 % |
| Waiver Contracts | \$3,100,000 | \$0 | \$3,100,000 | 0.0 % |
| Non-Goal Oriented | \$0 | \$0 | \$0 | 0.0 % |
| Grand Total | \$3,973,417 | \$43,018 | \$4,016,435 | 1.1 % |

FY2017 MWSBE Awards by Vendor Type

| | | Α | В | C=A/Grand Total |
|-------------|-----------|----------|-------------|-----------------|
| Vendor Type | Non MWSBE | MWSBE | Total Award | Percent (%) |
| PO/PCard | \$873,417 | \$43,018 | \$916,435 | 4.7 % |
| Total Award | \$873,417 | \$43,018 | \$916,435 | 4.7 % |

* PO/Pcards do not require the vendor type designated.

Awards by Certification Type



* PO/Pcards do not require that certification type be designated at the time of purchase

FY2017 MWSBE Awards by Ethnicity

| | Asian | Black | Caucasian Women | Hispanic | Total |
|-----------------|----------|----------|--------------------|----------|----------|
| Count of Amount | 7 | 4 | 5 | 12 | 28 |
| Sum of Amount | \$18,124 | \$10,322 | \$6,534 | \$8,038 | \$43,018 |
| Percentage | 42.1% | 24.0% | 15.2% | 18.7% | 100.0 % |



Houston Emergency Center

Details by Department

7/1/2016-6/30/2017

The development of the Houston Emergency Center (HEC) post 2003 has been instrumental in consolidating and streamlining the efforts of what were previously three separate emergency communication centers for Houston's 9-1-1. HEC provides 24/7 emergency services; the facility is equipped with state-of-the-art emergency communications technology, utilized by the center's 9-1-1 call takers and emergency dispatchers from the Houston Police and Fire Departments. The Center is integral to providing a common protocol for interagency transaction exchange between 9-1-1, Police, Fire, EMS and Emergency Management.

Year to date in FY2017, HEC awarded \$643,755, of which \$964 was awarded to certified firms, accounting for 0.1 % utilization over all awards. However from this amount, \$592,731 was either exempt from MWBE goals, granted a waiver, or non goal-oriented. From the remaining \$51,024, the department registered 1.9 % utilization by awarding a total of \$964 to certified firms.

FY2017 Dollars Awarded

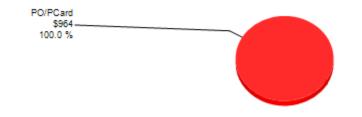
| | А | В | C=A+B | D=B/C |
|-----------------------|---------------------|-----------------|-------------------------|------------|
| Contract Type | Non MWSBE Amount | MWSBE Amount | Total Amount Awarded | MWSBE % |
| Construction | \$0 | \$0 | \$0 | 0.0 % |
| Professional Services | \$0 | \$0 | \$0 | 0.0 % |
| Goods & Services | \$50,060 | \$964 | \$51,024 | 1.9 % |
| Total | \$50,060 | \$964 | \$51,024 | 1.9 % |
| Exempt Contracts | \$0 | \$0 | \$0 | 0.0 % |
| Waiver Contracts | \$592,731 | \$0 | \$592,731 | 0.0 % |
| Non-Goal Oriented | \$0 | \$0 | \$0 | 0.0 % |
| Grand Total | \$642,791 | \$964 | \$643,755 | 0.1 % |

FY2017 MWSBE Awards by Vendor Type

| | | Α | В | C=A/Grand Total |
|-------------|-----------|-------|-------------|-----------------|
| Vendor Type | Non MWSBE | MWSBE | Total Award | Percent (%) |
| PO/PCard | \$50,060 | \$964 | \$51,024 | 1.9 % |
| Total Award | \$50,060 | \$964 | \$51,024 | 1.9 % |

* PO/Pcards do not require the vendor type designated.

Awards by Certification Type



* PO/Pcards do not require that certification type be designated at the time of purchase

FY2017 MWSBE Awards by Ethnicity

| | Caucasian Women | Total |
|-----------------|--------------------|---------|
| Count of Amount | 2 | 2 |
| Sum of Amount | \$964 | \$964 |
| Percentage | 100.0% | 100.0 % |



Houston Fire Department

Details by Department

7/1/2016-6/30/2017

The Houston Fire Department (HFD) is the third largest fire department in the United States and is responsible for preserving life and property to a population of more than 2 million in an area totaling 654 square miles. While the department provides crucial services such as prevention and enforcement, public education, pre-hospital emergency care and transportation, and fire control, their responsibilities are constantly evolving; hazardous materials removal, technical rescue, tactical medicine, swift water rescue, and social service calls are also services the department undertakes.

Year to date in FY2017, HFD awarded \$21,940,138, of which \$328,941 was awarded to certified firms, accounting for 1.5 % utilization over all awards. However from this amount, \$19,122,980 was either exempt from MWBE goals, granted a waiver, or non goal-oriented. From the remaining \$2,817,157, the department registered 11.7 % utilization by awarding a total of \$328,941 to certified firms.

FY2017 Dollars Awarded

| | А | В | C=A+B | D=B/C |
|-----------------------|---------------------|-----------------|-------------------------|------------|
| Contract Type | Non MWSBE Amount | MWSBE Amount | Total Amount Awarded | MWSBE % |
| Construction | \$0 | \$0 | \$0 | 0.0 % |
| Professional Services | \$0 | \$0 | \$0 | 0.0 % |
| Goods & Services | \$2,488,217 | \$328,941 | \$2,817,157 | 11.7 % |
| Total | \$2,488,217 | \$328,941 | \$2,817,157 | 11.7 % |
| Exempt Contracts | \$137,000 | \$0 | \$137,000 | 0.0 % |
| Waiver Contracts | \$18,985,980 | \$0 | \$18,985,980 | 0.0 % |
| Non-Goal Oriented | \$0 | \$0 | \$0 | 0.0 % |
| Grand Total | \$21,611,196 | \$328,941 | \$21,940,138 | 1.5 % |

FY2017 MWSBE Awards by Vendor Type

| | | Α | В | C=A/Grand Total |
|-------------|-------------|-----------|-------------|-----------------|
| Vendor Type | Non MWSBE | MWSBE | Total Award | Percent (%) |
| Prime | \$1,640,977 | \$48,000 | \$1,688,977 | 1.7 % |
| SubContract | | \$171,524 | \$171,524 | 6.1 % |
| PO/PCard | \$847,240 | \$109,417 | \$956,657 | 3.9 % |
| Total Award | \$2,488,217 | \$328,941 | \$2,817,157 | 11.7 % |

* PO/Pcards do not require the vendor type designated.





* PO/Pcards do not require that certification type be designated at the time of purchase

FY2017 MWSBE Awards by Ethnicity

| | Asian | Black | Caucasian Women | Hispanic | Non-minority Male | Total |
|-----------------|-------|----------|--------------------|----------|----------------------|-----------|
| Count of Amount | 1 | 13 | 10 | 1 | 1 | 26 |
| Sum of Amount | \$922 | \$56,998 | \$219,192 | \$51,597 | \$233 | \$328,941 |
| Percentage | 0.3% | 17.3% | 66.6% | 15.7% | 0.1% | 100.0 % |



Houston Police Department

Details by Department

7/1/2016-6/30/2017

Staffed with 5,248 sworn police officers and more than 1,287 civilian employees, the Houston Police Department (HPD) is the fifth largest police agency in the United States. The department's divisions include: Auto Theft, Robbery, Special Operations, and Vice.

Year to date in FY2017, HPD awarded \$17,057,384, of which \$425,316 was awarded to certified firms, accounting for 2.5 % utilization over all awards. However from this amount, \$12,895,855 was either exempt from MWBE goals, granted a waiver, or non goal-oriented. From the remaining \$4,161,529, the department registered 8.7 % utilization by awarding a total of \$361,716 to certified firms.

FY2017 Dollars Awarded

| | А | В | C=A+B | D=B/C |
|-----------------------|---------------------|-----------------|-------------------------|------------|
| Contract Type | Non MWSBE Amount | MWSBE Amount | Total Amount Awarded | MWSBE % |
| Construction | \$0 | \$0 | \$0 | 0.0 % |
| Professional Services | \$0 | \$0 | \$0 | 0.0 % |
| Goods & Services | \$3,799,813 | \$361,716 | \$4,161,529 | 8.7 % |
| Total | \$3,799,813 | \$361,716 | \$4,161,529 | 8.7 % |
| Exempt Contracts | \$3,080,823 | \$63,600 | \$3,144,423 | 2.0 % |
| Waiver Contracts | \$9,672,614 | \$0 | \$9,672,614 | 0.0 % |
| Non-Goal Oriented | \$78,818 | \$0 | \$78,818 | 0.0 % |
| Grand Total | \$16,632,068 | \$425,316 | \$17,057,384 | 2.5 % |

FY2017 MWSBE Awards by Vendor Type

| | | Α | В | C=A/Grand Total |
|-------------|-------------|-----------|-------------|-----------------|
| Vendor Type | Non MWSBE | MWSBE | Total Award | Percent (%) |
| Prime | \$1,967,504 | | \$1,967,504 | 0.0 % |
| SubContract | | \$214,028 | \$214,028 | 5.1 % |
| PO/PCard | \$1,832,309 | \$147,688 | \$1,979,996 | 3.5 % |
| Total Award | \$3,799,813 | \$361,716 | \$4,161,529 | 8.7 % |

* PO/Pcards do not require the vendor type designated.

Awards by Certification Type



* PO/Pcards do not require that certification type be designated at the time of purchase

FY2017 MWSBE Awards by Ethnicity

| | Asian | Black | Caucasian Women | Hispanic | Total |
|-----------------|----------|----------|--------------------|-----------|-----------|
| Count of Amount | 12 | 19 | 25 | 12 | 68 |
| Sum of Amount | \$10,348 | \$52,486 | \$173,835 | \$125,047 | \$361,716 |
| Percentage | 2.9% | 14.5% | 48.1% | 34.6% | 100.0 % |

Municipal Courts Department

Details by Department

7/1/2016-6/30/2017

The mission of the Municipal Courts Department (MCD) is to provide an accessible legal forum for individuals to have their court matters heard in a fair and efficient manner, while providing a high level of integrity, professionalism and customer service.

Year to date in FY2017, MCD awarded \$112,679, of which \$3,212 was awarded to certified firms, accounting for 2.9 % utilization over all awards. However from this amount, \$0 was either exempt from MWBE goals, granted a waiver, or non goal-oriented. From the remaining \$112,679, the department registered 2.9 % utilization by awarding a total of \$3,212 to certified firms.


FY2017 Dollars Awarded

| | А | В | C=A+B | D=B/C |
|-----------------------|---------------------|-----------------|-------------------------|------------|
| Contract Type | Non MWSBE Amount | MWSBE Amount | Total Amount Awarded | MWSBE % |
| Construction | \$0 | \$0 | \$0 | 0.0 % |
| Professional Services | \$0 | \$0 | \$0 | 0.0 % |
| Goods & Services | \$109,467 | \$3,212 | \$112,679 | 2.9 % |
| Total | \$109,467 | \$3,212 | \$112,679 | 2.9 % |
| Exempt Contracts | \$0 | \$0 | \$0 | 0.0 % |
| Waiver Contracts | \$0 | \$0 | \$0 | 0.0 % |
| Non-Goal Oriented | \$0 | \$0 | \$0 | 0.0 % |
| Grand Total | \$109,467 | \$3,212 | \$112,679 | 2.9 % |

FY2017 MWSBE Awards by Vendor Type

| | | Α | В | C=A/Grand Total |
|-------------|-----------|---------|-------------|-----------------|
| Vendor Type | Non MWSBE | MWSBE | Total Award | Percent (%) |
| PO/PCard | \$109,467 | \$3,212 | \$112,679 | 2.9 % |
| Total Award | \$109,467 | \$3,212 | \$112,679 | 2.9 % |

* PO/Pcards do not require the vendor type designated.



* PO/Pcards do not require that certification type be designated at the time of purchase

| FY2017 MWSBE Awards by Ethnicity | | |
|----------------------------------|--------------------|---------|
| | Caucasian Women | Total |
| Count of Amount | 3 | 3 |
| Sum of Amount | \$3,212 | \$3,212 |
| Percentage | 100.0% | 100.0 % |





Justification Dept **Contract Title** Amount ARA Unspecified LEASE - 2020 MCKINNEY STREET \$2,211,184 Unspecified PARKING LEASE - 1005 SAINT EMANUEL STREET ARA \$95,564 FIN Unspecified Award of a Solar Power Purchase to Hecate Energy Brewster LLC and \$45,074,815 Reliant Energy Retail Services LLC.(SolaraireHolman1, LLC) GSD Removal of Two Pedestrian Bridges at Brock Golf Course for the Emergency \$173,725 General Services Department. S12-E25863 GSD Participation at Prime Professional Materials Engineering and Testing Services Laboratory \$17,000 Level Contracts Unspecified Parking Agreement between SP Plus Corporation and the City of GSD \$945,000 Houston at 1600 Smith Street for the Houston Police Department. Professional Materials Engineering LaboratoryTesting Services HAS Participation at Prime \$1,472,000 Contract for the Reconstruction of Taxiway NB at George Bush Level International Airport/Houston(IAH); Project No. 647 Testing (WBS #A-000570-0004-4-01 and A-000570-0004-4-02-01) Participation at Prime Professional Materials Engineering LaboratoryTesting Services HAS \$184,238 Level Contract for the Reconstruction of Taxiway NB at George Bush International Airport/Houston9IAH); project No. 647 Testing (WBS #A-000570-0004-4-01 and A-000570-0004-4-02-01) HAS Participation at Prime Professional Testing Services \$734,577 Level HAS Proprietary software Flight Information Display System Services for HAS S33-E23872 \$458,350 An ordinance authorizing the use \$130,000 in federal CDBG funds for HCD Grant Funds \$130,000 a contract between the City of Houston and the Coalition for the Homeless of Houston and Harris County for strategic homeless planning activities. Administration and Operation of an Emergency Rental Assistance HCD Non-Divisible \$90,000 Program, including supportive services, for low income person living with HIV/AIDS HCD Non-Divisible Administration and Operation of an Emergency Rental Assistance \$1,633,997 Program, including supportive services, for low income persons living with HIV/AIDS HCD Non-Divisible Administration and Operation of four Multi-Unit Residential Facilities, \$1,048,229 along with the the provision of supportive services HCD Non-Divisible Administration and Operation of the City's Homeless Program \$1,817,200 HCD Non-Divisible Administration, Implementation, oversight and delivery of a \$200,000 WorkForce Development Program HCD Non-Divisible An Ordinance authorizing a contract between the City of Houston \$200,000 and Educational Programs Inspiring Communities, providing \$200,000 in CDBG funds for the H.E.A.R.T job training program for developmentally disabled adults HCD An Ordinance authorizing a contract between the City of Houston Non-Divisible \$145,000 and Healthcare for the Homeless - Houston, providing \$145,000 in CDBG funds for Project Access a homeless transportation program An Ordinance authorizing a contract between the City of Houston HCD Non-Divisible \$118,487 and SEARCH Homeless Services, providing \$118,487 in CDGB funds for the Resource Center and Mobile Outreach Program HCD Non-Divisible An Ordinance authorizing the execution of a contract between the \$400,000 City of Houston and Child Care Council of Greater Houston, providing

FY2017 YTD Contracts Determined Exempt by Departments with Council Approval*



| | | \$410,000 in CDBG funds for the administration and operation of the City's Child Care Program | |
|-----|--------------------------------------|---|-------------|
| HCD | Non-Divisible | An Ordinance authorizing the execution of a contract between the City of Houston and Child Care Council of Greater Houston, providing \$410,000 in CDBG funds for the administration and operation of the City's Juvenile Delinquency Prevention Program | \$400,000 |
| HCD | Non-Divisible | Authorizing a contract for the administration and operation of a HOPWA Supportive Services Program | \$215,000 |
| HCD | Non-Divisible | Authorizing a contract to provide up \$728,374 in Housing Opportunities for Persons With AIDS Funds for the administration and operation of a SRO Community Residence and a Transitional Housing Facility, along with the provision of Supportive Services | \$728,374 |
| HCD | Non-Divisible | Authorizing a contract to provide up to \$100,000.00 for the operation of a Homeless Services Program | \$100,000 |
| HCD | Non-Divisible | Authorizing a contract to provide up to \$100,000.00 for the provision of Case Management Services to current emergency and transitional housing residents recovering from alcohol and/or substance abuse | \$100,000 |
| HCD | Non-Divisible | Authorizing a contract to provide up to \$140,000 for the provision of supportive services in a Day Shelter Program | \$140,000 |
| HCD | Non-Divisible | Authorizing a contract to provide up to \$150,000.00 for a Vocational/Educational Training Program Serving a Special Needs Population | \$150,000 |
| HCD | Non-Divisible | Authorizing a contract to provide up to \$150,000.00 in Housing Opportunities for Person with AIDS Funds for Legal Supportive Services | \$150,000 |
| HCD | Non-Divisible | Housing Opportunities for persons with AIDS Funds for the administration and operation of a Community Residence along with the provision of other supportive services. | \$348,975 |
| HCD | Non-Divisible | Operation of Housing Case Management and Supportive Services Program for homeless individuals. | \$550,000 |
| HCD | Non-Divisible | The Operation of a Supportive Services Program | \$175,000 |
| HCD | Unspecified | Rapid Rehousing Case Management Intermediary | \$800,000 |
| HCD | Unspecified | Rapid Rehousing Financial Assistance Intermediary | \$513,532 |
| HFD | Cooperative Purchasing Agreements | Purchase Project Management Oversight for a Risk-based Inspection Model and Technology Enhancements Services for Houston Fire Department. S33-H26304 | \$137,000 |
| HHS | Interlocal Agreement | An ordinance approving and authorizing an Interlocal Agreement between the City and Harris County Protective Services for Children and Adults (HCPSCA) in connection with My Brother's Keeper (MBK) Houston Local Action Plan | \$1,946,090 |
| HHS | Interlocal agreement | Elderly Services with Dinsmore Medical Systems, LLC through the Harris County Area Agency on Aging | \$35,000 |
| HHS | Interlocal Agreement | Interlocal Agreement with Harris Center for Mental Health and IDD for a systems of care manager | \$489,125 |
| HHS | Non-Divisible | An ordinance authorizing a contract between HDHHS and Easter Seals Greater Houston, Inc. | \$79,776 |
| HHS | Participation at Prime Level | Room Bio-Decontamination System, including delivery, installation, testing and training, for the Houston Health Department. S78-N26130 | \$78,519 |
| HHS | Unspecified | Agreement between the City and the University of Houston and behalf of its College of Pharmacy (UH COP) to develop a Clostridium difficile (C. diff) and carbapenem-resistant Enterbacteriaceae (CRE) surveillance network. | \$567,081 |
| HHS | Unspecified | An Ordinance approving a grant contract with Department Health Services (DSHS) for the City's Immunization and Vaccines for Children Program Services. | \$1,405,595 |
| HHS | Unspecified | Comprehensive Health Screening Services | \$290,000 |



| HHS | Unspecified | Improving mosquito control and monitoring capacity in Harris County/Houston area | \$899,976 |
|-----|---------------------------------|--|-------------|
| HHS | Unspecified | Purchase order to develop partnerships with one or more Houston Independent School District middle and high schoold to implement the "Fourth R (relationships)" curriculum. | \$90,883 |
| HHS | Unspecified | Revenue Contract for Public Health Emergency and Preparedness (PHEP) and Epidemiology and laboratory Capacity (ELC) to support public health Zika response activities | \$1,177,901 |
| HPD | DIR Contract | Purchase of the Microsoft Enterprise Agreement for Desktop and Laptop Computer User Licenses, Support and Maintenance for the Houston Police Department. | \$1,196,577 |
| HPD | DIR Contract | Purchase of the Microsoft SQL Server Licenses and Services for the Houston Police Department. | \$368,151 |
| HPD | Interlocal Agreement | Interlocal Agreement between the City of Houston and Mental Health Mental Retardation Authority of Harris County implementing the Chronic Consumer Stabilization Initiative ("CCSI") | \$1,516,095 |
| HPD | Unspecified | Towed Vehicle Reporting Management System for Houston Police Department. S49-H26070 | \$63,600 |
| LGL | Sole Source | An ordinance authorizing an agreement with Connelly Baler Wortring for representation of the City in negotiations with the United States Environmental Protection Agency | \$1,900,000 |
| MYR | Participation at Prime Level | Youth Workforce System for the Mayor's Office | \$675,000 |
| PRD | Interlocal Agreement | Interlocal Agreement for CASE for Kids City Connections Program | \$660,000 |
| PWE | Emergency | Removal of Solids from two East Water Purification Plant Sludge Operation. S12-E25863 | \$550,000 |
| PWE | Interlocal Agreement | Interlocal Agreement for Analytical Laboratory Testing Services for the Public Works and Enbgineering Department. | \$152,400 |
| PWE | Participation at Prime Level | Neighborhood Sewer System Improvements-Basins AS074 & SB142, Fuqua Lift Station/Force Main Discharge Line R-002011-0087-3 | \$134,122 |
| PWE | Participation at Prime Level | Professional Engineering Services for Negotiated Work Orders for Wastewater System/ Substitute Service Support. R-002011-0077-3 | \$50,000 |
| PWE | Participation at Prime Level | Professional Engineering Services for Rehabilitation of Water Storage Tanks at Various Locations S-000600-0039-3 4600011099 | \$50,000 |
| PWE | Participation at Prime Level | Professional Materials Engineering Contract for Testing Laboratory Companies & Testing Laboratory Services for PWE | \$110,000 |
| PWE | Participation at Prime Level | Professional Materials Engineering Contract for Testing Laboratory Compainies & Testing Laboratory Services for PWE | \$188,000 |
| PWE | Participation at Prime Level | Professional Materials Engineering Contract for Testing Laboratory Companies & Testing Laboratory Services for PWE | \$105,000 |
| PWE | Participation at Prime Level | Professional Materials Engineering Contract for Testing Laboratory Companies & Testing Laboratoriy Services for PWE | \$90,000 |
| PWE | Participation at Prime Level | Professional Materials Engineering Contract for Testing Laboratory Companies & Testing Laboratory Services for PWE | \$345,000 |
| PWE | Participation at Prime Level | Professional Materials Engineering Contracts for Testing Laboratory Companies & Testing Laboratory Services for PWE | \$790,000 |
| PWE | Participation at Prime Level | Professional Materials Engineering Contracts for Testing Laboratory Companies & Testing laboratory Services for PWE. | \$95,000 |
| PWE | Participation at Prime Level | Professional Materials Engineering Contracts for Testing Laboratory Companies & Testing Laboratory Services for PWE | \$75,000 |
| PWE | Participation at Prime Level | Professional Materials Engineering Contrat for Testing Laboraty Companies & Testing Laboratory Services for PWE | \$82,000 |
| PWE | Participation at Prime Level | Professional Materials Engineering Laboratory Agreement between the City of Houston and Geotest Engineering, Inc. for testing laboratory services. | \$280,000 |



| \$390,000 | Professional Materials Engineering Laboratory Agreement between the City of Houston and HVJ Associates. Inc. for testing laboratory services. C77099 | Participation at Prime Level | PWE |
|-----------|--|---------------------------------|-----|
| \$30,000 | Professional Materials Engineering Laboratory Agreement between the City of Houston and A & R Engineering and Testing, Inc. for testing laboratory services. C77081 | Participation at Prime Level | PWE |
| \$0 | Professional Materials Engineering Laboratory Agreement between the City of Houston and All-Terra Engineering, Inc. for testing laboratory services. C77086 | Participation at Prime Level | PWE |
| \$250,000 | Professional Materials Engineering Laboratory Agreement between the City of Houston and Alliance Laboratories, Inc. for testing laboratory services. C77085 | Participation at Prime Level | PWE |
| \$90,000 | Professional Materials Engineering Laboratory Agreement between the City of Houston and Alpha Testing Laboratory Services | Participation at Prime Level | PWE |
| \$40,000 | Professional Materials Engineering Laboratory Agreement between the City of Houston and Alpha Testing, Inc. for testing laboratory services. C77087 | Participation at Prime Level | PWE |
| \$0 | Professional Materials Engineering Laboratory Agreement between the City of Houston and Associated Testing Laboratories, Inc. for testing laboratory services. C77088 | Participation at Prime Level | PWE |
| \$125,000 | Professional Materials Engineering Laboratory Agreement between the City of Houston and ATSER, L.P. for testing laboratory services. C77089 | Participation at Prime Level | PWE |
| \$22,000 | Professional Materials Engineering Laboratory Agreement between the City of Houston and Austin-Reed Engineers, LLC for testing laboratory services. C77090 | Participation at Prime Level | PWE |
| \$0 | Professional Materials Engineering Laboratory Agreement between the City of Houston and Aviles Engineering Corporation for testing laboratory services. C77091 | Participation at Prime Level | PWE |
| \$45,000 | Professional Materials Engineering Laboratory Agreement between the City of Houston and Coastal Testing Laboratories, Inc. for testing laboratory services. C77092 | Participation at Prime Level | PWE |
| \$75,000 | Professional Materials Engineering Laboratory Agreement between the City of Houston and Earth Engineering, Inc. for testing laboratory services. C77093 | Participation at Prime Level | PWE |
| \$0 | Professional Materials Engineering Laboratory Agreement between the City of Houston and Fugro Consultants, Inc. for testing laboratory services. C77094 | Participation at Prime Level | PWE |
| \$150,000 | Professional Materials Engineering Laboratory Agreement between the City of Houston and Geoscience Engineering & Testing, Inc. for testing laboratory services. C77095 | Participation at Prime Level | PWE |
| \$0 | Professional Materials Engineering Laboratory Agreement between the City of Houston and GEOTECH ENGINEERING INC for testing laboratory services. C77082 | Participation at Prime Level | PWE |



1

| Total | | | \$81,129,767 |
|-------|---------------------------------|---|--------------|
| PWE | Sole Source | Furnish and Deliver Manhole Inner Locks for the Department of Public Works & Engineering. S78-N26190 | \$596,050 |
| PWE | Participation at Prime Level | Upper Brays Wastewater Treatment Plant Improvements R-000265- 0096-3 | \$378,578 |
| PWE | Participation at Prime Level | Professional Materials Engineering Laboratory Agreement between the City of Houston and Tolunay-Wong Engineers, Inc. for testing laboratory services. C77109 | \$90,000 |
| PWE | Participation at Prime Level | Professional Materials Engineering Laboratory Agreement between the City of Houston and The Murillo Company for testing laboratory services. C77108 | \$0 |
| PWE | Participation at Prime Level | Professional Materials Engineering Laboratory Agreement between the City of Houston and Terracon Consultants, Inc. for testing laboratory services. C77107 | \$70,000 |
| PWE | Participation at Prime Level | Professional Materials Engineering Laboratory Agreement between the City of Houston and Raba Kistner, Inc. for testing laboratory services. C77106 | \$150,000 |
| PWE | Participation at Prime Level | Professional Materials Engineering Laboratory Agreement between the City of Houston and QC Laboratories, Inc. for testing laboratory services. C77105 | \$0 |
| PWE | Participation at Prime Level | Professional Materials Engineering Laboratory Agreement between the City of Houston and Professional Service Industries Inc. for testing laboratory services. C77104 | \$90,000 |
| PWE | Participation at Prime Level | \$160,000 | |
| PWE | Participation at Prime Level | \$0 | |
| PWE | Participation at Prime Level | Professional Materials Engineering Laboratory Agreement between the City of Houston and Kenall, Inc. for testing laboratory services. C77101 | \$120,000 |
| PWE | Participation at Prime Level | Professional Materials Engineering Laboratory Agreement between the City of Houston and JRB Engineering for testing laboratory services. C77100 | \$0 |
| PWE | Participation at Prime Level | Professional Materials Engineering Laboratory Agreement between the City of Houston and HTS Consultants, Inc. for testing laboratory services. C77098 | \$0 |
| PWE | Participation at Prime Level | Professional Materials Engineering Laboratory Agreement between the City of Houston and Gorrondona Engineering Services, Inc. for testing laboratory services. C77097 | \$65,000 |

*These contracts were not reviewed or approved by OBO



FY2017 Citywide Contracts with Waivers

| Dept Justification | | Contract Title | Amount |
|--------------------|---------------------|---|-------------|
| ARA | Drop Shipment | Veterinary Supplies for the Administration & Regulatory Affairs Department. S21-S25626 | \$7,385,111 |
| ARA | Non-Divisible | APP to Dispatch Permitted Vehicles for Hire Including Taxicabs and Limousines for the City of Houston. S30-Q25807 | \$0 |
| ARA | Non-Divisible | Boiler and Machinery Insurance Policy from Liberty Mutual Fire Insurance Company. | \$186,437 |
| ARA | Non-Divisible | Ordinance approving and authorizing a contract between the City of Houston and Diversified Utility Consultants, Inc. for electric, gas and water regulatory and technical professional consulting services. | \$136,000 |
| ARA | Non-Divisible | Parking Management Information System for the Administration & Regulatory Affairs Department. S19-L25852 | \$934,181 |
| ARA | Non-Divisible | Professional Electric, Gas and Water Regulatory and Technical Utility Consulting Services for the Administration and Regulatory Affairs Department. | \$699,000 |
| ARA | Non-Divisible | Purchase of Crime Insurance for Public Employee Dishonesty | \$46,018 |
| ARA | Non-Divisible | Purchase of General City Property Insurance Policy | \$9,467,462 |
| ARA | Non-Divisible | Purchase of Radio Equipment and Tower Insurance | \$279,218 |
| ARA | Non-Divisible | Purchase of Terrorism Insurance for the proposed City-wide Insurance Policy for all scheduled City of Houston locations | \$503,669 |
| ARA | Sole Source | Purchase of Wireless Communications Services through the Interlocal Agreement for Cooperative Purchasing with the HGAC for the Administration & Regulatory Affairs Department. S12-H25893 | \$138,240 |
| FIN | Non-Divisible | Professional Services Contract for Regional Forecasting Services for Finance Department | \$100,000 |
| FIN | Non-Divisible | Shelter and Support Services to survivors of domestic and sexual violence and to pay HAWC all the interest and royalties from the John Battaglia Trust Account during the term of the agreement. | \$20,000 |
| FIN | Sole Source | Pension Actuarial Consulting Services for the Finance Department. S33-H10475 | \$450,000 |
| FMD | Drop Shipment | Auto Parts for Light Duty Vehicles | \$6,300,000 |
| FMD | No available MWSBEs | Kubota, New Holland and SCAG Tractors and Mowers Replacement Parts and Repair Services for the Fleet Management Department. | \$4,042,093 |
| FMD | No available MWSBEs | Repair of a Spartan Fire Ladder Truck for the Fleet Management Department. S19-N26022 | \$123,229 |
| FMD | Non-Divisible | Allison Rebuilt Transmissions, Repair Parts, and Repair Services for Fleet Management Department. S40-S25929 | \$1,113,659 |
| FMD | Non-Divisible | Autocar Replacement Parts and Repair Services for the Fleet Management Department. S40-S25932 | \$1,755,092 |
| FMD | Non-Divisible | Bergkamp Replacement Parts for the Fleet Management Department. S40-S25862 | \$1,700,045 |
| FMD | Non-Divisible | Chrysler OEM Replacement Parts and Repair Services for the Fleet Management Department. S40-S26010 | \$1,128,597 |
| FMD | Non-Divisible | Cummins Replacement Parts & Repair for the Fleet Management Department. S40-S25692 | \$236,223 |
| FMD | Non-Divisible | Detroit Diesel Replacement Parts & Repair Services for the Fleet Management Department. S40-S25793 | \$1,066,488 |
| FMD | Non-Divisible | Hale Fire Pump Replacement and Repair Services for Fleet Management Department. S40-S25795 | \$2,017,760 |
| FMD | Non-Divisible | Heavy-Duty Brake Lining and Blocks and Repair Services for the Fleet Management Department. S40-S25702 | \$225,801 |



| FMD | Non-Divisible | Spartan Replacement Parts and Repair Services for Fleet Management Department. S40-S26104 | \$1,475,555 | | |
|-----|---------------------|--|-------------|--|--|
| FMD | Non-Divisible | Tires and Tubes through the Interlocal Agreement for Cooperative Purchasing with the Texas Local Government Purchasing Cooperative (BuyBoard) for the Fleet Management Department. S40-E25718 | \$750,000 | | |
| FMD | Sole Source | Caterpillar Replacement Parts and Repair Services for the Fleet Management Department. S40-S25703 | \$634,997 | | |
| FMD | Sole Source | Fire Pumper Truck Cab | \$168,863 | | |
| FMD | Sole Source | Fire Truck Repair Services for FMD S23-L24186 | \$249,750 | | |
| FMD | Sole Source | Heil Replacement Parts and Repair Services for the Fleet Management Department. S40-S25866 | \$1,770,320 | | |
| FMD | Sole Source | Petersen Replacement Parts and Repair Services for the Fleet Management Department. S40-S26113 | \$1,770,200 | | |
| GSD | Non-Divisible | Purchase of Modular Furnishings, Furniture and Installation Services at the Ardmore Facility from the State of Texas Procurement and Support Services Contract for the General Services Department. S05- E26168 | \$290,990 | | |
| GSD | Specialized | Task Order Contract for Professional Roofing Consultant Services to Building Envelope Consultants, LLC | \$500,000 | | |
| HAS | No Available MWSBEs | Communication Security Equipment & Components for the Houston Airport System | \$994,956 | | |
| HAS | No available MWSBEs | Purchase of Two Runway Friction Tester Trucks for the Houston Airport System. S38-N25954 | \$379,176 | | |
| HAS | No available MWSBEs | Stanchions and Crowd Control Equipment for the Houston Airport System. S71-S25849 | \$505,067 | | |
| HAS | Non-Divisible | Microsoft Enterprise Agreement & Server Cloud Enrollment Licenses and Maintenance through the Texas Department of Information Resources for The Houston Airport System. S17-H25970 | \$2,651,251 | | |
| HAS | Non-Divisible | Microsoft Premier Support Services through the Texas Department of Information Resources for the Houston Airport System. S17-H25971 | \$516,899 | | |
| HAS | Non-Divisible | Professional Materials Engineering Laboratory Agreements for HAS Project 615T | \$256,643 | | |
| HAS | Sole Source | Vehicle Motion Area Transponders and Support Services for the Houston Airport System. | \$723,684 | | |
| HEC | Non-Divisible | Office Furniture and Installation Services from the General Services Administration Schedule 71 contract through the Cooperative Purchasing Program for the Houston Emergency Center. S05-E26079 | \$367,731 | | |
| HEC | Specialized | All-Hazards Position Specific Training Courses for the Office of Emergency Management. S30-L26077 | \$225,000 | | |
| HFD | Drop Shipment | Medical Oxygen and Flowmeters for the Houston Fire Department. S21-S26133 | \$123,131 | | |
| HFD | No available MWSBEs | Medical Supplies for the Houston Fire Department. S21-S25995 | \$1,002,572 | | |
| HFD | No available MWSBEs | Professional Staffing Services for HFD | \$3,388,000 | | |
| HFD | Non-Divisible | Personal Protective Gear for the Houston Fire Department. S65-S25869 | \$2,293,884 | | |
| HFD | Non-Divisible | Professional Services Contract for Human Cadaver Based Simulation Training for the Houston Fire Department. S07-L25528 | \$195,000 | | |
| HFD | Non-Divisible | Purchase of Firefighting Trucks through the Houston-Galveston Area Council (H-GAC) for the Houston Fire Department. S38-E6032-H | \$4,842,826 | | |
| HFD | Non-Divisible | Purchase of Response Command Vehicle. S38-E26217- H - | \$65,000 | | |
| HFD | Non-Divisible | Purchase of Twenty-two Ambulance Cabs & Chassis to be mounted with existing ambulance modular bodies. S38-E26217- H - | \$642,180 | | |
| HFD | Non-Divisible | Purchase Personal Protective Footwear through the Interlocal Agreement for Cooperative Purchasing with the Houston- Galveston Area Council for the Houston Fire Department. | \$238,875 | | |



| HFD | Non-Divisible | Sock Style Structural Firefighting Hoods for the Houston Fire Department. S65-S25987 | \$1,070,300 |
|------|---------------------|---|--------------|
| HFD | Sole Source | Arrow EZ-IO Systems for the Houston Fire Department. S21-S25679 | \$855,800 |
| HFD | Sole Source | Blue Card Certification Training for Firefighters for the Houston Fire Department | \$767,657 |
| HFD | Sole Source | EZ Radiocomm II Communication Interface System Equipment for the Houston Fire Department. S71-N26073 | \$347,907 |
| HFD | Sole Source | Purchase of ZClient Emergency Alert and Dispatch Software Licenses Upgrade, Maintenance and Support Services for the Houston Police Department. S17-H25955 | \$83,520 |
| HFD | Sole Source | Wearable Advanced Sensor Platform (WASP [™]) for the Houston Fire Department. S17-H26138 | \$79,146 |
| HFD | Unspecified | Scott Airpaks and Replacement Parts for the Houston Fire Department. S21-S26164 | \$2,990,182 |
| HHS | Non-Divisible | 340B Drug Pricing Program for Family Planning Contraceptives, Vaccines, and Over-The-Counter Medications for the Houston Health Department. S21-S25882 | \$1,476,111 |
| HHS | Non-Divisible | An Ordinance approving and authorizing an agreement between the City and Fifth Ward Enrichment Program, Inc. (FWEP) in connection with My Brother's Keeper (MBK) Houston Local Action Plan. | \$1,320,000 |
| HHS | Non-Divisible | Authorizing contract between the City of Houston and Communities In Schools Of Houston, Inc. in connection with My Brother's Keeper Houston Local Action Plan. | \$346,800 |
| HHS | Non-Divisible | Home Delivered Meals Pilot Program to Senior Adults | \$500,000 |
| HHS | Non-Divisible | Nutrition and Transportation Services to Senior Adults | \$38,820,588 |
| HHS | Non-Divisible | Purchase order to HYPE Freedom School, Inc. on behalf of My Brother's Keeper (MBK) Houston Movement to provide Freedom School sites during the summer 2017. | \$129,999 |
| HHS | Sole Source | Furnish, Deliver, Installation and Training of FastPak Pharmacy Packaging Machine for the Houston Health Department. S78-N26194 | \$219,000 |
| HHS | Sole Source | HemoPoint® H2 Systems and Consumables for the Houston Health Department. S21-S25881 | \$416,850 |
| HHS | Sole Source | Respiratory Panel Tests and Consumables fort the Houston Health Department. S21-S25479 | \$332,366 |
| HHS | Sole Source | Two QuantStudio Dx Real-Time PCR Instrument Packages for the Houston health Department. S78-N26115 | \$250,902 |
| HITS | Non-Divisible | Microsoft Premier Support Services for the fleet of City servers through the Texas Department of Information Resources for the Houston Information Technology Services. S17-H25981 | \$329,400 |
| HITS | Non-Divisible | Microsoft Server Cloud enrollment Licenses and Maintenance through the Texas Department of Information Resources for the Houston Information Technology Services. S17-H25972 | \$2,041,843 |
| HITS | Non-Divisible | Microsoft Software Licenses and Software Maintenance for the fleet of City desktops through the Texas Department of Information Resources for the Houston Information Technology Services. S17- H25973 | \$7,430,569 |
| HITS | Non-Divisible | Purchase Serve Cloud Enrollment Licenses and Maintenance for the City Servers through the Texas Department of Information Resources for the Houston Information Technology Services. | \$470,704 |
| HITS | Sole Source | 3-1-1 Helpline Call Center Support and Maintenance Services for the Lagan Customer Relationship Management (CRM) Solution. | \$1,261,446 |
| HITS | Sole Source | Enterprise License Agreement and related services for Houston Information Technology Services. S17-L23931 | \$3,480,000 |
| HPD | No available MWSBEs | MD 369/500600/900 Series Helicopter Replacement Parts for the Houston Police Department. S21-S25880 | \$1,000,975 |
| HPD | Non-Divisible | Ammunition and Accessories, Part II for the Houston Police Department. S60-S26055 | \$258,496 |



1

| HPD | Non-Divisible | Helicopter Components Overhaul/Exchange Services for the Houston Police Department. S21-S26025 | \$902,177 | | | | |
|-----|--|--|-------------|--|--|--|--|
| HPD | Non-Divisible | Light-Duty Vehicles through the Texas Local Government Purchasing Cooperative (BuyBoard) for the Houston Police Department. S40- E26066 | \$154,792 | | | | |
| HPD | Non-Divisible | Patrol Vehicles through the Texas Local Purchasing Cooperative (Buyboard) for the Houston Police Department. S38-E2594-B | \$5,688,775 | | | | |
| HPD | Non-Divisible | Purchase of Prisoner Transport Buses through the Interlocal Agreement for Cooperative Purchasing with HGAC for Houston Police Department. S38-E25928-H | \$308,065 | | | | |
| HPD | Non-Divisible | Software Maintenance and Support Services for the Electronic Citation Software PocketCitation™ for the Houston Police Department. S17-H25925 | \$143,770 | | | | |
| HPD | Sole Source | Automated Fingerprint Identification System Software, Hardware Maintenance and Support Renewal for the Houston Police Department. S78-N26163 | \$346,911 | | | | |
| HPD | Sole Source | Software License Maintenance and Support Agreement from the General Services Administration Schedule 70 Contract through the Cooperative Purchasing Program for the Houston Police Department. S17-H26154 | \$92,040 | | | | |
| HPD | Sole Source | Software License Maintenance and Support for the Houston Police Department. S17-H26122 | \$132,025 | | | | |
| HPD | Sole Source | Software, Maintenance Support and Services for the conversion from Uniform Crime Report to national Incident Based Reporting System for the Houston Police Department. S78-N26198 | \$644,588 | | | | |
| HPL | Good Faith Efforts | Library Collection and Recovery Services for the Houston Public Library | \$600,000 | | | | |
| HPL | Sole Source | Book Management and Security Services | \$2,500,000 | | | | |
| HR | Non-Divisible | Furnish, Deliver and Install Health Station Kiosks for the Human Resources Department. S19-N26029 | \$157,800 | | | | |
| HR | Non-Divisible | Purchase Learning Management System Software Licenses and Installation Services. S17-H26232 | \$420,572 | | | | |
| HR | Non-Divisible | Third Party Administrator (TPA) Services for Long Term Disability for the Human Resources Department | \$897,348 | | | | |
| LGL | Non-Divisible | Agreement for Professional Services for legal Services in connection with complaint of Extent Network Systems, Inc. against the City of Houston for Imposition of fees for use of public right-of-way. | \$130,000 | | | | |
| LGL | No available MWSBEs | Agreement for professional services floor legal services in connection with CenterPoint Energy Houston's Distributed Cost Recovery Factor application and rate adjustment and other utility matters. | \$1,100,000 | | | | |
| LGL | Non-Divisible | Agreement for Professional Services for legal Services in connection with complaint of Extent Network Systems, Inc. against the City of Houston for Imposition of fees for use of public right-of-way. | \$404,000 | | | | |
| LGL | Non-Divisible | Codification services for City ordinances | \$200,000 | | | | |
| LGL | Specialized | Agreement for Professional Services for legal services in connection with Pension Reform | \$675,000 | | | | |
| LGL | Specialized | An agreement with Jeremy Gold and The City of Houston for consultant and expert witness services related to pending litigation in a commercial dispute with Towers Watson & Co. | \$250,000 | | | | |
| LGL | Specialized | Professional Services Agreement for Expert Witness Services relating to a pending litigation in a commercial dispute with Towers Watson & Company Action Suit | \$600,000 | | | | |
| LGL | Unspecified | Consultant and expert witness services related to pending litigation in a commercial dispute with WTW Delaware Holdings LLC, f/k/a Towers Watson &co. f/k/a Towers Perrin. | \$75,000 | | | | |
| MYR | No Available MWSBEs | Regional Catastrophic Preparedness Planning. | \$1,381,255 | | | | |
| MYR | Non-Divisible Purchase of Equipment and Installation Services for the Public Safety Video Initiative through the Texas Department of Information | | | | | | |



| | | Resources for the Mayor's Office of Public Safety and Homeland Security. S49-H26035 | |
|-----|---------------------|---|-------------|
| MYR | Non-Divisible | Purchase of Software Maintenance Agreement for the Digital Sandbox System from General Services Administration (GSA) Schedule 70 contract through the Cooperative Purchasing Program. S17-H26075 | \$168,000 |
| MYR | Sole Source | Crisis Management Software WebEOC for the Mayor's Office of Public Safety and Homeland Security. S17-H26124 | \$180,240 |
| PD | Sole Source | Bike Equipment, Replacement Parts and Installation of B-Cycle Bike Kiosk Stations for the Planning & Development. | \$4,083,003 |
| PRD | Drop Shipment | Surface Materials for Playgrounds and Jogging Trails for the Houston Parks & Recreation Department. S21-S26063 | \$529,900 |
| PWE | H-GAC | Purchase 2" Electric Submersible Trash Pumps through the H-GAC for the Public Works & Engineering Department. S63-N25039 | \$150,342 |
| PWE | No available MWSBEs | Professional Service Contract for PWE | \$353,390 |
| PWE | Non-Divisible | 12 Excavators through the Houston-Galveston Area Council for the Department Public Works & Engineering. S40-E26076 | \$4,495,770 |
| PWE | Non-Divisible | Belt Filter Press Maintenance and Repairs for the Department of Public Works & Engineering | \$2,334,091 |
| PWE | Non-Divisible | City for Pole Attachment Rights | \$3,802,282 |
| PWE | Non-Divisible | Heavy-Duty Front-End Repair Services for the Fleet Management Department. | \$502,500 |
| PWE | Non-Divisible | Name Enhanced Support for the Department of Public Works & Engineering. S17-H26233 | \$1,498,603 |
| PWE | Non-Divisible | Oracle Licenses and Software Maintenance through the Texas Department of Information Resources for the Department of Public Works & Engineering. S17-H25802 | \$2,491,246 |
| PWE | Non-Divisible | Plastic Meter Box and Cover Installation Services for the Department of Public Works & Engineering. | \$3,187,000 |
| PWE | Non-Divisible | Prescription Safety Glasses for Department of Public Works & Engineering. S35-S25234 | \$52,490 |
| PWE | Non-Divisible | Professional Materials Engineering Contract for Testing Laboratory Companies & Testing Laboratory Services for PWE | \$455,000 |
| PWE | Non-Divisible | Purchase of a Demo Asphalt Road Patching Vehicle for the Department of Public Works & Engineering. S38-N25800 | \$110,970 |
| PWE | Non-Divisible | Purchase of Two Modular Office Buildings through the Interlocal Agreement for Cooperative Purchasing with Houston Galveston Area Council for the Department of Public Works & Engineering. S78- N26056.1 | \$417,024 |
| PWE | Non-Divisible | Purchase of Various Types/Sizes of Pumps and related equipment for the Department Works & Engineering. S63-N25780 | \$6,003,539 |
| PWE | Non-Divisible | Software License Maintenance Support for the Department of Public Works & Engineering. S17-H26202 | \$296,647 |
| PWE | Sole Source | Aspect Voice Center Products and Professional Services for the Department of Public Works & Engineering. | \$945,301 |
| PWE | Sole Source | Infrastructure Management System. S17-H26094 | \$444,885 |
| PWE | Sole Source | Maintenance and Support Services of Solar Powered Water Circulation Machines for the Department of Public Works & Engineering.S19-L25675 | \$352,038 |
| PWE | Sole Source | Purchase of Professional Services | \$995,000 |
| PWE | Sole Source | Sole Source Contract for the Underground Monitoring of Acoustic Fiber Optic Services (AFO) for the Department of Public Works & Engineering. | \$116,403 |
| PWE | Specialized | Development of an Impervious Cover Layer. S78-N26087 | \$300,000 |
| PWE | Unspecified | Guardrail and Bridge Maintenance Materials for the Department of Public Works & Engineering. S35-S25510 | \$758,076 |



| PWE | Waiver - best value bid | Chemical - Caustic Soda for the PWE Department. S40-S23657. | \$2,866,006 |
|-----|-------------------------|--|-------------|
| SPD | Drop Shipment | Chemical, Dispersant, Polar Solvent/Aqueous Film-Forming Foam for Various Departments | \$1,147,074 |
| SPD | Drop Shipment | Equine Products and Veterinary Supplies for Various Departments | \$773,344 |
| SPD | Drop Shipment | Equine Products and Veterinary Supplies for Various Departments | \$715,335 |
| SPD | Drop shipment | Formal Bids Received for Personal Protective Gear for Various Departments. S44-S23117 | \$248,299 |
| SPD | Drop Shipment | Water Testing Chemical Materials for Various Departments. S35-S25453 | \$2,031,408 |
| SPD | No available MWSBEs | Formal Bids Received for Scott Airpaks and Replacement Parts for Various Departments. S21-S24765 | \$757,046 |
| SPD | No available MWSBEs | Rags and Cleaning Towels for Various Departments. S65-S25788 | \$57,053 |
| SPD | Non-Divisible | Closed Captioning Company Services for Various Departments. S19-L25524 | \$359,860 |
| SPD | Non-Divisible | Elevators and Escalators Maintenance and Repair Services through Master Intergovernmental Cooperative Purchasing Agreement with U.S. Communities for Various Department. | \$5,382,824 |
| SPD | Non-Divisible | Implementation of Microsoft Office365 for the fleet of City desktops through the Texas Department of Information Resources for Various Departments. S17-H26086 | \$462,056 |
| SPD | Non-Divisible | Medium-Heavy Cabs and Chassis and Truck Bodies for various Department. S38-N25921 | \$8,540,045 |
| SPD | Non-Divisible | Office Furniture from The State of Texas Procurement and Support Service Contract through the State Cooperative Purchasing Program for Various Departments. S05-E25835 | \$507,142 |
| SPD | Non-Divisible | Purchase of Modular Workstations through the National Intergovernmental Purchasing Alliance Company for Various Departments. S05-E26193 | \$10,503 |
| SPD | Non-Divisible | Purchase of Modular Workstations through the State of Texas Procurement for Various Departments. S05-E26193 | \$49,837 |
| SPD | Non-Divisible | Purchase of Public Safety and Emergency Preparedness Equipment and Services through the Master Intergovernmental Cooperative Purchasing Agreement. S56-S25477 | \$890,000 |
| SPD | Non-Divisible | Purchase of Various Chairs through the National Intergovernmental Purchasing Alliance Company for Various Departments. S05-E26193 | \$357,959 |
| SPD | Non-Divisible | Purchase of Various Chairs through the State of Texas Procurement for Various Departments. S05-E26193 | \$3,237 |
| SPD | Non-Divisible | Purchase of various chairs, conference tables, bookcases, and modular workstations through the State of Texas Procurement for Various Departments. S05-E26193 | \$275,021 |
| SPD | Non-Divisible | Purchase of various tables, chairs, carts, file cabinets, modular workstations and a mobile markboard through the National Intergovernmental Purchasing Alliance Company for Various Departments. | \$87,825 |
| SPD | Non-Divisible | Purchasing Card Program for various Departments. S36-T25493 | \$0 |
| SPD | Non-Divisible | Transit and Cargo Vans through the Interlocal Agreement for Cooperative Purchasing with the Houston-Galveston Area Council and the Texas Local Government Purchasing Cooperative (BuyBoard) for Various Departments. S38-N25896.1 | \$801,564 |
| SPD | Non-Divisible | Year Two Maintenance, Support and processing Capacity for eDiscovery Software for Various Departments | \$80,671 |
| SPD | Sole Source | Sole Source Purchase for ESChat Push To Talk Services for Various Departments. S17-H26092 | \$217,729 |



| SWD | Non-Divisible | Automated Recycling Carts through the Interlocal Agreement for Cooperative with the City of Tucson, Arizona for the Solid Waste Management Department. S77-E26058 | \$99,160 |
|-------|---------------|---|---------------|
| SWD | Non-Divisible | Automated Refuse Carts through the Interlocal Agreement for Cooperative Purchasing with City of Tucson, Arizona for Solid Waste Management Department. S40-E25976 | \$456,100 |
| SWD | Non-Divisible | Purchase of Garbage and Recycling Trucks through the Houston- Galveston Area Council for the Solid Waste Department. S40-E25876 | \$8,706,913 |
| Total | | | \$223,046,810 |

| FY2017 Contracts Determined Exempt by Departments with Council Approval* | | | | | | |
|--|-------|--------------|--|--|--|--|
| Justification | Count | Amount | | | | |
| Unspecified | 13 | \$54,135,132 | | | | |
| Sole Source | 2 | \$2,496,050 | | | | |
| Proprietary software | 1 | \$458,350 | | | | |
| Participation at Prime Level | 47 | \$7,896,034 | | | | |
| Non-Divisible | 21 | \$8,790,038 | | | | |
| Interlocal Agreement | 6 | \$4,798,710 | | | | |
| Grant Funds | 1 | \$130,000 | | | | |
| Emergency | 2 | \$723,725 | | | | |
| DIR Contract | 2 | \$1,564,728 | | | | |
| Cooperative Purchasing Agreements | 1 | \$137,000 | | | | |
| Total | 96 | \$81,129,767 | | | | |

| Contra | cts with Waivers | | | | |
|-------------------------|------------------------|---------------|--|--|--|
| Justification | Count | Amount | | | |
| Waiver - best value bid | 1 | \$2,866,006 | | | |
| Unspecified | 3 | \$3,823,258 | | | |
| Specialized | 6 | \$2,550,000 | | | |
| Sole Source | 32 | \$25,050,813 | | | |
| Non-Divisible | 87 | \$153,667,977 | | | |
| No available MWSBEs | 13 | \$15,084,812 | | | |
| H-GAC | 1 | \$150,342 | | | |
| Good Faith Efforts | 1 | \$600,000 | | | |
| Drop Shipment | 9 | \$19,253,602 | | | |
| Total | 153 | \$223,046,810 | | | |
| | Exempt Contracts | \$81,129,767 | | | |
| | Waiver Contracts | | | | |
| Total Exen | npt & Waiver Contracts | \$304,176,577 | | | |

*These contracts were not reviewed or approved by OBO





The City of Houston certifies businesses throughout a 10-county (Harris, Montgomery, San Jacinto, Liberty, Chambers, Galveston, Brazoria, Fort Bend, Waller, Austin) area. As such, this data does not show overall MWSBE participation.

FY2017 Awarded Contracts to Certified Firms by Council District

The charts below represent the amount awarded by Council District for certified firms only. The data includes construction contracts, professional services contracts, goods & services contracts, purchase order and Pcards. Exempt and non goal-oriented contracts are . excluded.

| \$25,000, | \$21,084,804 | | | | | | | | | | |
|------------------------|--------------|--------------|-------------|--------------|---------------|--------------|----------------------|--------------|------------|-----------------|-------------|
| \$20,000, | | | | \$15,571,4 | 189 \$ | 15,892,057 | | \$13,823,56 | 1 | | |
| \$15,000, \$10,000, | | \$9,847,886 | \$8,81 | 9,225 | | \$16 | ,431,014 \$13,272 | | | \$7,507,643 | |
| \$5,000,000 | | \$1 | 0,302,310 | | \$3,190,394 | | | | | | |
| \$0 | \$122,441 | | | | | | | | | | |
| 0 | 1 | Dist A | Dist B Dis | st C Dist D | DIST E | Dist F D | DISTIG Dist H | H Dist I | Dist J | DIST K 1 | 3 |
| | Dist A | Dist B | Dist C | Dist D | DIST E | Dist F | DIST G | Dist H | Dist I | Dist J | DIST K |
| \$122,441 | \$9,847,886 | \$10,302,310 | \$8,819,225 | \$15,571,489 | \$3,190,394 | \$15,892,057 | \$16,431,014 | \$13,272,617 | \$13,823,5 | 61 \$21,084,804 | \$7,507,643 |

| Council District | | Asian | Black | Caucasian Women | Hispanic | Native American | Non-minority Male | Other | Grand Total |
|----------------------|----------|--------------|--------------|-----------------|--------------|-----------------|-------------------|--------------|---------------|
| Dist A | | \$1,016,515 | \$208,589 | \$868,854 | \$5,519,487 | \$948,372 | \$1,286,071 | | \$9,847,886 |
| Dist B | | \$414,890 | \$2,449,995 | \$3,947,047 | \$2,732,255 | \$50,517 | \$707,605 | | \$10,302,310 |
| DIST C | | \$693,394 | \$1,160,997 | \$1,159,146 | \$4,980,683 | | \$825,003 | | \$8,819,225 |
| Dist D | | \$7,400,924 | \$2,946,357 | \$2,746,817 | \$2,470,265 | | \$7,127 | | \$15,571,489 |
| Dist E | | \$0 | \$2,497,249 | \$693,145 | | | | | \$3,190,394 |
| Dist F | | \$9,058,178 | \$1,086,315 | \$1,465,156 | \$4,282,408 | | | | \$15,892,057 |
| DIST G | | \$3,481,416 | \$6,741,132 | \$1,973,333 | \$4,222,955 | | \$12,177 | | \$16,431,014 |
| DIST H | | \$1,224,343 | \$340,700 | \$1,048,547 | \$9,976,996 | \$90,072 | \$591,959 | | \$13,272,617 |
| DIST I | | \$1,971,703 | \$1,245,133 | \$1,597,816 | \$9,001,232 | | \$7,678 | | \$13,823,561 |
| DIST J | | \$10,946,113 | \$8,846,569 | \$1,063,854 | \$228,268 | | | | \$21,084,804 |
| DIST K | | \$13,504 | \$892,011 | \$1,222,796 | \$5,379,332 | | | | \$7,507,643 |
| Non Council District | | \$6,873,339 | \$13,024,630 | \$13,423,526 | \$19,853,072 | \$3,897,374 | \$798,522 | | \$57,870,463 |
| Other | \$42,324 | \$2,051 | \$190,267 | \$259,729 | \$12,154,946 | | | \$11,318,379 | \$23,967,696 |
| Grand Total | \$42,324 | \$43,096,369 | \$41,629,944 | \$31,469,766 | \$80,801,900 | \$4,986,335 | \$4,236,141 | \$11,318,379 | \$217,581,158 |

| Council District | Number of Certified firms | Number of Certified Firms | Percentage | Council District | Female | Male | Grand Total |
|----------------------|------------------------------|------------------------------|------------|----------------------|--------------|---------------|---------------|
| | With Contracts | | Dist A | \$1,031,091 | \$8,816,795 | \$9,847,886 | |
| Dist A | 213 | 46 | 21.6 % | DIST B | \$4,401,763 | \$5,900,547 | \$10,302,310 |
| Dist B | 144 | 26 | 18.1 % | DIST C | \$2,003,323 | \$6,815,902 | \$8,819,225 |
| Dist C | 236 | 36 | 15.3 % | Dist D | \$4,106,301 | \$11,465,189 | \$15,571,489 |
| Dist D | 155 | 25 | 16.1 % | Dist E | \$2,154,164 | \$1,036,230 | \$3,190,394 |
| Dist E | 55 | 9 | 16.4 % | Dist F | \$2,222,674 | \$13,669,383 | \$15,892,057 |
| Dist F | 128 | 28 | 21.9 % | Dist G | \$8,129,437 | \$8,301,577 | \$16,431,014 |
| Dist G | 193 | 32 | 16.6 % | DIST H | \$1,920,048 | \$11,352,569 | \$13,272,617 |
| Dist H | 105 | 36 | 34.3 % | DIST I | \$1,597,816 | \$12,225,745 | \$13,823,561 |
| Dist I | 141 | 32 | 22.7 % | Dist J | \$3,920,725 | \$17,164,078 | \$21,084,804 |
| Dist J | 134 | 33 | 24.6 % | DIST K | \$1,801,814 | \$5,705,828 | \$7,507,643 |
| Dist K | 132 | 23 | 17.4 % | Non Council District | \$17,693,873 | \$40,176,590 | \$57,870,463 |
| Non Council District | 1409 | 204 | 14.5 % | Other | | | \$23,925,372 |
| Grand Total | 3045 | 530 | 17.4 % | Grand Total | \$51,105,470 | \$142,630,433 | \$217,538,834 |





Historically Underutilized Businesses

Bids must be solicited from at least two Historically Underutilized Businesses (HUBs) certified by the Office of Business Opportunity before any expenditure of more than \$3,000 but less than \$50,000 are made. This policy does not apply to Purchasing Cards (Pcard) transactions.

In FY2017, a total of \$20,559,916 was awarded on applicable procurements between \$3K - \$50K. From this amount \$2,478,607 was awarded to firms certified by OBO, amounting to a utilization of 12.06%.

| | А | В | C=A/B | |
|---------|--------------|-----------|--------------|--|
| | | Number of | | |
| | Amount | Vendors | Percentage % | |
| Hub | \$2,478,607 | 84 | 12.06% | |
| Not Hub | \$18,081,309 | 672 | 87.94% | |
| Total | \$20,559,916 | 756 | 100.00% | |





FY2017 Awarded Contracts with DBE Certified Firms

The United States Department of Transportation requires recipients who receive more than \$250,000 in federal funds to establish a Disadvantaged Business Enterprise Plan and set participation goals on all federally-assisted projects as well as setting a triennial goal. On October 23, 2013, the Houston City Council approved a DBE Triennial Goal for the Houston Airport System of 29% for the participation of Disadvantaged Business Enterprises and 3.7% goal for the race/gender neutral component on all Houston Airport System contracts; funded (wholly or in part) by the U.S. Department of Transportation. While this goal is effective October 1, 2013 through September 30, 2016, the effect of the higher goals will be fully realized over time.

Year to date in FY2017, DBE Certified Firms were utilized on a total of 9 contracts. The total amount awarded to these From that amount, DBE Certified firms were awarded \$9,189,843 for a combined participation of 13.8 %.

| | A | B C=A+B | | D=B/C | |
|-----------------------|-------------------|---------------|-------------------------|----------|--|
| Contract Type | Non DBE Amount | DBE Amount | Total Amount Awarded | DBE % | |
| Construction | \$57,363,926 | \$9,166,180 | \$66,530,105 | 13.8 % | |
| Professional Services | \$17,838 | \$23,663 | \$41,501 | 57.0 % | |
| Goods & Services | \$0 | \$0 | \$0 | 0.0 % | |
| Total | \$57,381,763 | \$9,189,843 | \$66,571,606 | 13.8 % | |
| Exempt Contracts | \$0 | \$0 | \$0 | 0.0 % | |
| Waiver Contracts | \$0 | \$0 | \$0 | 0.0 % | |
| Non-Goal Oriented | \$0 | \$0 | \$0 | 0.0 % | |
| Grand Total | \$57,381,763 | \$9,189,843 | \$66,571,606 | 13.8 % | |

FY2017 Awards on DBE Contracts

Details of FY2017 Awards on DBE Contracts

| Department | Goals | Num of Contract | Total Amount |
|-------------|-------|-----------------|--------------|
| GSD | 12.0% | 1 | \$3,188,000 |
| GSD | 15.0% | 1 | \$41,500 |
| HAS | 21.0% | 1 | \$1,643,358 |
| HAS | 21.0% | 1 | \$10,951,013 |
| HAS | 25.0% | 1 | \$1 |
| HAS | 25.0% | 1 | \$1 |
| HAS | 25.0% | 1 | \$1 |
| PWE | 7.0% | 1 | \$33,598,583 |
| PWE | 9.0% | 1 | \$17,149,150 |
| Grand Total | | 9 | \$66,571,606 |

FY2017 DBE Awards on DBE Contracts by Ethnicity

| | Asian | Black | Caucasian Women | Hispanic | Native American | Non-minority Male | Total |
|-----------------|-------------|-------------|--------------------|-------------|-----------------|----------------------|-------------|
| Count of Amount | 10 | 11 | 15 | 17 | 1 | 1 | 55 |
| Sum of Amount | \$2,220,104 | \$1,568,811 | \$555,517 | \$3,455,609 | \$1,382,754 | \$7,048 | \$9,189,843 |
| Percentage | 24.2% | 17.1% | 6.0% | 37.6% | 15.0% | 0.1% | 100.0 % |

* These Contracts were not included in the overall MWSBE Awards Summary for this Report.





Educate. Connect. Grow.

Produced by: Katrina Williams, OBO Systems and Data Analysis Manager

Co-Produced by: Carlecia D. Wright, OBO Director Marsha E. Murray, OBO Deputy Director Morris Scott, OBO Contract Compliance Division Manager Lakesha Runnels, OBO Administrative Associate



