CITY OF HOUSTON

BUSINESS OPPORTUNITY

Minority, Women, and Small Business Enterprise Awards Report FY2018 July 01, 2017 - June 30, 2018






Table of Contents	
MWSBE Awards Summary	3-5
Citywide Summary	
Citywide Dollars Awarded	6
Year to Date Participation Citywide	6
Citywide MWSBE Awards by Certification Type	7
Citywide MWSBE Awards by Vendor Type	7
Citywide MWSBE Awards by Ethnicity and Contract Type	7
Citywide MWSBE Awards by Ethnicity Citywide MWSBE Awards by Industry Type	7 8
Utilization of Certified Vendors by Industry Type	8
Citywide Awards by Department	9
MWSBE Awards by Department	
Administration Departments	
Administration and Regulatory Affairs	11
Finance	12
Houston Information Technology Services	13
Human Resources	14
Legal	15
Mayor's Office	16
Strategic Procurement Division	17
Development and Maintenance Departments	
Fleet Management Department	18
General Services Department	19
Houston Airport System Planning Department	20 21
Public Works and Engineering	21
Solid Waste Management Department	23
Human and Cultural Services	24
Department of Neighborhoods	24
Houston Health Department Housing & Community Development Department	25 26
Houston Parks and Recreation Department	20
Houston Public Library	28
Public Safety Departments	20
Houston Emergency Center Houston Fire Department	29 30
Houston Police Department	30
Municipal Courts Department	32
Appendices	
APPENDIX A: Citywide Exempt and Waiver Contracts	33-47
APPENDIX B: Contracts by Council District	48
APPENDIX C: Historically Underutilized Business (HUB)	49
APPENDIX D: Disadvantaged Business Enterprise (DBE) Contracts	50





Background

In furtherance of the City of Houston's commitment to ensure the success of minority, women-owned, and small business enterprises (MWSBEs), the Office of Business Opportunity (OBO) is charged with creating a competitive and diverse business environment in the City of Houston by promoting the growth and success of these historically underutilized businesses, through their meaningful participation in the government procurement process. This progress is measured, in part, by monitoring the extent of these groups' participation on City contracts.

In compliance with Chapter 15, Article V of the City Code of Ordinances, this report details the progress city departments have made towards attaining the utilization goals established for the City's MWSBE program. In addition, for the purpose of reporting the awards to certified firms on all city-related contracts, this report includes the dollars amounts awarded to certified Disadvantaged Business Enterprises (DBE) who participate in United States Department of Transportation funded contracts (listed separately in Appendix C).

MWSBE Awards Summary

In FY2018, the City of Houston awarded a total of \$1,622,043,211 to firms on construction, professional services, and goods & services agreements, with \$388,831,990 awarded to certified minority, women, and small, business enterprises (MWSBE) firms. Of that, \$100,871,724 were exempt contracts, \$274,595,219 were contracts with waivers, and \$12,622,903 were non-goal oriented contracts. Therefore the total dollar amount awarded on goal-oriented contracts only was \$1,233,953,365, of which \$360,896,585 was awarded to certified MWSBE firms, yielding an average utilization rate of 29.2 %

On analyzing participation of MWSBE firms on **goal-oriented** contracts by **ethnicity**, Hispanic-owned businesses received the largest share-\$126,025,499 or 34.9 % of the total amount awarded to certified firms. Black-owned businesses came in second, \$101,311,453 award or 28.1 %of dollars awarded. Asian-owned firms came in third with \$54,802,466 or 15.2 %. Caucasian Women- owned firms were fourth with \$38,219,232 or 10.6 %. Other-owned firms were fifth with \$28,516,371 or 7.9 %. Non-minority Male-owned firms were six with \$8,494,404 or 2.4 %. Awards to certified firms each on these contracts totaled 2428 with the following breakdown: Black - 723, Hispanic - 588, Caucasian Women - 452, Asian - 448, Non-minority Male - 151, Other - 36.

When analyzed by **industry**, MWSBE certified firms on **goal-oriented** construction contracts were awarded \$182,351,603, which is 29.3 % of the total amount of \$621,644,519 awarded in all city-related construction projects. \$114,078,855 or 48.8 % of all professional services contracts awarded citywide, totaling \$233,603,262, went to certified firms. A total of \$64,466,127 was awarded to certified firms on goods & services projects, which is 17.0 % of the \$378,705,583 awarded to all goods & services projects citywide.

Summary of Exempt and Contracts with Waivers

As stated above, \$100,871,724 were contracts exempt from a goal for reasons such as grant and state funds. The remaining \$274,595,219 include contracts that are subject for approval by OBO for a goal waiver due to sole source, non-divisibility, interlocal agreements, cooperative purchasing agreements, DIR, HGAC, no certified firms available, etc. Please see Appendix A for more details.





Certification Types

Minority Business Enterprise (MBE) certification applies to firms owned and operated by minorities. MBE goals may be applied to any locally funded contract type.

Women Business Enterprise (WBE) certification applies to firms owned and operated by females. As of July 1, 2013, pursuant to amendments to Chapter 15, Article V of the City Code of Ordinances, WBEs have been reinstated on construction contracts, therefore, WBE goals are now applied to any locally funded contract types.

Small Business Enterprise (SBE) certification is race and gender neutral, and applies only to eligible firms in the construction industry. SBEs can be used, up to 4%, to meet contract specific subcontracting MWBE goals on construction related contracts.

Persons with Disabilities Business Enterprise (PDBE) certification applies to eligible firms owned and operated by a disabled veteran or individuals with an existing medically determined physical or mental impairment of a chronic or permanent character. PDBE utilization may be used to augment citywide goals set by City Council. Most PDBEs have multiple certification types. At the time that a contract is awarded, the prime contractor determines which certification type will be utilized. In most cases, PDBEs are utilized as an MBE or SBE.

Disadvantaged Business Enterprise (DBE) certification is a federal certification and applies to firms owned and operated by economically disadvantaged individuals. DBE goals apply only to U.S. Department of Transportation contracts that receive Federal financial assistance.

Goal Oriented Contracts

There are three types of goal-oriented contract and non-contract projects: construction, professional services and purchase of goods & services. These projects are goal-oriented, which requires MWSBE utilization. The following are the types of goal-oriented contracts and their annual citywide goals set by City Council.

Construction contracts are related to construction projects above \$1M. The citywide goal for construction contracts is 34%.

Professional Services contracts (also known as Regulated contracts) require a professional license e.g. architect, engineer, attorney, or accountant etc. The citywide goal for professional services contracts is 24%.

Goods & Services^{*} contracts provide for the supply of goods and non-personal or nonprofessional services above \$100K. The citywide goal for goods & services contracts is 11%.

The following are subcategories under goods & services contracts. These are non goal-oriented contract types and do not have citywide goals set by City Council. Note: the utilization of certified vendors on purchase orders and Pcards augments the citywide goal achievement percentage. Purchase orders and Pcard purchases are included in the "goods & services total" in this report.

- Purchase orders: direct orders for various purchases made from vendors.
- PCard purchases: direct purchases from vendors using City of Houston purchasing cards





Contracts with Waivers^{**} are contracts that don't have a goal per Chapter 15, Article V, Section 15-83, these contracts must be reviewed and approved by the Office of Business Opportunity (OBO). The following reflect the most frequent circumstances under which OBO may approve a request to waive a contract goal:

- **Emergency Contracts** A public or administrative emergency exists which requires the goods or services being procured to be provided with unusual immediacy.
- **Specialized Contract** If goods and services being procured are specialized, technical or of a unique nature as to require the contracting department to select its contractor without application of a goal.
- Economic Burden or Risk If requiring a goal would impose an unwarranted economic burden or risk on the City or unduly delay acquisition of the goods or services, or is not in the best interest of the City.
- No MWSBEs available There are no MWSBEs available in the market to perform the work required in the contract or who possess the specialized license or certification required to do the work.
- Interlocal Agreements/Cooperative Purchasing Agreements/DIR/HGAC These are agreements the City enters into with other governmental entities in the interest of cooperatively sharing resources for their mutual benefit.
- Non Divisible The contract cannot be divided to include the use of subcontractors.
- Sole Source Contracts awarded to meet a need that can only be supplied from a firm that provides specialized and/or unique products or services.
- Direct shipment Contracts where the goods are directly shipped to the customer.

* As per the recommendation of Strategic Purchasing Division, 'Purchasing' Contracts will be referred to as 'Goods & Services'. The Report has been edited to reflect this change.

**Departments are required to request a 0% goal from OBO, however, in some cases a department has requested a 0% goal directly from City Council.

<u>Non Goal-Oriented Contracts</u> – Construction contracts \$1,000,000 or less and Goods & Services contracts \$100,000 or less. These are contracts that do not require certified firms or a review from the Office of Business Opportunity.





Citywide Dollars Awarded

	Α	В	C=A+B	D=B/C
Contract Type	Non MWSBE Amount	MWSBE Amount	Total Amount Awarded	MWSBE %
Construction	\$439,292,916	\$182,351,603	\$621,644,519	29.3 %
Professional Services	\$119,524,407	\$114,078,855	\$233,603,262	48.8 %
Goods & Services	\$314,239,456	\$64,466,127	\$378,705,583	17.0 %
Total	\$873,056,779	\$360,896,585	\$1,233,953,365	29.2 %
Exempt Contracts	\$95,003,054	\$5,868,670	\$100,871,724	5.8 %
Waiver Contracts	\$257,244,177	\$17,351,042	\$274,595,219	6.3 %
Non-Goal Oriented	\$7,907,210	\$4,715,693	\$12,622,903	37.4 %
Grand Total	\$1,233,211,220	\$388,831,990	\$1,622,043,211	24.0 %

A. Non MWSBE Amount-Dollars awarded to non-certified firms on contract and non-contract projects. Non-certified prime contractors and non-certified subcontractors

are both utilized on projects, therefore this category includes prime and subcontractors.

B. MWSBE Amount - Dollars awarded to certified MWSBE firms on contract and non-contract projects. Certified MWSBEs can serve as both prime and subcontractors, therefore prime and subcontractors are both included in this category.

C. Total Amount Awarded - Total contract and non-contract dollars awarded to certified and non-certified firms.

D. MWSBE % - Percentage of the amount awarded to certified firms compared to the total amount awarded to certified and non-certified firms.

July 2017 - June 2018 **Contract Area** Total **MWSBE** % Construction - MBE \$96,405,369 15.5 % Construction - MWBE \$40,167,763 6.5 % Construction - SBE \$11,398,795 1.8 % Construction - WBE \$28,290,556 4.6 % Construction - Other \$6,089,119 1.0 % **Construction Total** \$621,644,519 \$182,351,603 29.3 % Professional Services - MBE \$50,918,104 21.8 % Professional Services - MWBE \$47,272,925 20.2 % Professional Services - WBE \$1,631,526 0.7 % Professional Services - Other \$14,256,301 6.1 % **Professional Services Total** \$233,603,262 \$114,078,855 48.8 % Goods & Services - MBE \$11.148.900 3.2 % Goods & Services - MWBE \$29,341,759 8.4 % Goods & Services - WBE \$1,952,258 0.6 % Goods & Services - Other \$18,196,693 5.2 % Total Goods & Services Contracts \$351,051,751 \$60,639,610 17.3 % Purchase Orders \$27,653,832 \$3,826,517 13.8 % PCARD NaN \$378,705,583 17.0 % Goods & Services Total \$64,466,127 **Total without Exempt Purchases** \$1,233,953,365 \$360,896,585 29.2 % Exempt Contracts \$100,871,724 \$5,868,670 5.8 % Waiver Contracts \$274,595,219 \$17,351,042 6.3 % Non-Goal Oriented \$12,622,903 \$4,715,693 37.4 % **Total with Exempt Purchases** \$1,622,043,211 \$388,831,990 24.0 %

FY2018 Participation Citywide

1. Beginning FY2014, contracts with DBEs were tracked separately - See Appendix C for more details

2. MWBE certification type was introduced to represent subcontractors whose use as an MBE or WBE was undetermined at the time the contract was awarded.

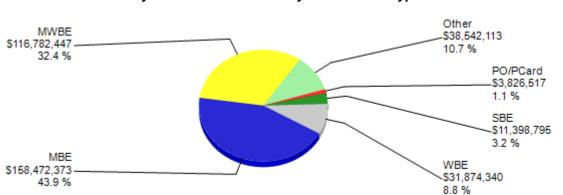
 Purchase orders and Pcards have multiple certification types which do not require a designation at the time of purchase. 4

Beginning FY2015, contracts exempt from a goal were further categorized into Exempt Contracts and Contracts with waivers.

"Other" represents firms whose certification details were undetermined. 5.







Citywide MWSBE Awards by Certification Type

* PO/Pcards do not require that certification type be designated at the time of purchase

Citywide MWSBE Awards by Vendor Type

		Α	В	C=A/Grand Total
Vendor Type	Non MWSBE	MWSBE	Total Award	Percent (%)
Prime	\$829,898,479	\$106,293,962	\$936,192,441	8.6 %
SubContract	\$19,330,985	\$250,776,106	\$270,107,092	20.3 %
PO/PCard	\$23,827,315	\$3,826,517	\$27,653,832	0.3 %
Grand Total	\$873,056,779	\$360,896,585	\$1,233,953,365	29.2 %

* PO/Pcards do not require the vendor type designated.

Citywide MWSBE Awards by Ethnicity and Contract Type

Contract Type	Asian	Black	Caucasian Women	Hispanic	Native American	Non-minority Male	Other	Total
Construction	\$27,646,286	\$35,031,788	\$22,660,837	\$80,379,173	\$3,406,124	\$7,138,275	\$6,089,119	\$182,351,603
Professional Services	\$17,875,194	\$41,994,584	\$7,284,232	\$40,620,369	\$28,175		\$6,276,301	\$114,078,855
Goods & Services	\$9,280,986	\$24,285,081	\$8,274,163	\$5,025,957	\$92,861	\$1,356,129	\$16,150,950	\$64,466,127
Grand Total	\$54,802,466	\$101,311,453	\$38,219,232	\$126,025,499	\$3,527,161	\$8,494,404	\$28,516,371	\$360,896,585

Citywide MWSBE Awards by Ethnicity

	Asian	Black	Caucasian Women	Hispanic	Native American	Non-minority Male	Other	Total
Count of Amount	448	723	452	588	30	151	36	2428
Sum of Amount	\$54,802,466	\$101,311,453	\$38,219,232	\$126,025,499	\$3,527,161	\$8,494,404	\$28,516,371	\$360,896,585
Percentage	15.2%	28.1%	10.6%	34.9%	1.0%	2.4%	7.9%	100.0 %

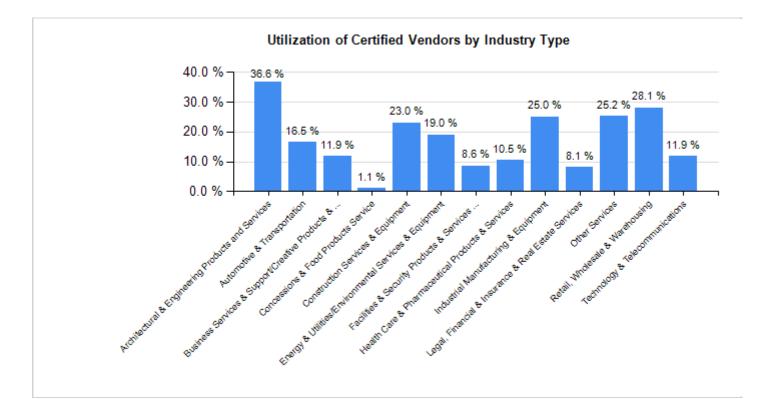




Citywide Summary FY2018 Jul 01, 2017 - Jun 30, 2018

	Α	В	C = B/A	D	E=D/B
Industry Type	Number of Certified Firms	Number of Certified Firms Used	Percentage of Utilization	Amount	Average per Vendor
Architectural & Engineering Products and Services	268	98	36.6 %	\$66,267,428	\$676,198
Automotive & Transportation	158	26	16.5 %	\$5,120,866	\$196,956
Business Services & Support/Creative Products & Services	573	68	11.9 %	\$23,278,826	\$342,336
Concessions & Food Products Service	94	1	1.1 %	\$405,835	\$405,835
Construction Services & Equipment	988	227	23.0 %	\$128,686,625	\$566,901
Energy & Utilities/Environmental Services & Equipment	126	24	19.0 %	\$3,274,679	\$136,445
Facilities & Security Products & Services (Janitorial/Security/HVAC)	324	28	8.6 %	\$8,800,515	\$314,304
Health Care & Pharmaceutical Products & Services	86	9	10.5 %	\$541,339	\$60,149
Industrial Manufacturing & Equipment	60	15	25.0 %	\$6,065,810	\$404,387
Legal, Financial & Insurance & Real Estate Services	173	14	8.1 %	\$1,988,415	\$142,030
Other Services	147	37	25.2 %	\$46,395,185	\$1,253,924
Retail, Wholesale & Warehousing	160	45	28.1 %	\$37,836,363	\$840,808
Technology & Telecommunications	202	24	11.9 %	\$32,234,700	\$1,343,112
Grand Total	3359	616	18.3 %	\$360,896,585	\$585,871

Citywide MWSBE Awards by Industry Type







Citywide Summary FY2018 Jul 01, 2017 - Jun 30, 2018

	F12018 M	WSBE Awards	в ру рер	artment -			
	Non MWSBE		Μ	IWSBE	Total Award		
		A		В		C=A+B	D=B/C
Department/Division ²	Count	Amount	Count	Amount	Count	Total	Current Percentage
Administration and Regulatory Affairs	65	\$409,497	9	\$38,355	74	\$447,852	8.6 %
City Controller's Office*	23	\$181,988			23	\$181,988	
City Council *	4	\$37,985			4	\$37,985	
City of Houston *	13	\$89,880			13	\$89,880	
Department of Neighborhoods	10	\$69,512	4	\$20,340	14	\$89,852	22.6 %
Finance Department	19	\$48,489,279	17	\$12,764,785	36	\$61,254,064	20.8 %
Fleet Management Department	575	\$9,234,896	54	\$7,111,169	629	\$16,346,065	43.5 %
General Services Department	98	\$37,917,897	124	\$19,062,700	222	\$56,980,598	33.5 %
Houston Health Department	213	\$2,292,968	46	\$1,729,975	259	\$4,022,943	43.0 %
Housing and Community Development Department	145	\$34,059,268	63	\$13,584,917	208	\$47,644,185	28.5 %
Houston Airport System	551	\$54,676,596	244	\$24,437,378	795	\$79,113,975	30.9 %
Houston Emergency Center	5	\$91,517	1	\$2,885	6	\$94,402	3.1 %
Houston Fire Department	204	\$1,575,073	37	\$197,811	241	\$1,772,885	11.2 %
Houston Information Technology Services	29	\$8,576,961	22	\$47,101,367	51	\$55,678,328	84.6 %
Houston Parks and Recreation Department	266	\$6,468,206	18	\$827,064	284	\$7,295,271	11.3 %
Houston Police Department	269	\$4,032,760	33	\$1,461,398	302	\$5,494,158	26.6 %
Houston Public Library	216	\$1,526,947	42	\$146,374	258	\$1,673,321	8.7 %
Human Resources	82	\$3,269,303	27	\$1,661,383	109	\$4,930,686	33.7 %
Legal Department	38	\$1,955,176	5	\$534,390	43	\$2,489,566	21.5 %
Mayor's Office	48	\$1,278,463	7	\$159,969	55	\$1,438,432	11.1 %
Municipal Courts Department	60	\$193,384	2	\$878	62	\$194,262	0.5 %
Office of Business Opportunity *			2	\$3,100	2	\$3,100	100.0 %
Planning and Development Department	9	\$421,860	2	\$139,335	11	\$561,195	24.8 %
Public Works and Engineering	1,449	\$511,360,796	1,571	\$200,620,613	3,020	\$711,981,409	28.2 %
Solid Waste Management Department	103	\$97,640,133	73	\$18,425,609	176	\$116,065,742	15.9 %
Strategic Procurement Division	15	\$47,206,432	25	\$10,864,790	40	\$58,071,222	18.7 %
Total	4,509	\$873,056,779	2,428	\$360,896,585	6,937	\$1,233,953,365	29.2%

* Departments denoted with an asterisk only include expenditures for purchase orders and Pcards, which are not goal-oriented and do not require certified firms on each purchase. However, certified firms that were utilized on purchase orders and Pcards are counted toward the goods & services goal.

(1) Excludes Exempt and non goal-oriented contracts

(2) The amounts for strategic Purchasing and City of Houston reflect contracts and non-contracts processed for multiple departments and cannot be applied to the certified vendor awards for one department only.

(3) Finance Department figures include General Government transactions as well.





Table of Contents

MWSBE Awards by Department

Administration Departments	
Administration and Regulatory Affairs	11
Finance	12
Houston Information Technology Services	13
Human Resources	14
Legal	15
Mayor's Office	16
Strategic Procurement Division	17
Development and Maintenance Departments	
Fleet Management Department	18
General Services Department	19
Houston Airport System	20
Planning Department	21
Public Works and Engineering	22
Solid Waste Management Department	23
Human and Cultural Services	
Department of Neighborhoods	24
Houston Health Department	25
Housing & Community Development Department	26
Houston Parks and Recreation Department	27
Houston Public Library	28
Public Safety Departments	
Houston Emergency Center	29
Houston Fire Department	30
Houston Police Department	31
Municipal Courts Department	32



Administration and Regulatory Affairs

Details by Department

7/1/2017-6/30/2018

The Administration and Regulatory Affairs Department (ARA) provides efficient and logical solutions to administrative and regulatory challenges. The department oversees Parking, Operations/3-1-1, Payroll, Administrative Services, BARC (the City's Animal Shelter and Adoption Facility), Transportation and Insurance Management.

In FY2018, ARA awarded \$41,735,449, of which \$38,355 was awarded to certified firms, accounting for 0.1 % utilization over all awards. However from this amount, \$41,287,597 was either exempt from MWBE goals, granted a waiver, or non goal-oriented. From the remaining \$447,852, the department registered 8.6 % utilization by awarding a total of \$38,355 to certified firms.

Dollars Awarded	
-----------------	--

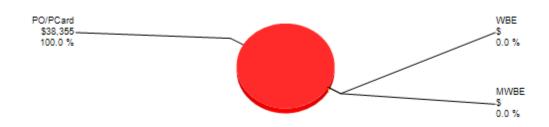
	А	В	C=A+B	D=B/C
Contract Type	Non MWSBE Amount	MWSBE Amount	Total Amount Awarded	MWSBE %
Construction	\$0	\$0	\$0	0.0 %
Professional Services	\$0	\$0	\$0	0.0 %
Goods & Services	\$409,497	\$38,355	\$447,852	8.6 %
Total	\$409,497	\$38,355	\$447,852	8.6 %
Exempt Contracts	\$5,729,167	\$0	\$5,729,167	0.0 %
Waiver Contracts	\$35,558,430	\$0	\$35,558,430	0.0 %
Non-Goal Oriented	\$0	\$0	\$0	0.0 %
Grand Total	\$41,697,095	\$38,355	\$41,735,449	0.1 %

FY2018 MWSBE Awards by Vendor Type

		Α	В	C=A/Grand Total
Vendor Type	Non MWSBE	MWSBE	Total Award	Percent (%)
Prime		\$0	\$0	0.0 %
SubContract		\$0	\$0	0.0 %
PO/PCard	\$409,497	\$38,355	\$447,852	8.6 %
Total Award	\$409,497	\$38,355	\$447,852	8.6 %

* PO/Pcards do not require the vendor type designated.





* PO/Pcards do not require that certification type be designated at the time of purchase

FY2018 MWSBE Awards by Ethnicity

	Black	Caucasian Women	Hispanic	Total
Count of Amount	3	5	1	9
Sum of Amount	\$27,258	\$5,497	\$5,600	\$38,355
Percentage	71.1%	14.3%	14.6%	100.0 %



Finance Department

Details by Department

7/1/2017-6/30/2018

The Finance Department's (FIN) mission is to safeguard the fiscal integrity of the City, and enable City stakeholders to do the same. The department's responsibilities are distributed among the Director's Office, Administrative Office of City Council, Financial Planning and Analysis, Financial Reporting and Operations, Performance Improvement, Strategic Purchasing, and Treasury and Capital Management. General Government (GG) transactions are included in the summary. GG transactions are citywide expenditures, primarily in the form of purchase orders and Pcards.

In FY2018, FIN awarded \$61,254,064, of which \$12,764,785 was awarded to certified firms, accounting for 20.8 % utilization over all awards. However from this amount, \$0 was either exempt from MWBE goals, granted a waiver, or non goal-oriented. From the remaining \$61,254,064, the department registered 20.8 % utilization by awarding a total of \$12,764,785 to certified firms.

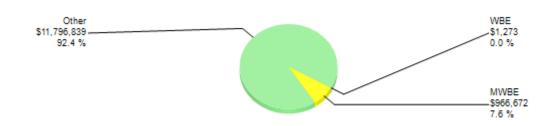
	Dollar	s Awarded		
	А	В	C=A+B	D=B/C
Contract Type	Non MWSBE Amount	MWSBE Amount	Total Amount Awarded	MWSBE %
Construction	\$0	\$0	\$0	0.0 %
Professional Services	\$24,434,000	\$7,716,000	\$32,150,000	24.0 %
Goods & Services Total	\$24,044,209	\$5,048,785	\$29,092,994	17.4 %
Goods & Services Total (GG)	\$11,070	\$0	\$11,070	0.0 %
Total	\$48,489,279	\$12,764,785	\$61,254,064	20.8 %
Exempt Contracts	\$0	\$0	\$0	0.0 %
Waiver Contracts	\$0	\$0	\$0	0.0 %
Non-Goal Oriented	\$0	\$0	\$0	0.0 %
Grand Total	\$48,489,279	\$12,764,785	\$61,254,064	20.8 %

FY2018 MWSBE Awards by Vendor Type

		Α	В	C=A/Grand Total
Vendor Type	Non MWSBE	MWSBE	Total Award	Percent (%)
Prime	\$48,439,300		\$48,439,300	0.0 %
SubContract		\$12,764,785	\$12,764,785	20.8 %
PO/PCard	\$49,979		\$49,979	0.0 %
Total Award	\$48,489,279	\$12,764,785	\$61,254,064	20.8 %

* PO/Pcards do not require the vendor type designated.

Awards by Certification Type



* PO/Pcards do not require that certification type be designated at the time of purchase

FY2018 MWSBE Awards by Ethnicity

	Asian	Black	Caucasian Women	Other	Total
Count of Amount	2	10	4	1	17
Sum of Amount	\$141,536	\$8,505,136	\$955,095	\$3,163,017	\$12,764,785
Percentage	1.1%	66.6%	7.5%	24.8%	100.0 %



7/1/2017-6/30/2018

The Houston Information Technology Services Department (HITS) primarily focuses on IT governance, the building of customer service centric relationships/partnerships, and operational efficiency. The department's projects includes the Radio Replacement Project, replacing the existing infrastructure with a state-of-the-art system to enhance reliability and efficiency. HITS also manages the City's SAP ERP organization and the Customer Service Center (CSC), which is a single point of contact for all City users to direct questions and report problems regarding IT services.

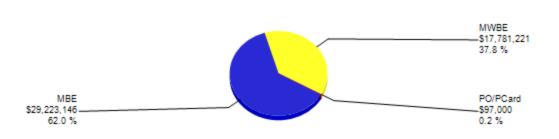
In FY2018, HITS awarded \$77,174,141, of which \$48,495,156 was awarded to certified firms, accounting for 62.8 % utilization over all awards. However from this amount, \$21,495,813 was either exempt from MWBE goals, granted a waiver, or non goal-oriented. From the remaining \$55,678,328, the department registered 84.6 % utilization by awarding a total of \$47,101,367 to certified firms.

Dollars Awarded					
	А	В	C=A+B	D=B/C	
Contract Type	Non MWSBE Amount	MWSBE Amount	Total Amount Awarded	MWSBE %	
Construction	\$0	\$0	\$0	0.0 %	
Professional Services	\$7,174,342	\$46,868,899	\$54,043,241	86.7 %	
Goods & Services	\$1,402,619	\$232,468	\$1,635,087	14.2 %	
Total	\$8,576,961	\$47,101,367	\$55,678,328	84.6 %	
Exempt Contracts	\$352,251	\$0	\$352,251	0.0 %	
Waiver Contracts	\$19,749,773	\$1,393,789	\$21,143,562	6.6 %	
Non-Goal Oriented	\$0	\$0	\$0	0.0 %	
Grand Total	\$28,678,985	\$48,495,156	\$77,174,141	62.8 %	

FY2018 MWSBE Awards by Vendor Type

		Α	В	C=A/Grand Total
Vendor Type	Non MWSBE	MWSBE	Total Award	Percent (%)
Prime	\$8,270,404	\$29,223,146	\$37,493,550	52.5 %
SubContract	\$0	\$17,781,221	\$17,781,221	31.9 %
PO/PCard	\$306,557	\$97,000	\$403,557	0.2 %
Total Award	\$8,576,961	\$47,101,367	\$55,678,328	84.6 %

* PO/Pcards do not require the vendor type designated.



Awards by Certification Type

* PO/Pcards do not require that certification type be designated at the time of purchase

FY2018 MWSBE Awards by Ethnicity

	Asian	Black	Caucasian Women	Hispanic	Total
Count of Amount	9	7	1	5	22
Sum of Amount	\$49,500	\$17,015,483	\$47,500	\$29,988,884	\$47,101,367
Percentage	0.1%	36.1%	0.1%	63.7%	100.0 %



Human Resources

Details by Department

7/1/2017-6/30/2018

The Human Resources Department (HR) is committed to the recruitment, retention and development of a highly diverse workforce, serving more than 21,000 city employees across 25 city departments. HR manages services for Safety and Risk Management, Workers' Compensation, Benefits Administration, Talent Management, Strategic Planning and Citywide Corporate Training.

In FY2018, HR awarded \$5,253,502, of which \$1,661,383 was awarded to certified firms, accounting for 31.6 % utilization over all awards. However from this amount, \$322,816 was either exempt from MWBE goals, granted a waiver, or non goal-oriented. From the remaining \$4,930,686, the department registered 33.7 % utilization by awarding a total of \$1,661,383 to certified firms.

Dollars Awarded					
	А	В	C=A+B	D=B/C	
Contract Type	Non MWSBE Amount	MWSBE Amount	Total Amount Awarded	MWSBE %	
Construction	\$0	\$0	\$0	0.0 %	
Professional Services	\$1,690,607	\$1,461,679	\$3,152,286	46.4 %	
Goods & Services	\$1,578,695	\$199,704	\$1,778,400	11.2 %	
Total	\$3,269,303	\$1,661,383	\$4,930,686	33.7 %	
Exempt Contracts	\$0	\$0	\$0	0.0 %	
Waiver Contracts	\$322,816	\$0	\$322,816	0.0 %	
Non-Goal Oriented	\$0	\$0	\$0	0.0 %	
Grand Total	\$3,592,118	\$1,661,383	\$5,253,502	31.6 %	

FY2018 MWSBE Awards by Vendor Type

		Α	В	C=A/Grand Total
Vendor Type	Non MWSBE	MWSBE	Total Award	Percent (%)
Prime	\$2,847,607	\$1,097,661	\$3,945,269	22.3 %
SubContract		\$507,017	\$507,017	10.3 %
PO/PCard	\$421,695	\$56,704	\$478,400	1.2 %
Total Award	\$3,269,303	\$1,661,383	\$4,930,686	33.7 %

* PO/Pcards do not require the vendor type designated.

Awards by Certification Type



* PO/Pcards do not require that certification type be designated at the time of purchase

FY2018 MWSBE Awards by Ethnicity

	Asian	Black	Caucasian Women	Hispanic	Total
Count of Amount	1	11	10	5	27
Sum of Amount	\$445	\$400,258	\$37,281	\$1,223,399	\$1,661,383
Percentage	0.0%	24.1%	2.2%	73.6%	100.0 %

Legal Department

Details by Department

7/1/2017-6/30/2018

The Legal Department (LGL) strives to provide the highest quality municipal legal services to the City, its elected and appointed officials, and its employees in the most efficient manner feasible.

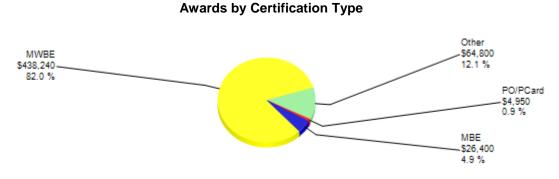
In FY2018, LGL awarded \$4,555,409, of which \$534,390 was awarded to certified firms, accounting for 11.7 % utilization over all awards. However from this amount, \$2,065,844 was either exempt from MWBE goals, granted a waiver, or non goal-oriented. From the remaining \$2,489,566, the department registered 21.5 % utilization by awarding a total of \$534,390 to certified firms.

Dollars Awarded					
	А	В	C=A+B	D=B/C	
Contract Type	Non MWSBE Amount	MWSBE Amount	Total Amount Awarded	MWSBE %	
Construction	\$0	\$0	\$0	0.0 %	
Professional Services	\$1,742,560	\$529,440	\$2,272,000	23.3 %	
Goods & Services	\$212,616	\$4,950	\$217,566	2.3 %	
Total	\$1,955,176	\$534,390	\$2,489,566	21.5 %	
Exempt Contracts	\$93,350	\$0	\$93,350	0.0 %	
Waiver Contracts	\$1,890,493	\$0	\$1,890,493	0.0 %	
Non-Goal Oriented	\$82,000	\$0	\$82,000	0.0 %	
Grand Total	\$4,021,020	\$534,390	\$4,555,409	11.7 %	

FY2018 MWSBE Awards by Vendor Type

		Α	В	C=A/Grand Total
Vendor Type	Non MWSBE	MWSBE	Total Award	Percent (%)
Prime	\$1,677,760		\$1,677,760	0.0 %
SubContract	\$64,800	\$529,440	\$594,240	21.3 %
PO/PCard	\$212,616	\$4,950	\$217,566	0.2 %
Total Award	\$1,955,176	\$534,390	\$2,489,566	21.5 %

* PO/Pcards do not require the vendor type designated.



* PO/Pcards do not require that certification type be designated at the time of purchase

FY2018 MWSBE Awards by Ethnicity

	Black	Hispanic	Other	Total
Count of Amount	3	1	1	5
Sum of Amount	\$443,190	\$26,400	\$64,800	\$534,390
Percentage	82.9%	4.9%	12.1%	100.0 %



Mayor's Office

Details by Department

7/1/2017-6/30/2018

The Mayor's Office (MYR) is responsible for the general management of the City and for seeing that laws and ordinances are enforced. Divisions of the Mayor's Office include, but are not limited to, CitizensNet, Crime Victims Assistance, Cultural Affairs, Economic Development, Green Houston, HTV (Municipal Channel), Intergovernmental Relations, International Trade and Development, Public Safety and Homeland Security, and Special Events.

In FY2018, MYR awarded \$14,065,363, of which \$167,969 was awarded to certified firms, accounting for 1.2 % utilization over all awards. However from this amount, \$12,626,931 was either exempt from MWBE goals, granted a waiver, or non goal-oriented. From the remaining \$1,438,432, the department registered 11.1 % utilization by awarding a total of \$159,969 to certified firms.

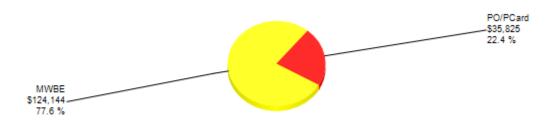
Dollars Awarded						
	А	В	C=A+B	D=B/C		
Contract Type	Non MWSBE Amount	MWSBE Amount	Total Amount Awarded	MWSBE %		
Construction	\$0	\$0	\$0	0.0 %		
Professional Services	\$633,705	\$124,144	\$757,848	16.4 %		
Goods & Services	\$644,758	\$35,825	\$680,583	5.3 %		
Total	\$1,278,463	\$159,969	\$1,438,432	11.1 %		
Exempt Contracts	\$2,078,450	\$0	\$2,078,450	0.0 %		
Waiver Contracts	\$10,452,981	\$8,000	\$10,460,981	0.1 %		
Non-Goal Oriented	\$87,500	\$0	\$87,500	0.0 %		
Grand Total	\$13,897,394	\$167,969	\$14,065,363	1.2 %		

FY2018 MWSBE Awards by Vendor Type

		Α	В	C=A/Grand Total
Vendor Type	Non MWSBE	MWSBE	Total Award	Percent (%)
Prime	\$633,705		\$633,705	0.0 %
SubContract		\$124,144	\$124,144	8.6 %
PO/PCard	\$644,758	\$35,825	\$680,583	2.5 %
Total Award	\$1,278,463	\$159,969	\$1,438,432	11.1 %

* PO/Pcards do not require the vendor type designated.





* PO/Pcards do not require that certification type be designated at the time of purchase

FY2018 MWSBE Awards by Ethnicity

	Asian	Black	Total
Count of Amount	1	6	7
Sum of Amount	\$60,000	\$99,969	\$159,969
Percentage	37.5%	62.5%	100.0 %



7/1/2017-6/30/2018

The Strategic Procurement Division (SPD) falls under the operational direction of the Finance Department. The division manages and facilitates procurement services, overseeing all aspects of the procurement process, and is a guide for potential and current suppliers doing business with the City. Amongst other responsibilities, the division also works with City departments to renew their contracts/develop new contracts, as well as work with them to prepare Requests for Proposals (RFPs).

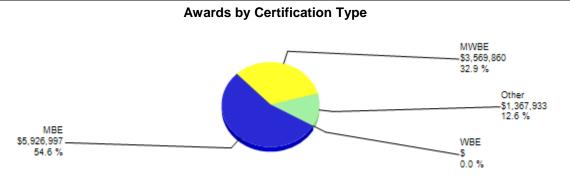
In FY2018, SPD awarded \$116,338,354, of which \$12,056,475 was awarded to certified firms, accounting for 10.4 % utilization over all awards. However from this amount, \$58,267,132 was either exempt from MWBE goals, granted a waiver, or non goal-oriented. From the remaining \$58,071,222, the department registered 18.7 % utilization by awarding a total of \$10,864,790 to certified firms.

Dollars Awarded В C=A+B D=B/C А Non MWSBE MWSBE MWSBE Total Amount **Contract Type** Amount Amount Awarded % \$0 Construction \$0 \$0 0.0 % Professional Services \$0 \$0 \$0 0.0 % Goods & Services \$47,206,432 \$10,864,790 \$58,071,222 18.7 % Total \$47,206,432 \$10,864,790 \$58,071,222 18.7 % Exempt Contracts \$517,265 \$0 \$517,265 0.0 % Waiver Contracts \$56,558,182 \$1,191,685 \$57,749,867 2.1 % Non-Goal Oriented \$0 \$0 \$0 0.0 % Grand Total \$104,281,879 \$12,056,475 \$116,338,354 10.4 %

FY2018 MWSBE Awards by Vendor Type

		Α	В	C=A/Grand Total
Vendor Type	Non MWSBE	MWSBE	Total Award	Percent (%)
Prime	\$46,064,492	\$5,806,420	\$51,870,912	10.0 %
SubContract	\$1,141,940	\$5,058,370	\$6,200,309	8.7 %
Total Award	\$47,206,432	\$10,864,790	\$58,071,222	18.7 %

* PO/Pcards do not require the vendor type designated.



* PO/Pcards do not require that certification type be designated at the time of purchase

FY2018 MWSBE Awards by Ethnicity

	Asian	Black	Caucasian Women	Hispanic	Other	Total
Count of Amount	3	7	6	7	2	25
Sum of Amount	\$5,806,420	\$1,217,157	\$848,636	\$1,624,644	\$1,367,933	\$10,864,790
Percentage	53.4%	11.2%	7.8%	15.0%	12.6%	100.0 %

Fleet Management Department

Details by Department

7/1/2017-6/30/2018

The mission of the Fleet Management Department (FMD) is to maximize the use and value of the City's vehicle assets. The department partners with other City departments to provide quality services and reliable, safe, and environmentally-efficient vehicles in a cost-effective and transparent manner.

In FY2018, FMD awarded \$92,282,161, of which \$11,209,993 was awarded to certified firms, accounting for 12.1 % utilization over all awards. However from this amount, \$75,936,097 was either exempt from MWBE goals, granted a waiver, or non goal-oriented. From the remaining \$16,346,065, the department registered 43.5 % utilization by awarding a total of \$7,111,169 to certified firms.

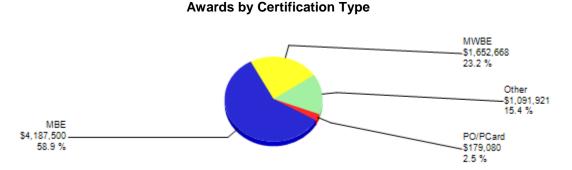
Dellana Arrendad

Dollars Awarded							
	А	В	C=A+B	D=B/C			
Contract Type	Non MWSBE Amount	MWSBE Amount	Total Amount Awarded	MWSBE %			
Construction	\$0	\$0	\$0	0.0 %			
Professional Services	\$0	\$0	\$0	0.0 %			
Goods & Services	\$9,234,896	\$7,111,169	\$16,346,065	43.5 %			
Total	\$9,234,896	\$7,111,169	\$16,346,065	43.5 %			
Exempt Contracts	\$17,986,731	\$0	\$17,986,731	0.0 %			
Waiver Contracts	\$53,743,895	\$4,098,824	\$57,842,719	7.1 %			
Non-Goal Oriented	\$106,646	\$0	\$106,646	0.0 %			
Grand Total	\$81,072,168	\$11,209,993	\$92,282,161	12.1 %			

FY2018 MWSBE Awards by Vendor Type

		Α	В	C=A/Grand Total
Vendor Type	Non MWSBE	MWSBE	Total Award	Percent (%)
Prime	\$7,704,401	\$5,279,421	\$12,983,822	32.3 %
SubContract		\$1,652,668	\$1,652,668	10.1 %
PO/PCard	\$1,530,495	\$179,080	\$1,709,575	1.1 %
Total Award	\$9,234,896	\$7,111,169	\$16,346,065	43.5 %

* PO/Pcards do not require the vendor type designated.



* PO/Pcards do not require that certification type be designated at the time of purchase

FY2018 MWSBE Awards by Ethnicity

	Asian	Black	Caucasian Women	Hispanic	Non-minority Male	Total
Count of Amount	6	8	13	12	15	54
Sum of Amount	\$669,505	\$4,261,335	\$151,253	\$915,242	\$1,113,833	\$7,111,169
Percentage	9.4%	59.9%	2.1%	12.9%	15.7%	100.0 %

General Services Department

Details by Department

7/1/2017-6/30/2018

The General Services Department (GSD) was established in the year 2000 to construct and maintain the City's building portfolio, and providing a comprehensive suite of services to over 300 facilities; representing 7.7 million square feet of occupied space. GSD assists in identifying the appropriate real estate solutions and provides design and construction services for the development of a facility. Divisions include: Asset Management & Strategic Planning, Design & Construction, Financial & Energy Administrative Services, Property Management, and Security Management.

In FY2018, GSD awarded \$76,591,933, of which \$23,908,971 was awarded to certified firms, accounting for 31.2 % utilization over all awards. However from this amount, \$19,611,335 was either exempt from MWBE goals, granted a waiver, or non goal-oriented. From the remaining \$56,980,598, the department registered 33.5 % utilization by awarding a total of \$19,062,700 to certified firms.

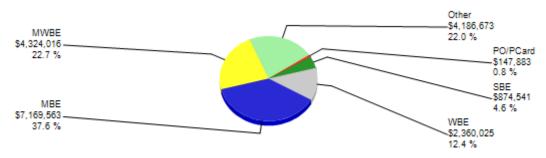
Dollars Awarded						
	А	В	C=A+B	D=B/C		
Contract Type	Non MWSBE Amount	MWSBE Amount	Total Amount Awarded	MWSBE %		
Construction	\$37,246,534	\$18,280,980	\$55,527,514	32.9 %		
Professional Services	\$145,234	\$627,217	\$772,451	81.2 %		
Goods & Services	\$526,129	\$154,504	\$680,633	22.7 %		
Total	\$37,917,897	\$19,062,700	\$56,980,598	33.5 %		
Exempt Contracts	\$4,974,971	\$626,509	\$5,601,479	11.2 %		
Waiver Contracts	\$8,084,258	\$2,777,385	\$10,861,643	25.6 %		
Non-Goal Oriented	\$1,705,836	\$1,442,377	\$3,148,213	45.8 %		
Grand Total	\$52,682,962	\$23,908,971	\$76,591,933	31.2 %		

FY2018 MWSBE Awards by Vendor Type

		Α	В	C=A/Grand Total
Vendor Type	Non MWSBE	MWSBE	Total Award	Percent (%)
Prime	\$37,405,436	\$2,550,969	\$39,956,405	4.5 %
SubContract	\$39,902	\$16,363,848	\$16,403,751	28.7 %
PO/PCard	\$472,559	\$147,883	\$620,442	0.3 %
Total Award	\$37,917,897	\$19,062,700	\$56,980,598	33.5 %

* PO/Pcards do not require the vendor type designated.





* PO/Pcards do not require that certification type be designated at the time of purchase

FY2018 MWSBE Awards by Ethnicity

	Asian	Black	Caucasian Women	Hispanic	Native American	Non-minority Male	Other	Total
Count of Amount	14	27	26	41	1	10	5	124
Sum of Amount	\$19,362	\$897,306	\$3,639,090	\$10,004,029	\$0	\$316,240	\$4,186,673	\$19,062,700
Percentage	0.1%	4.7%	19.1%	52.5%	0.0%	1.7%	22.0%	100.0 %



Houston Airport System

Details by Department

7/1/2017-6/30/2018

The Houston Airport System (HAS) ranks as one of the largest multi-airport systems in the world. The system consists of: George Bush Intercontinental Airport (IAH)—ranked as the 7th largest U.S. airport, William P. Hobby Airport (HOU), and Ellington Airport (EFD). The 3 airport system serves more than 50 million passengers annually.

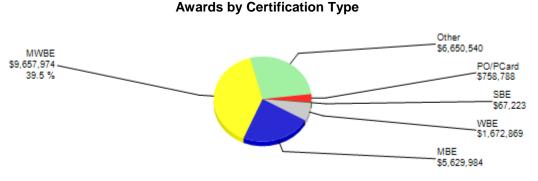
In FY2018, HAS awarded \$87,071,701, of which \$26,532,194 was awarded to certified firms, accounting for 30.5 % utilization over all awards. However from this amount, \$7,957,727 was either exempt from MWBE goals, granted a waiver, or non goal-oriented. From the remaining \$79,113,975, the department registered 30.9 % utilization by awarding a total of \$24,437,378 to certified firms.

	Dollars Awarded						
	А	В	C=A+B	D=B/C			
Contract Type	Non MWSBE Amount	MWSBE Amount	Total Amount Awarded	MWSBE %			
Construction	\$10,121,968	\$3,774,310	\$13,896,278	27.2 %			
Professional Services	\$15,000,475	\$10,859,925	\$25,860,400	42.0 %			
Goods & Services	\$29,554,153	\$9,803,143	\$39,357,297	24.9 %			
Total	\$54,676,596	\$24,437,378	\$79,113,975	30.9 %			
Exempt Contracts	\$565,061	\$80,516	\$645,577	12.5 %			
Waiver Contracts	\$5,046,838	\$2,014,300	\$7,061,138	28.5 %			
Non-Goal Oriented	\$251,012	\$0	\$251,012	0.0 %			
Grand Total	\$60,539,508	\$26,532,194	\$87,071,701	30.5 %			

FY2018 MWSBE Awards by Vendor Type

		Α	В	C=A/Grand Total
Vendor Type	Non MWSBE	MWSBE	Total Award	Percent (%)
Prime	\$51,460,011	\$4,678,340	\$56,138,351	5.9 %
SubContract	\$0	\$19,000,251	\$19,000,251	24.0 %
PO/PCard	\$3,216,585	\$758,788	\$3,975,372	1.0 %
Total Award	\$54,676,596	\$24,437,378	\$79,113,975	30.9 %

* PO/Pcards do not require the vendor type designated.



* PO/Pcards do not require that certification type be designated at the time of purchase

FY2018 MWSBE Awards by Ethnicity

	Asian	Black	Caucasian Women	Hispanic	Native American	Non-minority Male	Other	Total
Count of Amount	9	88	70	42	1	32	2	244
Sum of Amount	\$40,076	\$7,508,645	\$7,325,504	\$1,996,509	\$1,135,607	\$80,498	\$6,350,540	\$24,437,378
Percentage	0.2%	30.7%	30.0%	8.2%	4.6%	0.3%	26.0%	100.0 %

Planning and Development Department

Details by Department

7/1/2017-6/30/2018

The Planning and Development Department's (P&D) mission is to work to ensure that Houston remains a vibrant and sustainable city, by partnering with decision makers and the community to balance a spectrum of needs and interests while addressing the dynamics of growth and change.

In FY2018, PD awarded \$561,195, of which \$139,335 was awarded to certified firms, accounting for 24.8 % utilization over all awards. However from this amount, \$0 was either exempt from MWBE goals, granted a waiver, or non goal-oriented. From the remaining \$561,195, the department registered 24.8 % utilization by awarding a total of \$139,335 to certified firms.

Dellana Arriandad


	Dollars Awarded								
	A B		C=A+B	D=B/C					
Contract Type	Non MWSBE MWSBE Amount Amount		Total Amount Awarded	MWSBE %					
Construction	\$0	\$0	\$0	0.0 %					
Professional Services	\$325,115	\$139,335	\$464,450	30.0 %					
Goods & Services	\$96,745	\$0	\$96,745	0.0 %					
Total	\$421,860	\$139,335	\$561,195	24.8 %					
Exempt Contracts	\$0	\$0	\$0	0.0 %					
Waiver Contracts	\$0	\$0	\$0	0.0 %					
Non-Goal Oriented	\$0	\$0	\$0	0.0 %					
Grand Total	\$421,860	\$139,335	\$561,195	24.8 %					

FY2018 MWSBE Awards by Vendor Type

		Α	В	C=A/Grand Total
Vendor Type	Non MWSBE	MWSBE	Total Award	Percent (%)
Prime	\$325,115		\$325,115	0.0 %
SubContract		\$139,335	\$139,335	24.8 %
PO/PCard	\$96,745		\$96,745	0.0 %
Total Award	\$421,860	\$139,335	\$561,195	24.8 %

* PO/Pcards do not require the vendor type designated.





* PO/Pcards do not require that certification type be designated at the time of purchase

FY2018 MWSBE Awards by Ethnicity

	Asian	Black	Total
Count of Amount	1	1	2
Sum of Amount	\$102,179	\$37,156	\$139,335
Percentage	73.3%	26.7%	100.0 %



Public Works and Engineering

Details by Department

7/1/2017-6/30/2018

The Public Works and Engineering (PWE) department is tasked with providing the range of services integral to maintaining the City's infrastructure. Administration, planning, maintenance, construction management and technical engineering all fall under the umbrella of the department's responsibilities, including distribution of billions of gallons of water, and maintenance of over 16,000 miles of streets.

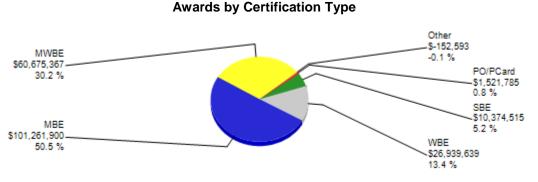
In FY2018, PWE awarded \$767,998,954, of which \$208,243,216 was awarded to certified firms, accounting for 27.1 % utilization over all awards. However from this amount, \$56,017,545 was either exempt from MWBE goals, granted a waiver, or non goal-oriented. From the remaining \$711,981,409, the department registered 28.2 % utilization by awarding a total of \$200,620,613 to certified firms.

Dollars Awarded							
	А	В	C=A+B	D=B/C			
Contract Type	Non MWSBE Amount	MWSBE Amount	Total Amount Awarded	MWSBE %			
Construction	\$376,847,623	\$157,066,241	\$533,913,864	29.4 %			
Professional Services	\$40,664,522	\$32,831,398	\$73,495,920	44.7 %			
Goods & Services	\$93,848,651	\$10,722,974	\$104,571,625	10.3 %			
Total	\$511,360,796	\$200,620,613	\$711,981,409	28.2 %			
Exempt Contracts	\$13,681,877	\$1,717,620	\$15,399,497	11.2 %			
Waiver Contracts	\$30,226,052	\$2,631,667	\$32,857,719	8.0 %			
Non-Goal Oriented	\$4,487,013	\$3,273,316	\$7,760,329	42.2 %			
Grand Total	\$559,755,739	\$208,243,216	\$767,998,954	27.1 %			

FY2018 MWSBE Awards by Vendor Type

		Α	В	C=A/Grand Total
Vendor Type	Non MWSBE	MWSBE	Total Award	Percent (%)
Prime	\$489,426,574	\$54,504,137	\$543,930,712	7.7 %
SubContract	\$14,962,872	\$144,594,690	\$159,557,562	20.3 %
PO/PCard	\$6,971,350	\$1,521,785	\$8,493,136	0.2 %
Total Award	\$511,360,796	\$200,620,613	\$711,981,409	28.2 %

* PO/Pcards do not require the vendor type designated.



* PO/Pcards do not require that certification type be designated at the time of purchase

FY2018 MWSBE Awards by Ethnicity

	Asian	Black	Caucasian Women	Hispanic	Native American	Non-minority Male	Other	Total
Count of Amount	345	433	261	401	28	93	10	1571
Sum of Amount	\$42,221,619	\$46,709,277	\$23,532,687	\$78,934,235	\$2,391,554	\$6,983,833	(\$152,593)	\$200,620,613
Percentage	21.0%	23.3%	11.7%	39.3%	1.2%	3.5%	-0.1%	100.0 %

7/1/2017-6/30/2018

The Solid Waste Management Department (SWMD) provides solid waste services to Houstonians through the collection, disposal, and recycling of discarded material in an efficient and environmentally cost effective manner. The department is responsible for solid waste services to over 423,000 households (of which 376,820 homes are directly serviced by the department).

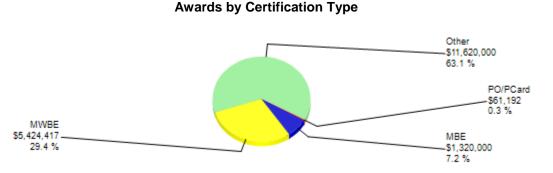
In FY2018, SWD awarded \$155,747,759, of which \$24,722,295 was awarded to certified firms, accounting for 15.9 % utilization over all awards. However from this amount, \$39,682,017 was either exempt from MWBE goals, granted a waiver, or non goal-oriented. From the remaining \$116,065,742, the department registered 15.9 % utilization by awarding a total of \$18,425,609 to certified firms.

Dollars Awarded							
	А	В	C=A+B	D=B/C			
Contract Type	Non MWSBE Amount	MWSBE Amount	Total Amount Awarded	MWSBE %			
Construction	\$0	\$0	\$0	0.0 %			
Professional Services	\$10,680,000	\$1,320,000	\$12,000,000	11.0 %			
Goods & Services	\$86,960,133	\$17,105,609	\$104,065,742	16.4 %			
Total	\$97,640,133	\$18,425,609	\$116,065,742	15.9 %			
Exempt Contracts	\$28,756,551	\$3,372,426	\$32,128,977	10.5 %			
Waiver Contracts	\$4,628,780	\$2,924,260	\$7,553,040	38.7 %			
Non-Goal Oriented	\$0	\$0	\$0	0.0 %			
Grand Total	\$131,025,464	\$24,722,295	\$155,747,759	15.9 %			

FY2018 MWSBE Awards by Vendor Type

		Α	В	C=A/Grand Total
Vendor Type	Non MWSBE	MWSBE	Total Award	Percent (%)
Prime	\$97,264,994		\$97,264,994	0.0 %
SubContract	\$0	\$18,364,417	\$18,364,417	15.8 %
PO/PCard	\$375,139	\$61,192	\$436,331	0.1 %
Total Award	\$97,640,133	\$18,425,609	\$116,065,742	15.9 %

* PO/Pcards do not require the vendor type designated.



* PO/Pcards do not require that certification type be designated at the time of purchase

FY2018 MWSBE Awards by Ethnicity

	Asian	Black	Caucasian Women	Hispanic	Other	Total
Count of Amount	14	34	8	15	2	73
Sum of Amount	\$409,296	\$6,378,197	\$16,264	\$1,853	\$11,620,000	\$18,425,609
Percentage	2.2%	34.6%	0.1%	0.0%	63.1%	100.0 %

Department of Neighborhoods

Details by Department

7/1/2017-6/30/2018

Established in 2011, the Department of Neighborhoods (DON) serves as a centralized source of services and resources for residents. Through its seven divisions, the department provides citizen assistance, gang prevention outreach, inspections and the reduction of blight and substandard residential property, signs code enforcement and programs focusing on education, the concerns of people with disabilities, international communities and volunteerism. The department works in collaboration with other City departments and community partners to improve neighborhoods and help make Houston a better place to live.

In FY2018, DON awarded \$89,852, of which \$20,340 was awarded to certified firms, accounting for 22.6 % utilization over all awards. However from this amount, \$0 was either exempt from MWBE goals, granted a waiver, or non goal-oriented. From the remaining \$89,852, the department registered 22.6 % utilization by awarding a total of \$20,340 to certified firms.

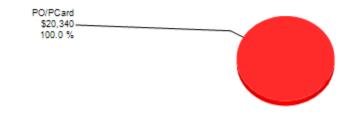
	А	В	C=A+B	D=B/C
Contract Type	Non MWSBE Amount	MWSBE Amount	Total Amount Awarded	MWSBE %
Construction	\$0	\$0	\$0	0.0 %
Professional Services	\$0	\$0	\$0	0.0 %
Goods & Services	\$69,512	\$20,340	\$89,852	22.6 %
Total	\$69,512	\$20,340	\$89,852	22.6 %
Exempt Contracts	\$0	\$0	\$0	0.0 %
Waiver Contracts	\$0	\$0	\$0	0.0 %
Non-Goal Oriented	\$0	\$0	\$0	0.0 %
Grand Total	\$69,512	\$20,340	\$89,852	22.6 %

FY2018 MWSBE Awards by Vendor Type

		Α	В	C=A/Grand Total
Vendor Type	Non MWSBE	MWSBE	Total Award	Percent (%)
PO/PCard	\$69,512	\$20,340	\$89,852	22.6 %
Total Award	\$69,512	\$20,340	\$89,852	22.6 %

* PO/Pcards do not require the vendor type designated.

Awards by Certification Type



* PO/Pcards do not require that certification type be designated at the time of purchase

Percentage

FY2018 MWSBE Awards by Ethnicity Black Total Count of Amount 4 4 Sum of Amount \$20,340 \$20,340

100.0%

100.0 %



7/1/2017-6/30/2018

The Houston Health Department (HHD) provides traditional public health services and seeks to use innovative methods to meet the community's present and future needs. The department conducts numerous projects, one of which is the AIM project, whereby HHD employees go door-to-door in selected neighborhoods performing assessments, linking residents to services and providing immediate follow-up. The department also partners with nonprofit health centers and hospital district primary care clinics to enhance access to services for residents and improve the City's health profile.

In FY2018, HHD awarded \$11,218,352, of which \$1,729,975 was awarded to certified firms, accounting for 15.4 % utilization over all awards. However from this amount, \$7,195,410 was either exempt from MWBE goals, granted a waiver, or non goal-oriented. From the remaining \$4,022,943, the department registered 43.0 % utilization by awarding a total of \$1,729,975 to certified firms.

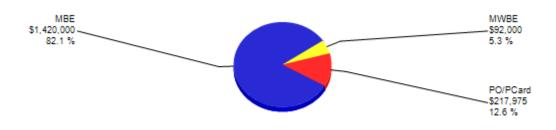
Dollars Awarded						
	А	В	C=A+B	D=B/C		
Contract Type	Non MWSBE MWSBE Amount Amount		Total Amount Awarded	MWSBE %		
Construction	\$0	\$0	\$0	0.0 %		
Professional Services	\$0	\$1,500,000	\$1,500,000	100.0 %		
Goods & Services	\$2,292,968	\$229,975	\$2,522,943	9.1 %		
Total	\$2,292,968	\$1,729,975	\$4,022,943	43.0 %		
Exempt Contracts	\$995,647	\$0	\$995,647	0.0 %		
Waiver Contracts	\$6,121,279	\$0	\$6,121,279	0.0 %		
Non-Goal Oriented	\$78,483	\$0	\$78,483	0.0 %		
Grand Total	\$9,488,378	\$1,729,975	\$11,218,352	15.4 %		

FY2018 MWSBE Awards by Vendor Type

		Α	В	C=A/Grand Total
Vendor Type	Non MWSBE	MWSBE	Total Award	Percent (%)
Prime	\$505,059	\$1,420,000	\$1,925,059	35.3 %
SubContract		\$92,000	\$92,000	2.3 %
PO/PCard	\$1,787,909	\$217,975	\$2,005,884	5.4 %
Total Award	\$2,292,968	\$1,729,975	\$4,022,943	43.0 %

* PO/Pcards do not require the vendor type designated.





* PO/Pcards do not require that certification type be designated at the time of purchase

FY2018 MWSBE Awards by Ethnicity

	Asian	Black	Caucasian Women	Hispanic	Total
Count of Amount	13	11	14	8	46
Sum of Amount	\$70,883	\$1,438,799	\$147,154	\$73,138	\$1,729,975
Percentage	4.1%	83.2%	8.5%	4.2%	100.0 %



7/1/2017-6/30/2018

The City of Houston's Housing and Community Development Department (HCDD) provides the leadership and financing to make affordable housing and neighborhood revitalization happen in Houston. Currently, the Department administers over \$100 million dollars annually in various federal, state and local programs. From investing in neighborhood parks, multifamily communities and economic development, to providing firsttime homebuyer assistance and funds to serve the homeless, elderly and disabled — HCDD works to improve the quality of life for Houston's neighborhoods and families.

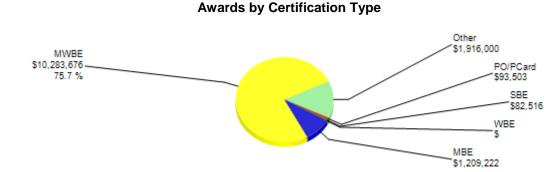
In FY2018, HCD awarded \$66,545,799, of which \$13,584,917 was awarded to certified firms, accounting for 20.4 % utilization over all awards. However from this amount, \$18,901,614 was either exempt from MWBE goals, granted a waiver, or non goal-oriented. From the remaining \$47,644,185, the department registered 28.5 % utilization by awarding a total of \$13,584,917 to certified firms.

Dollars Awarded					
	А	В	C=A+B	D=B/C	
Contract Type	Non MWSBE Amount	MWSBE Amount	Total Amount Awarded	MWSBE %	
Construction	\$15,076,791	\$3,230,072	\$18,306,863	17.6 %	
Professional Services	\$16,226,346	\$10,058,320	\$26,284,666	38.3 %	
Goods & Services	\$2,756,131	\$296,526	\$3,052,656	9.7 %	
Total	\$34,059,268	\$13,584,917	\$47,644,185	28.5 %	
Exempt Contracts	\$18,300,114	\$0	\$18,300,114	0.0 %	
Waiver Contracts	\$0	\$0	\$0	0.0 %	
Non-Goal Oriented	\$601,500	\$0	\$601,500	0.0 %	
Grand Total	\$52,960,882	\$13,584,917	\$66,545,799	20.4 %	

FY2018 MWSBE Awards by Vendor Type

		Α	В	C=A/Grand Total
Vendor Type	Non MWSBE	MWSBE	Total Award	Percent (%)
Prime	\$29,824,303	\$833,333	\$30,657,637	1.7 %
SubContract	\$3,121,471	\$12,658,081	\$15,779,552	26.6 %
PO/PCard	\$1,113,493	\$93,503	\$1,206,996	0.2 %
Total Award	\$34,059,268	\$13,584,917	\$47,644,185	28.5 %

* PO/Pcards do not require the vendor type designated.



* PO/Pcards do not require that certification type be designated at the time of purchase

FY2018 MWSBE Awards by Ethnicity

	Asian	Black	Caucasian Women	Hispanic	Non-minority Male	Other	Total
Count of Amount	6	21	8	14	1	13	63
Sum of Amount	\$4,826,381	\$5,619,182	\$409,877	\$813,477	\$0	\$1,916,000	\$13,584,917
Percentage	35.5%	41.4%	3.0%	6.0%	0.0%	14.1%	100.0 %



7/1/2017-6/30/2018

The Houston Parks and Recreation Department (HPARD) stewards & manages over 37,832 acres of parkland & greenspace for the City of Houston; develops & implements recreational programming for citizens of all abilities; maintains greenspace for the Houston Public Library and the Houston Health Department and manages all PRD facilities.

In FY2018, PRD awarded \$7,574,352, of which \$827,064 was awarded to certified firms, accounting for 10.9 % utilization over all awards. However from this amount, \$279,082 was either exempt from MWBE goals, granted a waiver, or non goal-oriented. From the remaining \$7,295,271, the department registered 11.3 % utilization by awarding a total of \$827,064 to certified firms.

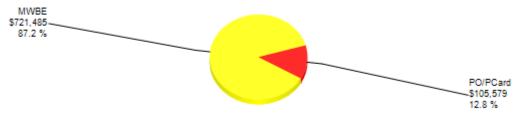
Dollars Awarded					
	А	В	C=A+B	D=B/C	
Contract Type	Non MWSBE Amount	MWSBE Amount	Total Amount Awarded	MWSBE %	
Construction	\$0	\$0	\$0	0.0 %	
Professional Services	\$0	\$0	\$0	0.0 %	
Goods & Services	\$6,468,206	\$827,064	\$7,295,271	11.3 %	
Total	\$6,468,206	\$827,064	\$7,295,271	11.3 %	
Exempt Contracts	\$180,000	\$0	\$180,000	0.0 %	
Waiver Contracts	\$99,082	\$0	\$99,082	0.0 %	
Non-Goal Oriented	\$0	\$0	\$0	0.0 %	
Grand Total	\$6,747,288	\$827,064	\$7,574,352	10.9 %	

FY2018 MWSBE Awards by Vendor Type

		Α	В	C=A/Grand Total
Vendor Type	Non MWSBE	MWSBE	Total Award	Percent (%)
Prime	\$4,557,795		\$4,557,795	0.0 %
SubContract		\$721,485	\$721,485	9.9 %
PO/PCard	\$1,910,411	\$105,579	\$2,015,991	1.4 %
Total Award	\$6,468,206	\$827,064	\$7,295,271	11.3 %

* PO/Pcards do not require the vendor type designated.





* PO/Pcards do not require that certification type be designated at the time of purchase

FY2018 MWSBE Awards by Ethnicity

	Asian	Black	Hispanic	Total
Count of Amount	6	5	7	18
Sum of Amount	\$47,593	\$531,366	\$248,105	\$827,064
Percentage	5.8%	64.2%	30.0%	100.0 %



Houston Public Library

Details by Department

7/1/2017-6/30/2018

The Houston Public Library (HPL) serves a population of 2.1 million over 634 square miles. HPL includes the Central Library, 3 Special Collection Libraries including the Houston Metropolitan Research Center, the Clayton Center for Genealogical Research, and the African-American Library at the Gregory School, 4 Regional Libraries, 31 Neighborhood Libraries, 4 Express Libraries, 1 Mobile express Library, and 1 Satellite Library.

In FY2018, HPL awarded \$5,431,321, of which \$146,374 was awarded to certified firms, accounting for 2.7 % utilization over all awards. However from this amount, \$3,758,000 was either exempt from MWBE goals, granted a waiver, or non goal-oriented. From the remaining \$1,673,321, the department registered 8.7 % utilization by awarding a total of \$146,374 to certified firms.

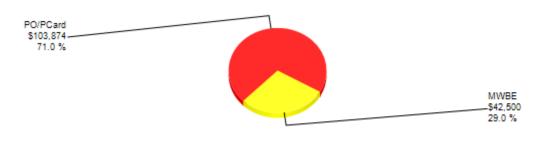
Dollars Awarded в C=A+B D=B/C А **Contract Type** Non MWSBE MWSBE **Total Amount** MWSBE Amount Amount Awarded Construction \$0 \$0 \$0 0.0 % Professional Services \$807,500 \$42,500 \$850,000 5.0 % Goods & Services \$103,874 \$823,321 12.6 % \$719,447 \$146,374 Total \$1,526,947 \$1,673,321 8.7 % Exempt Contracts \$133,000 \$0 \$133,000 0.0 % Waiver Contracts \$3,625,000 \$0 \$3,625,000 0.0 % Non-Goal Oriented \$0 \$0 \$0 0.0 % Grand Total 2.7 % \$5,284,947 \$146,374 \$5,431,321

FY2018 MWSBE Awards by Vendor Type

		Α	В	C=A/Grand Total
Vendor Type	Non MWSBE	MWSBE	Total Award	Percent (%)
Prime	\$807,500		\$807,500	0.0 %
SubContract		\$42,500	\$42,500	2.5 %
PO/PCard	\$719,447	\$103,874	\$823,321	6.2 %
Total Award	\$1,526,947	\$146,374	\$1,673,321	8.7 %

* PO/Pcards do not require the vendor type designated.

Awards by Certification Type



* PO/Pcards do not require that certification type be designated at the time of purchase

FY2018 MWSBE Awards by Ethnicity

	Asian	Black	Caucasian Women	Hispanic	Total
Count of Amount	11	13	4	14	42
Sum of Amount	\$25,828	\$45,996	\$7,971	\$66,579	\$146,374
Percentage	17.6%	31.4%	5.4%	45.5%	100.0 %



7/1/2017-6/30/2018

The development of the Houston Emergency Center (HEC) post 2003 has been instrumental in consolidating and streamlining the efforts of what were previously three separate emergency communication centers for Houston's 9-1-1. HEC provides 24/7 emergency services; the facility is equipped with state-of-the-art emergency communications technology, utilized by the center's 9-1-1 call takers and emergency dispatchers from the Houston Police and Fire Departments. The Center is integral to providing a common protocol for interagency transaction exchange between 9-1-1, Police, Fire, EMS and Emergency Management.

In FY2018, HEC awarded \$2,481,372, of which \$72,407 was awarded to certified firms, accounting for 2.9 % utilization over all awards. However from this amount, \$2,386,970 was either exempt from MWBE goals, granted a waiver, or non goal-oriented. From the remaining \$94,402, the department registered 3.1 % utilization by awarding a total of \$2,885 to certified firms.

Dollars Awarded

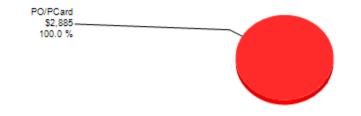
	А	В	C=A+B	D=B/C
Contract Type	Non MWSBE Amount	MWSBE Amount	Total Amount Awarded	MWSBE %
Construction	\$0	\$0	\$0	0.0 %
Professional Services	\$0	\$0	\$0	0.0 %
Goods & Services	\$91,517	\$2,885	\$94,402	3.1 %
Total	\$91,517	\$2,885	\$94,402	3.1 %
Exempt Contracts	\$136,088	\$0	\$136,088	0.0 %
Waiver Contracts	\$2,181,360	\$69,522	\$2,250,882	3.1 %
Non-Goal Oriented	\$0	\$0	\$0	0.0 %
Grand Total	\$2,408,966	\$72,407	\$2,481,372	2.9 %

FY2018 MWSBE Awards by Vendor Type

		Α	В	C=A/Grand Total
Vendor Type	Non MWSBE	MWSBE	Total Award	Percent (%)
PO/PCard	\$91,517	\$2,885	\$94,402	3.1 %
Total Award	\$91,517	\$2,885	\$94,402	3.1 %

* PO/Pcards do not require the vendor type designated.

Awards by Certification Type



* PO/Pcards do not require that certification type be designated at the time of purchase

FY2018 MWSBE Awards by Ethnicity Black Total ount of Amount 1 1

	Black	Total
Count of Amount	1	1
Sum of Amount	\$2,885	\$2,885
Percentage	100.0%	100.0 %

Houston Fire Department

Details by Department

7/1/2017-6/30/2018

The Houston Fire Department (HFD) is the third largest fire department in the United States and is responsible for preserving life and property to a population of more than 2 million in an area totaling 654 square miles. While the department provides crucial services such as prevention and enforcement, public education, pre-hospital emergency care and transportation, and fire control, their responsibilities are constantly evolving; hazardous materials removal, technical rescue, tactical medicine, swift water rescue, and social service calls are also services the department undertakes.

In FY2018, HFD awarded \$6,660,799, of which \$197,811 was awarded to certified firms, accounting for 3.0 % utilization over all awards. However from this amount, \$4,887,915 was either exempt from MWBE goals, granted a waiver, or non goal-oriented. From the remaining \$1,772,885, the department registered 11.2 % utilization by awarding a total of \$197,811 to certified firms.

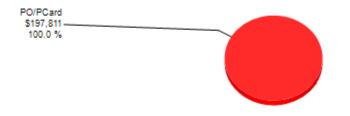
Dollars Awarded					
	А	В	C=A+B	D=B/C	
Contract Type	Non MWSBE Amount	MWSBE Amount	Total Amount Awarded	MWSBE %	
Construction	\$0	\$0	\$0	0.0 %	
Professional Services	\$0	\$0	\$0	0.0 %	
Goods & Services	\$1,575,073	\$197,811	\$1,772,885	11.2 %	
Total	\$1,575,073	\$197,811	\$1,772,885	11.2 %	
Exempt Contracts	\$228,000	\$0	\$228,000	0.0 %	
Waiver Contracts	\$4,659,915	\$0	\$4,659,915	0.0 %	
Non-Goal Oriented	\$0	\$0	\$0	0.0 %	
Grand Total	\$6,462,988	\$197,811	\$6,660,799	3.0 %	

FY2018 MWSBE Awards by Vendor Type

		Α	В	C=A/Grand Total
Vendor Type	Non MWSBE	MWSBE	Total Award	Percent (%)
Prime	\$495,000		\$495,000	0.0 %
PO/PCard	\$1,080,073	\$197,811	\$1,277,885	11.2 %
Total Award	\$1,575,073	\$197,811	\$1,772,885	11.2 %

* PO/Pcards do not require the vendor type designated.

Awards by Certification Type



* PO/Pcards do not require that certification type be designated at the time of purchase

FY2018 MWSBE Awards by Ethnicity

	Asian	Black	Caucasian Women	Hispanic	Total
Count of Amount	1	12	14	10	37
Sum of Amount	\$28,144	\$100,172	\$31,943	\$37,552	\$197,811
Percentage	14.2%	50.6%	16.1%	19.0%	100.0 %



Houston Police Department

Details by Department

7/1/2017-6/30/2018

Staffed with 5,248 sworn police officers and more than 1,287 civilian employees, the Houston Police Department (HPD) is the fifth largest police agency in the United States. The department's divisions include: Auto Theft, Robbery, Special Operations, and Vice.

In FY2018, HPD awarded \$20,904,162, of which \$1,774,608 was awarded to certified firms, accounting for 8.5 % utilization over all awards. However from this amount, \$15,410,003 was either exempt from MWBE goals, granted a waiver, or non goal-oriented. From the remaining \$5,494,158, the department registered 26.6 % utilization by awarding a total of \$1,461,398 to certified firms.

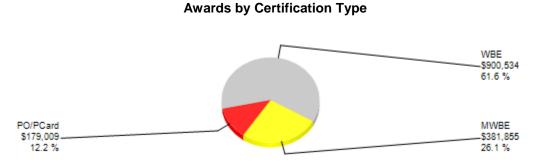
Dollars Awarded

	А	В	C=A+B	D=B/C
Contract Type	Non MWSBE Amount	MWSBE Amount	Total Amount Awarded	MWSBE %
Construction	\$0	\$0	\$0	0.0 %
Professional Services	\$0	\$0	\$0	0.0 %
Goods & Services	\$4,032,760	\$1,461,398	\$5,494,158	26.6 %
Total	\$4,032,760	\$1,461,398	\$5,494,158	26.6 %
Exempt Contracts	\$294,531	\$71,600	\$366,131	19.6 %
Waiver Contracts	\$14,295,044	\$241,610	\$14,536,654	1.7 %
Non-Goal Oriented	\$507,219	\$0	\$507,219	0.0 %
Grand Total	\$19,129,553	\$1,774,608	\$20,904,162	8.5 %

FY2018 MWSBE Awards by Vendor Type

		Α	В	C=A/Grand Total
Vendor Type	Non MWSBE	MWSBE	Total Award	Percent (%)
Prime	\$2,189,022	\$900,534	\$3,089,555	16.4 %
SubContract		\$381,855	\$381,855	7.0 %
PO/PCard	\$1,843,738	\$179,009	\$2,022,747	3.3 %
Total Award	\$4,032,760	\$1,461,398	\$5,494,158	26.6 %

* PO/Pcards do not require the vendor type designated.



* PO/Pcards do not require that certification type be designated at the time of purchase

FY2018 MWSBE Awards by Ethnicity

	Asian	Black	Caucasian Women	Hispanic	Total
Count of Amount	6	14	8	5	33
Sum of Amount	\$283,700	\$48,369	\$1,063,478	\$65,851	\$1,461,398
Percentage	19.4%	3.3%	72.8%	4.5%	100.0 %



Municipal Courts Department

Details by Department

7/1/2017-6/30/2018

The mission of the Municipal Courts Department (MCD) is to provide an accessible legal forum for individuals to have their court matters heard in a fair and efficient manner, while providing a high level of integrity, professionalism and customer service.

In FY2018, MCD awarded \$194,262, of which \$878 was awarded to certified firms, accounting for 0.5 % utilization over all awards. However from this amount, \$0 was either exempt from MWBE goals, granted a waiver, or non goal-oriented. From the remaining \$194,262, the department registered 0.5 % utilization by awarding a total of \$878 to certified firms.

Dollars Awarded


	А	В	C=A+B	D=B/C
Contract Type	Non MWSBE Amount	MWSBE Amount	Total Amount Awarded	MWSBE %
Construction	\$0	\$0	\$0	0.0 %
Professional Services	\$0	\$0	\$0	0.0 %
Goods & Services	\$193,384	\$878	\$194,262	0.5 %
Total	\$193,384	\$878	\$194,262	0.5 %
Exempt Contracts	\$0	\$0	\$0	0.0 %
Waiver Contracts	\$0	\$0	\$0	0.0 %
Non-Goal Oriented	\$0	\$0	\$0	0.0 %
Grand Total	\$193,384	\$878	\$194,262	0.5 %

FY2018 MWSBE Awards by Vendor Type

		Α	В	C=A/Grand Total
Vendor Type	Non MWSBE	MWSBE	Total Award	Percent (%)
PO/PCard	\$193,384	\$878	\$194,262	0.5 %
Total Award	\$193,384	\$878	\$194,262	0.5 %

* PO/Pcards do not require the vendor type designated.





* PO/Pcards do not require that certification type be designated at the time of purchase

		•
	Black	Total
Count of Amount	2	2
Sum of Amount	\$878	\$878
Percentage	100.0%	100.0 %

FY2018 MWSBE Awards by Ethnicity





FY2018 YTD Contracts Determined Exempt by Departments with Council Approval*

Dept	Justification	Contract Title	Amount
ARA	Interlocal Agreement	Employee Transit Fare Media	\$5,729,167
FMD	Unspecified	Purchase of two (2) 66,000-lb. GVWR heavy-duty cabs & chassis mounted with wrecker bodies through the Interlocal Agreement for Cooperative Purchasing with Houston-Galveston Area Council for the Fleet Management Department .S80-E26503H	\$641,880
FMD	Cooperative Purchasing Agreements	Purchase of two Refuse Trucks through Interlocal Agreement for Cooperative Purchasing with the Houston-Galveston Area Council for the Fleet management. E26474-H	\$330,773
FMD	Interlocal Agreement	Purchase of low emission diesel fuel, through an inter-local purchase with the Metropolitan Transit Authority of Harris County, Texas for the Fleet Management Department. S12-E26434	\$15,985,454
FMD	Pre-Award GFE	Vehicle Decals and Decal Materials for the Fleet Management Department. S40-S25762	\$1,028,624
GSD	Unspecified	Emergency Purchase Order for Disaster Recovery Activities due to Hurricane Harvey for Building Restoration, Construction and Electrical Services at multiple City of Houston facilities for the General Services Department. SPD-MLK-08312017-007	\$72,855
GSD	Emergency	Emergency Purchase Order Disaster Recovery Activities as a result of Hurricane Harvey to Repair Structural, Water and Mold Damage for the General Services Department. SPD-MLK-08302017-009	\$4,492,166
GSD	Emergency	Emergency Purchase Order for Disaster Recovery Activities due to Hurricane Harvey for Demolition and Decontamination Services. SPD-MLK-09212017-001	\$500,000
GSD	Emergency	Temporary Cooling Systems for the General Services Department S12-E26743	\$22,150
GSD	Participation at Prime Level	Professional Materials Engineering and Testing Services Laboratory Contracts	\$158,704
GSD	Sole Source	X-Ray Screening System Maintenance Services for the General Services Department.	\$344,605
GSD	Specialized	Task Order Contract for Professional Roofing Consultant Services to Building Envelope Consultants, LLC	\$11,000
HAS	Participation at Prime Level	Professional Testing Services	\$80,516
HAS	Sole Source	Support and Maintenance Agreement between the City of Houston and AMADEUS AIRPORT IT AMERICAS, INC for the Houston Airport System	\$235,061
HAS	Unspecified	Concession Agreement for Automated Teller Machine Services for the Houston Airport System - Revenue	\$0
HAS	Unspecified	Professional Service Contract for the Houston Airport System	\$330,000
HCD	Emergency	Management Agreement at 419 Emancipation Avenue for the operation of a shelter facility providing emergency housing for persons effected by Hurricane Harvey	\$696,790
HCD	Grant Funds	An ordinance authorizing the use \$130,000 in federal CDBG funds for a contract between the City of Houston and the Coalition for the Homeless of Houston and Harris County for strategic homeless planning activities.	\$130,000
HCD	Loan	Reconstruction of a office building at 4600 Main Street	\$1,500,000
HCD	Non-Divisible	Administration and Operation of an Emergency Rental Assistance Program, including supportive services , for low income person living with HIV/AIDS	\$80,000
HCD	Non-Divisible	Administration and Operation of an Emergency Rental Assistance Program, including supportive services, for low income persons living with HIV/AIDS	\$1,827,500
HCD	Non-Divisible	Administration and Operation of the City's Homeless Program	\$1,980,526
HCD	Non-Divisible	An Ordinance authorizing a contract between the City of Houston and Educational Programs Inspiring Communities, providing \$200,000 in CDBG funds for the H.E.A.R.T job training program for developmentally disabled adults	\$200,000



HCD	Non-Divisible	An Ordinance authorizing a contract between the City of Houston and Healthcare for the Homeless - Houston, providing \$145,000 in CDBG funds for Project Access a homeless transportation program	\$150,000
HCD	Non-Divisible	An Ordinance authorizing a contract between the City of Houston and Houston Area Community Services for rental assistance programs and operations (with supportive services) for individuals/families affected by HIV/AIDS	\$1,828,150
HCD	Non-Divisible	An Ordinance authorizing a contract between the City of Houston and Houston SRO Housing Corporation for administration and operation of a HOPWA community residence with supportive for individuals affected by HIV/AIDS	\$161,051
HCD	Non-Divisible	An Ordinance authorizing a contract between the City of Houston and SEARCH Homeless Services, providing \$118,487 in CDGB funds for the Resource Center and Mobile Outreach Program	\$802,370
HCD	Non-Divisible	An Ordinance authorizing a contract between the City of Houston and SEARCH Homeless Services, providing \$144,551 in HOPWA funds for a supportive services program offering childcare for homeless families affected by HIV/AIDS.	\$119,902
HCD	Non-Divisible	An Ordinance authorizing a contract for the operation and administration of a community residence and an emergency rental assistance program (with supportive services) for low-income individuals/families affected by HIV/AIDS	\$641,468
HCD	Non-Divisible	An Ordinance authorizing the execution of a contract between the City of Houston and Child Care Council of Greater Houston, providing \$410,000 in CDBG funds for the administration and operation of the City's Child Care Program	\$360,000
HCD	Non-Divisible	An Ordinance authorizing the execution of a contract between the City of Houston and Child Care Council of Greater Houston, providing \$410,000 in CDBG funds for the administration and operation of the City's Juvenile Delinquency Prevention Program	\$360,000
HCD	Non-Divisible	Authorizing a 2 year contract for the Operation and Maintenance of a Homeless Management Information System for the HOPWA Program	\$60,000
HCD	Non-Divisible	Authorizing a contract for the administration and operation of a HOPWA Supportive Services Program	\$215,000
HCD	Non-Divisible	Authorizing a contract to provide up \$728,374 in Housing Opportunities for Persons With AIDS Funds for the administration and operation of a SRO Community Residence and a Transitional Housing Facility, along with the provision of Supportive Services	\$897,150
HCD	Non-Divisible	Authorizing a contract to provide up to \$100,000.00 for the operation of a Homeless Services Program	\$100,000
HCD	Non-Divisible	Authorizing a contract to provide up to \$100,000.00 for the provision of Case Management Services to current emergency and transitional housing residents recovering from alcohol and/or substance abuse	\$100,000
HCD	Non-Divisible	Authorizing a contract to provide up to \$140,000 for the provision of supportive services in a Day Shelter Program	\$140,000
HCD	Non-Divisible	Authorizing a contract to provide up to \$150,000.00 for a Vocational/Educational Training Program Serving a Special Needs Population	\$150,000
HCD	Non-Divisible	Authorizing a contract to provide up to \$150,000.00 in Housing Opportunities for Person with AIDS Funds for Legal Supportive Services	\$150,000
HCD	Non-Divisible	Housing Opportunities for persons with AIDS Funds for the administration and operation of a Community Residence along with the provision of other supportive services.	\$367,975
HCD	Non-Divisible	Ordinance authorizing a contract with Catholic Charities of the Archdiocese of Galveston-Houston, providing \$982,627.80 in HOPWA funds for multiple rental assistance programs (with supportive services) for individuals/families affected by HIV/AIDS	\$995,167
HCD	Non-Divisible	Rapid Rehousing Case Management Intermediary	\$650,000
HCD	Non-Divisible	The Operation of a Supportive Services Program	\$175,000
HCD	Public Service Agreement	Administration and Operation of Care Hub and Outreach Services Program	\$133,883
HCD	Unspecified	Administration and Operation of Rapid Rehousing Financial Assistance Intermediary Program, including Tenant Based Rental Assistance and Housing Services.	\$2,398,137
HCD	Unspecified	Operation of the Rapid Rehousing Financial Assistance Intermediary Program	\$230,000
HCD	Unspecified	Rapid Rehousing Case Management Intermediary	\$700,045



	Emangene	Durchase of prepared mode to relief users to address disaster resources, activities due	¢126.000
HEC	Emergency	Purchase of prepared meals to relief workers to address disaster recovery activities due to Hurricane Harvey for the Office of Emergency Management. SPD-NJA-10102017-001	\$136,088
HFD	Cooperative Purchasing Agreements	Purchase Project Management Oversight for a Risk-based Inspection Model and Technology Enhancements Services for Houston Fire Department. S33-H26304	\$50,000
HFD	Pre-Award GFE	Emergency Medical Tracking System for the Houston Fire Department.	\$178,000
HHS	DIR Contract	Purchase of Information Technology Staff Augmentation Services through the Texas Department of Information Resource's for the Houston Health Department. S17-H26581	\$135,720
HHS	DIR Contract	Purchase of NWN Ncare Managed Services through the Texas Department of Information Resources (DIR) Go-Direct vendor NWN Corporation for the Houston Health Department (HHD).S17-H26579	\$70,624
HHS	Interlocal Agreement	Purchase Professional Logic Model Development and Implementation Services for the Houston Health Department. S12-E26553	\$57,103
HHS	Non-Divisible	An ordinance authorizing a contract between HDHHS and Easter Seals Greater Houston, Inc.	\$192,375
HHS	Non-Divisible	Continuation of Routine HIV screening services	\$156,975
HHS	Non-Divisible	Tuberculosis Physician Services for HHS	\$78,000
HHS	Sole Source	HYPE FREEDOM SCHOOL, INC on behalf of MY BROTHER'S KEEPER HOUSTON to provide two Freedom School Sites during the summer 2018 (Wheatley and Kashmere High Schools)	\$154,840
HHS	Unspecified	Improving mosquito control and monitoring capacity in Harris County/Houston area	\$150,010
HITS	Sole Source	Central Business Communications Systems Services for the Information Technology Services Department. S17-H26327	\$352,251
HPD	Unspecified	Software License Maintenance and Support for the Houston Police Department . S72- H26628	\$139,621
HPD	Cooperative Purchasing Agreements	Furnish and Install Auditorium Seating through Cooperative Purchasing Agreement for Houston Police Department. S49-C26316	\$62,510
HPD	Cooperative Purchasing Agreements	Search and Rescue Training Courses from the General Services Administration Schedule 84 through the Cooperative Purchasing Program. S49-H26578	\$92,400
HPD	Sole Source	Sole Source Purchase for Towed Vehicle Reporting Management System Maintenance for the Houston Police Department. S17-H26353	\$71,600
HPL	Sole source	Online Library Bibliographic Subscription Services for the Houston Public Library. S37- T23757	\$133,000
LGL	DIR Contract	Purchase agreement through the Texas Department of Information Resources for a License Code to increase eDiscovery software user capacity for the Legal Department. S17-H26577	\$93,350
MYR	Unspecified	Radio Isotope Identification Devices for the Mayor's Office of Homeland Security. S78- S26367	\$1,980,450
MYR	Sole Source	Professional Strategic Council Representation Services	\$98,000
PRD	Non-Divisible	Agreement between the City of Houston and the HOUSTON INDEPENDENT SCHOOL DISTRICT in the amount of \$180,000.00 in Community Block Grant Funds for the administration of the 2018 After-School Achievement Program	\$180,000
PWE	Unspecified	Cage Mill Flash Dryer Replacements Parts for Houston Public Works. S65-S26410	\$750,000
PWE	Unspecified	Gas Chromatograph and Mass Selective Detector for Houston Public Works. S78- N26529	\$131,205
PWE	Emergency	Disaster Recovery Purchase of Wastewater Clarifier Trailer for the Department of Public Works & Engineering	\$516,125
PWE	Emergency	Emergency Disaster Recovery Activities as a result of Hurricane Harvey for Sink Hole Repair Services for 69th Street Wastewater Treatment Plant for Houston Public Works. SPD-MLK-09062017-004 PART 2-	\$115,873



PWE Emergency	Emergency Disaster Recovery Activities due to Hurricane Harvey for Flood Damage Repair Services at multiple City of Houston Facilities for Houston Public Works. SPD- RDM-09152017-003 PART 2	\$960,485
PWE Emergency	Emergency Disaster Recovery activities for a Super Tiger Dam System for the Department of Public Works & Engineering. SPD-BAC-08282017-003	\$55,267
PWE Emergency	Emergency Purchase Order for Sinkhole Repair Services for Houston Public Works at the Almeda Wastewater Treatment Plant. S12-E26609	\$74,876
PWE Emergency	Professional Services for electrical work to address disaster recovery activities due to Hurricane Harvey for the Department of Public Work & Engineering. SPD-MLK- 09062017-003	\$88,705
PWE Emergency	Rental of Two Mobile Wastewater Clarifier Trailers to address emergency disaster recovery activities because of Harvey for the Department of Public Works & Engineering. SPD-MLK-09092017-001	\$550,000
PWE Emergency	Thicker Area Sink Hole Repair for 69th Street Wastewater Treatment Plant to address emergency disaster recovery activities because of Harvey for the Department of Public Works & Engineering. SPD-MLK-09092017-001	\$286,828
PWE Federal Funds	Disaster Recovery Purchase Order for 20 traffic signal cabinets for Department of Public Works and Engineering. SPD-MLK-09072017-004	\$250,490
PWE Federal Funds	Disaster Recovery Purchase Order for 30 traffic signal cabinets for Department of Public Works and Engineering.SPD-MLK-09072017-004	\$497,700
PWE Interlocal Agreement	Relocation of Utilities on Gulf Bank Road at Sweetwater Lane R-000521-H061-4 & S-000521-H061-4	\$50,238
PWE Participation at Prime Level	Professional Materials Engineering Contract for Testing Laboratory Companies & Testing laboratory Services for PWE	\$32,671
PWE Participation at Prime Level	Professional Materials Engineering Contract for Testing Laboratory Companies & Testing Laboratory Services for PWE	\$57,393
PWE Participation at Prime Level	Professional Materials Engineering Contracts for Testing Laboratory Companies & Testing Laboratory Services for PWE	\$33,901
PWE Participation at Prime Level	Professional Materials Engineering Contrat for Testing Laboraty Companies & Testing Laboratory Services for PWE	\$3,085
PWE Participation at Prime Level	Professional Materials Engineering Laboratory Agreement between the City of Houston and Geotest Engineering, Inc. for testing laboratory services.	\$275,000
PWE Participation at Prime Level	Professional Materials Engineering Laboratory Agreement between the City of Houston and A & R Engineering and Testing, Inc. for testing laboratory services. C77081	\$175,000
PWE Participation at Prime Level	Professional Materials Engineering Laboratory Agreement between the City of Houston and Alliance Laboratories, Inc. for testing laboratory services. C77085	\$120,000
PWE Participation at Prime Level	Professional Materials Engineering Laboratory Agreement between the City of Houston and Alpha Testing, Inc. for testing laboratory services. C77087	\$520,000
PWE Participation at Prime Level	Professional Materials Engineering Laboratory Agreement between the City of Houston and Associated Testing Laboratories, Inc. for testing laboratory services. C77088	\$325,000
PWE Participation at Prime Level	Professional Materials Engineering Laboratory Agreement between the City of Houston and Austin-Reed Engineers, LLC for testing laboratory services. C77090	\$50,000
PWE Participation at Prime Level	Professional Materials Engineering Laboratory Agreement between the City of Houston and Aviles Engineering Corporation for testing laboratory services. C77091	\$440,000
PWE Participation at Prime Level	Professional Materials Engineering Laboratory Agreement between the City of Houston and Coastal Testing Laboratories, Inc. for testing laboratory services. C77092	\$45,000
PWE Participation at Prime Level	Professional Materials Engineering Laboratory Agreement between the City of Houston and Earth Engineering, Inc. for testing laboratory services. C77093	\$205,000
	ON CON	



Total			\$100,871,724
SWD	Interlocal Agreement	Interlocal Agreement between the City of Houston and Harris County for the purchase of surveillance cameras for the purpose of monitoring and preventing environmental crimes	\$100,000
SWD	Emergency	Hurricane Harvey Disaster Debris Removal Services for Solid Waste Management Department. SPD-CMH-019142017-001	\$32,028,977
SPD	Pre-Award GFE	Armored Car Services for various City Departments.	\$517,265
PWE	Sole Source	Vaughan Vertical Pedestal Chopper Pumps for Houston Public Works. S78-N26502	\$58,821
PWE	Sole Source	Sole Source Agreement for Purchase of Siemens Related Process Control, Data Acquisition Equipment, Replacement Parts, Professional Services, Training and Technical Services for Houston Public Works. S78-S26395	
PWE	Sole Source	Pump Repair Services for Department of Public Works & Engineering. S78-N26226	\$65,834 \$3,500,000
PWE	Participation at Prime Level		
PWE	Participation at Prime Level	Professional Materials Engineering Laboratory Agreement between the City of Houston and Raba Kistner, Inc. for testing laboratory services. C77106	\$520,000
PWE	Participation at Prime Level		
PWE	Participation at Prime Level	Professional Materials Engineering Laboratory Agreement between the City of Houston and Professional Service Industries Inc. for testing laboratory services. C77104	\$390,000
PWE	Participation at Prime Level	Iaboratory services. C77102 Participation at Professional Materials Engineering Laboratory Agreement between the City of Houston	
PWE	Participation at Prime Level	ticipation at ne Level Professional Materials Engineering Laboratory Agreement between the City of Houston and Ninyo & Moore Geotechnical & Environmental Sciences Consultants for testing laboratory services. C77102	
PWE	Participation at Prime Level	Professional Materials Engineering Laboratory Agreement between the City of Houston and JRB Engineering for testing laboratory services. C77100	\$280,000
PWE	Participation at Prime Level	Professional Materials Engineering Laboratory Agreement between the City of Houston and HTS Consultants, Inc. for testing laboratory services. C77098	\$1,185,000
PWE	Participation at Prime Level		
PWE	Participation at Prime Level	Professional Materials Engineering Laboratory Agreement between the City of Houston and Geoscience Engineering & Testing, Inc. for testing laboratory services. C77095	\$320,000
PWE	Participation at Prime Level	Professional Materials Engineering Laboratory Agreement between the City of Houston and Fugro Consultants, Inc. for testing laboratory services. C77094	\$85,000

*These contracts were not reviewed or approved by OBO



FY2018 Citywide Contracts with Waivers

Dept	Justification	Contract Title	Amount		
ARA	Non-Divisible	General City Property Insurance Policy	\$13,649,922		
ARA	Non-Divisible	General Property Insurance - Reinstatement of Flood Limits	\$9,674,025		
ARA	Emergency	Emergency Disaster Recovery Activities as a result of Hurricane Harvey for Warehouse Space, Equipment and Personnel Services for the Administrative and Regulatory Affairs Department. SPD-BAC-09012017-003	\$108,150		
ARA	Non-Divisible	Purchase of Terrorism Insurance for the proposed City-Wide Insurance Policy for all scheduled City of Houston locations	\$503,669		
ARA	Non-Divisible	Radio Equipment and Tower Insurance	\$328,330		
ARA	Non-Divisible	Veterinary Supplies for the Department Administration and Regulatory Affairs. S21-S26068	\$1,657,901		
ARA	Sole Source	Design, Development & Maintenance of Smartphone Application for ARA's 311 Help & Info Center.	\$195,000		
ARA	Sole Source	Hosted License & Permit System for ARA S10-E24215	\$132,000		
ARA	Sole Source	T2 SYSTEMS CANADA INC.	\$9,309,433		
FMD	Drop Shipment	John Deere Agricultural Mowers and Agricultural Equipment, Replacement Parts and Repairs Services for the Fleet Management Department. S40-S26239	\$1,803,008		
FMD	Drop Shipment	Parts and Repair Services for Pierce/Oshkosh Fire Trucks for the Fleet Management Department. S74-L26343	\$2,016,637		
FMD	GFE	Used Oil, Oily Water, Oil Filters, Antifreeze and Absorbents Disposal Services for Fleet Management Department	\$1,434,101		
FMD	HGAC	Purchase of seven (7) ambulance cabs & chassis to be mounted with modular bodies through the Houston-Galveston Area Council for the Fleet Management Department on behalf of the Houston Fire Department. S38-E26572-H			
FMD	HGAC	Purchase of two (2) modular bodies to be mounted on existing cabs & chassis through the Houston-Galveston Area Council for the Fleet Management Department on behalf of the Houston Fire Department. S38-E26572- H			
FMD	Interlocal Agreement	Purchase of one 19,500-lb GVWR cab & chassis mounted with roll back body,one 18,500-lb and one 33,000-lb GVWR cabs & chassis mounted with wrecker bodies through the Interlocal Agreement for Cooperative Purchasing with HGAC for the FMD. S80-E26503H	\$318,303		
FMD	Non-Divisible	Ambulance Module Refurbishing and Remounting Services for the Fleet Management Department. S07-L26120	\$2,115,000		
FMD	Non-Divisible	Automated Car Sharing Program for the Fleet Management Department	\$593,539		
FMD	Non-Divisible	Ferrara Truck Replacement Parts and Repair Services for the Fleet Management Department. S40-S26317	\$3,632,527		
FMD	Non-Divisible	Medium-and Heavy-Duty Alternators and Starters for the Fleet Management. S40-S25918	\$829,822		
FMD	Non-Divisible	Onan Generator OEM Replacement Parts & Repair Services for Fleet Management Department. S40-S25865	\$901,935		
FMD	Non-Divisible	-			
FMD	Non-Divisible	Tires for Fleet Management Department. S40-S26024	\$14,581,600		
FMD	Non-Divisible	Toro, Kohler and Kawasaki Tractor and Mower Replacement Parts and Repair Services for the Fleet Management Department. S40-S25864	\$562,387		
FMD	Non-Divisible	Toro, Kohler and Kawasaki Tractor and Mower Replacement Parts and Repair Services for the Fleet Management Department. S40-S25864	\$1,393,612		
FMD	Non-Divisible	Toyota OEM Replacement Parts and Repair Services for the Fleet Management Department. S40-S25885			
FMD	Non-Divisible	Unleaded Gasoline through an existing Inter-Local Purchase Agreement with the Metropolitan Transit Authority of Harris County, Texas for the Fleet Management	\$21,471,617		



FMD	Sole Source	Caterpillar Replacement Parts and Repair Services for the Fleet Management Department. S40-S25703	\$158,749
FMD	Sole Source	E-One Fire Truck OEM Replacement Parts and Repairs for the Fleet Management Department. S23-L26236	\$1,999,000
FMD	Sole Source	Hardware and Software Maintenance and Support Services for the Automated Fuel Management System for the Fleet Management Department	\$893,954
FMD	Sole Source	Purchase Software License Renewal for the Fleet Management Department. S49-H26458	\$103,023
FMD	Sole Source	Two Evacuation Boats and five Double Stack Trailers for Fleet Management Department on behalf of Houston Fire Department . S38-N26654	\$102,721
GSD	Emergency	Emergency Disaster Recovery Activities as a result of Hurricane Harvey for Bacteria and Mold Remediation Services for the General Services Department. SPD-MLK-08312017-001	\$43,568
GSD	Emergency	Emergency Disaster Recovery Activities as a result of Hurricane Harvey for Structural Engineering Services for the General Services Department. SPD-MLK-08292017-013	\$70,000
GSD	Emergency	Emergency Disaster Recovery Activities as a result of Hurricane Harvey to provide Professional Mechanical, Electrical and Plumbing Engineering Oversight, Documentation and Reporting for the General Services Department. SPD-MLK-09012017-008	\$53,988
GSD	Emergency	Emergency Disaster Recovery Activities because of Hurricane Harvey for Documentation Restoration for the General Services Department. SPD-MLK-09032017-003	\$62,514
GSD	Emergency	Emergency Disaster Recovery Activities because of Hurricane Harvey for Supplies and Materials for the General Services Department. SPD-MLK-09012017-011	\$23,696
GSD	Emergency	Emergency Disaster Recovery Activities due to Hurricane Harvey for Water Restoration Services at multiple City of Houston facilities for the General Services Department. SPD- BAC-08292017-006	\$994,825
GSD	Emergency	Emergency Disaster Recovery Purchase order for In FY2018 electrical restoration services. SPD-MLK-08292017-012	\$1,147,120
GSD	Emergency	Emergency Purchase Order for Disaster Recovery Activities as a result of Hurricane Harvey for Armed Security Services for the General Services Department. SPD-MLK- 08272017-001	
GSD	Emergency	Emergency Purchase Order for Disaster Recovery Activities as a result of Hurricane Harvey for Pumps Repair and Water Restoration Services at City of Houston Facilities for the General Services Department. SPD-MLK-08302017-007	\$306,838
GSD	Emergency	Emergency Purchase Order for Disaster Recovery Activities as a result of Hurricane Harvey for Repairing Damages to HVAC and Electrical Equipment for the General Services Department. SPD-CJ-08312017-006	\$286,128
GSD	Emergency	Emergency Purchase Order for Disaster Recovery Activities due to Hurricane Harvey for Electrical Restoration Services for the General Services Department. SPD-CMH- 08312017-003	\$3,659,825
GSD	Emergency	Emergency Purchase Order for Disaster Recovery Activities due to Hurricane Harvey for Elevator Repair Services at multiple City of Houston Facilities for the General Services Department. SPD-MLK-08302017-012	\$94,212
GSD	Emergency	Emergency Purchase Order for Disaster Recovery Activities due to Hurricane Harvey for Evacuation of Water and Restoration for the General Services Department. SPD-LF- 08302017-002	
GSD	Emergency	Emergency Purchase Order for Disaster Recovery Activities due to Hurricane Harvey for Portable Generator Rental for the City of Houston General Services Department. SPD- MLK-08252017-002	\$11,893
GSD	Emergency	Emergency Purchase Order for Recovery Activities due to Hurricane Harvey for Water Restoration Services at Multiple City of Houston Facilities for the General Services Department. SPD-MLK-08292017-010	\$272,066
GSD	Emergency	Repair Flood Damage in several Fire Stations for the General Services Department. SPD-MLK-09112017-001	\$101,360
GSD	Non-Divisible	Professional Materials Engineering and Testing Services Laboratory Contracts	\$204,885
GSD	Non-Divisible	Task Order Contract for Professional Construction Management and Inspection Services	\$196,740
GSD	Non-Divisible	Task Order Contract for Professional Management Services	\$1,200,000
GSD	Non-Divisible	Task Order Contract for Professional Project Management Services for the Task Order and Job Order Contracting Program	\$1,200,000



HAS	Cooperative Purchasing Agreements	Purchase of Hardware, Software, Licensee, Subscriptions and Professional Technology related products and services for the Houston Airport through the State of Texas Department of Information Resources. S17-H26453	\$181,271
HAS	DIR Contract	Purchase of Hardware, Software, Licensee, Subscriptions and Professional Technology related products and services for the Houston Airport through the State of Texas Department of Information Resources. S17-H26453	\$1,974,018
HAS	Drop Shipment	Airfield Lighting for HAS S32-S24327	\$1,014,300
HAS	Non Available SMWDBEs	Airfield Lighting Supplies for Houston Airport System. S60-S26295	\$1,540,000
HAS	Non Available SMWDBEs	Maintenance and Support Services of Airfield Lighting Control Equipment for the Houston Airport System	\$474,165
HAS	Non-Divisible	Pick-Up, Removal & Disposal of USDA Regulated Garbage for HAS S55-E24650	\$377,384
HAS	Sole Source	Maintenance & Technical Support Agreement relating to Ground Based Augmentation System Navigation Equipment Installed at IAH 2013-0254 11A	\$300,000
HAS	Specialized	Professional Legal Services for the Houston Airport System	\$1,200,000
HEC	Emergency	Emergency Disaster Recovery activities for Meals Ready to Eat, Bottled Water, Safety Equipment and Recovery Supplies for the Mayor's Office of Emergency Management. SPD-MLK-08262017-003	\$1,463,160
HEC	Emergency	Emergency Disaster Recovery activities for Portable Toilets and Waste Hauling Services for Personnel during Hurricane Harvey for Various Departments. SPD-MLK-08302017-006	\$69,522
HEC	Non-Divisible	Language Interpretation Services for the Houston Emergency Center	\$718,200
HFD	Drop Shipment	EPIC 3 Communication Systems for the Houston Fire Department. S21-N26404	\$628,657
HFD	Drop Shipment	Personal Protective Gear for the Houston Fire Department. S65-S26234	\$1,326,267
HFD	Economic Burden		
HFD	Non-Divisible	Aerial and Ground Ladder and Inspection Services for the Houston Fire Department.	\$192,575
HFD	Non-Divisible	ble Purchase of Firefighters Trucks through the Interlocal Agreement for Cooperative Purchasing for HGAC for the Houston Fire Department. S38-E26388-H	
HFD	Sole Source	Sole Source Purchase for ZClient Emergency Alert and Dispatch Software Licenses Upgrade, Maintenance, Support Services, amd Dynamic IP Enhancement for the Houston Fire Department. S17-H263673	
HHS	Drop Shipment	Determine HIV Combo Test KIts for the Houston Health Department. S21-N26352	\$100,000
HHS	Drop Shipment	Molecular Identification Test Kits for the Houston Health Department. S21-S262699	\$352,216
HHS	Non-Divisible	Clinical Management Information System for HHS S29-T24432	\$325,000
HHS	Non-Divisible		
HHS	Non-Divisible	Delivery of HIV/STD Prevention Services	\$700,000
HHS	Non-Divisible	Financial Services for Veteran-Directed Home and Community-Based Services Program	\$660,000
HHS	Non-Divisible	HIV Tests and Combination Kits for the Houston Health Department/. S21-S26552	\$1,017,500
HHS	Non-Divisible	Implementation, Maintenance and Support Services for the Healthy Communities Institute Platform	\$147,000
HHS	Non-Divisible	Professional Services between the City and THE SOCIAL JUSTICE LEARNING INSTITUTE for Houston's My Brother's Keeper Initiative Program;	\$250,000
HHS	Non-Divisible	Sponsored Research Agreement	\$100,000
HHS	Sole Source	Equipment Purchase and Support of a FastPak Pharmacy Packaging Machine for the Houston Health Department.	\$219,000
HHS	Sole Source	Facility to House Tuberculosis (TB) Patients Under Medical Supervision	\$1,200,000
HHS	Sole Source	Software Product License & Software Product Services for HDHS S55-E24638	\$95,075
HHS	Specialized	Consulting Services Regarding Environmental Health	\$665,280
HITS	Non-Divisible	Cyber Security Monitoring Services for Houston Information Technology Services Department	\$137,760
HITS	Non-Divisible	Enterprise Electronic Signature Software and Professional Services for the Houston Information Technology Services Department. S76-T25998	\$1,393,789



HITS	Non-Divisible	High Capacity Fiber Circuit Services for HITS S10-T24384	\$14,648,061	
HITS	Non-Divisible	Microsoft Software Licenses and Software Maintenance for the fleet of City desktops	\$4,500,103	
11113	NOIT-DIVISIDIE	through the Texas Department of Information Resources for the Houston Information Technology Services. S17-H25973	,500,105	
HITS	Non-Divisible	Purchase of Ongoing Software Maintenance, Support and additional licenses for the ZOOM Software application through the Texas Department of Information Resources for the Houston Information Technology Services. S49-H26185	\$195,000	
HITS	Non-Divisible	Software Upgrade and Migration Services for the Houston Information Technology Services Department. S49-H26499	\$268,849	
HPD	Cooperative Purchasing Agreements	Purchase of Subscription Renewal for Adobe Software Licenses from the General Services Administration Schedule 70 Contract through the Cooperative Purchasing Program for the Houston Police Department. S49-H26665	\$212,502	
HPD	DIR Contract	Approve Spending Authority to Lease High-Speed Document Printers and Associated Accessories through the Texas Department of Information Resources for the Houston Police Department. S17-H25333	\$250,000	
HPD	DIR Contract	Purchase of hardware, software license and subscriptions and support and maintenance services through the Texas Department of Information Resources for the Houston Police Department. S49-H26657	\$521,740	
HPD	DIR Contract	Purchase of hardware, software license and subscriptions and support and maintenance services through the Texas Department of Information Resources for the Houston Police Department.S49-H26657	\$114,423	
HPD	Drop Shipment	Purchase of Apparel Uniforms through the Interlocal Agreement for Cooperative Purchasing with the Texas Local Government Purchasing Cooperative (Buyboard) for the Houston Police Department. S77-E26285	\$476,695	
HPD	GFE	Three Boats, Motors and Trailers for the Houston Police Department. S38-N26454	\$213,500	
HPD	Non Available SMWDBEs	Bell 412 Helicopter Replacement Parts, Component Overhaul or Exchange, and Engine Repairs for the Houston Police Department		
HPD	Non Available SMWDBEs	Veterinary Services for the Houston Police Department	\$385,940	
HPD	Non-Divisible	One Underwater Remote Operating Vehicle for the Houston Police Department. S40-N26150	\$184,760	
HPD	Non-Divisible	Online Property Crimes Database Subscription Services for the Houston Police Department	\$339,500	
HPD	Non-Divisible	Pratt & Whitney PT6 Engine Component Overhaul or Exchange, Parts, and Repair Services for the Houston Police Department. S21-S26443	\$423,348	
HPD	Non-Divisible	Purchase of (1) pickup truck, through the Inerlocal Agreement for Cooperative Purchasing with HGAC and the Texas Local Purchasing Cooperative (BuyBoard) for the Police Department. S38-E26384-H&B	\$39,388	
HPD	Non-Divisible	Purchase of (212) police interceptor utility vehicles, (35) investigative sedans, (5) police interceptor sedans through the Inerlocal Agreement for Cooperative Purchasing with HGAC and the Texas Local Purchasing Cooperative (BuyBoard) for HPD.	\$6,740,779	
HPD	Non-Divisible	Purchase of Five Police Interceptor Sedans, Seventy-Five Investigate Sedans, for the Houston Police Department. S38-E262721-H	\$1,454,734	
HPD	Non-Divisible			
HPD	Non-Divisible	-		
HPD	Non-Divisible	Purchase of One Pick-up Truck for the Houston Police Department. S38-E262721-H	\$38,248	
HPD	Non-Divisible	Purchase of Seven Utility Vehicles for the Houston Police Department. S38-E262721-H	\$265,116	
HPD	Non-Divisible Software Licenses, Maintenance and Support Renewals through the Texas Local Government Purchasing Cooperative (BuyBoard) for the Houston Police Department. S49-H26670			
HPD	Non-Divisible	TIPS Grant Agreement with Children at Risk	\$371,094	
HPD	Non-Divisible	Vigilant Solutions LEARN Data Subscription. S17-H26277	\$630,000	



HPD	Sole Source	Service and Maintenance of ZBV Mobile Backscatter X-Ray Van for the Houston Police Department. S49-H26330	\$119,157	
HPD	Sole Source	Software License Maintenance and Support for the Houston Police Department. S17- H26294	\$137,233	
HPD	Sole Source	Software Maintenance and Support Services for the Electronic Citation Software PocketCitation for the Houston Police Department. S17-H26432	\$203,489	
HPL	Non-Divisible	Integrated Library System & Discovery Services for HPL S37-T23695	\$375,000	
HPL	Non-Divisible	Professional Literacy Services	\$3,250,000	
HR	Emergency	Agreement for incident response, credit monitoring, and related services between the City of Houston and ALLCLEAR ID, INC for the City of Houston Human Resources Department	\$141,574	
HR	Non-Divisible	Professional Services related to Flexible Spending Accounts Program Administration Services for the Health and Dependent Care for City employees Effective May 1, 2016.	\$181,242	
LGL	Unspecified	Print Products Library Maintenance Agreement for the Legal Department	\$25,000	
LGL	Unspecified	Software Maintenance Fees for the Legal Department. S10-N25873	\$195,000	
LGL	Non-Divisible	Library maintenance agreement for print products for the Legal Department	\$333,300	
LGL	Non-Divisible	Westlaw Computer-Assisted Legal Research Services and Clear Services for the Legal Department	\$687,193	
LGL	Specialized	Professional Services Agreement for Expert Witness Services relating to a pending litigation in a commercial dispute with Towers Watson & Company Action Suit	\$200,000	
LGL	Specialized	Professional Services Agreement for Legal Services for representation of the City in the case styled City of Houston v. Towers Watson & Co: Civil Action No.14-CV-02213	\$450,000	
MYR	Emergency	Emergency Disaster Recovery Activities as a result of Hurricane Harvey for Meals Ready to Eat for the Mayor's Office of Emergency Management. SPD-MLK-08272017-007	\$641,215	
MYR	Emergency	Emergency Purchase Order for Disaster Recovery Activities because of Hurricane Harvey for Tent Rental Services for the Mayor's Office for Homeless Initiatives. SPD-NJA- 09152017-004		
MYR	Emergency	Emergency Purchase Order for Disaster Recovery Activities due to Hurricane Harvey for Portable Showers and Waste Hauling Services for the Office of Emergency Management.SPD-MLK-08262017-006		
MYR	Non-Divisible	Digital Sandbox System Software Enhancements & Support Services. S17-H26413	\$193,000	
MYR	Non-Divisible	Mass Notifications System for the Office of Emergency Management	\$645,000	
MYR	Pre-Award GFE	Furnish, Deliver, and Perform Requested Calibration Service and maintenance of personal Radiation Detectors. S12-S26205	\$7,999,814	
MYR	Sole Source	Datacasting Service Renewal for Mayor's Office of Homeland Security.S78-H26557	\$142,650	
MYR	Sole Source	Sole source contract for a Services Agreement regarding a Crisis Information Management System for the Mayor's Office of Public Safety and Homeland Security; S78- S26490	\$446,392	
PRD	Emergency	Emergency Disaster Recovery activities for Water Restoration Services for the Houston parks & Recreation Department. SPD-CJ-08312017-001	\$99,082	
PWE	Drop Shipment	69th Street Wastewater Treatment Plan Tertiary Filtration System for the Department of Public Works.	\$11,998,735	
PWE	Drop Shipment	Heavy-Duty Sewer Inspection Camera and Locator/Digital Receivers for the Department of Public Works & Engineering. S78-N25974	\$200,460	
PWE	Emergency	Emergency Purchase Order for Disaster Recovery Activities due to Hurricane Harvey for Flood Damage Repair Services at multiple City of Houston Facilities for Houston Public Works. SPD-RDM-09152017-003		
PWE	Emergency	Emergency Purchase Order for Emergency Disaster Recovery Activities related to Hurricane Harvey for 25 Traffic Controllers with 1B Processor and 50 Traffic Controllers with 1E Processor for Houston Public Works. SPD-LF-09012017-007	\$191,250	
PWE	Emergency	Professional Services for Groundwater Facilities, Damage Assessment to address disaster recovery activities due to Hurricane Harvey for the Department of Public Works & Engineering. SPD-MLK-09092017-002		
PWE	Emergency	Purchase of four NETZSCH NEMO Progressive Cavity Pumps to address disaster recovery activities due to Hurricane Harvey for the Department of Public Works & Engineering. SPD-MLK-09072017-002	\$64,677	
		Page 43 of 51		

PWE	Non-Divisible	Concrete Saw Blades for the Public Works & Engineering. S59-225531	\$59,160
PWE	Non-Divisible	Concrete Saw Blades for the Public Works & Engineering. S71-S25707	\$259,882
PWE	Non-Divisible	Gelled Electrolyte Cell Batteries for Houston Public Works. S73-S26396	\$477,475
PWE	Non-Divisible	Professional Materials Engineering Contract for Testing laboratory Companies & Testing laboratory Services for PWE	\$1,857
PWE	Non-Divisible	Professional Materials Engineering Laboratory Agreement between the City of Houston and HVJ Associates. Inc. for testing laboratory services. C77099	\$765,000
PWE	Non-Divisible	Professional Materials Engineering Laboratory Agreement between the City of Houston and The Murillo Company for testing laboratory services. C77108	\$490,000
PWE	Non-Divisible	Professional Materials Engineering Laboratory Agreement between the City of Houston and Tolunay-Wong Engineers, Inc. for testing laboratory services. C77109	\$1,325,000
PWE	Non-Divisible	Purchase of three Modular Office Buildings through Interlocal Agreement for Cooperative Purchasing with Choice Partner for the Department of Public Works & Engineering. S78- N26436	\$446,748
PWE	Non-Divisible	Purchase the renewal of Amazon Web Services for Cloud Computing Services and Business Support for Houston Public Works. S49-H26512	\$600,000
PWE	Non-Divisible	Purchasing Cooperative (Buyboard) for the Department of Public Works & Engineering. S17-H26292on-DivisibleServices related to the sale of Street Millings	
PWE	Non-Divisible	Services related to the sale of Street Millings	\$7,575,000
PWE	Non-Divisible	Trailer Mounted Odor Control System for Houston Public Works. S63-N26381	\$227,613
PWE	Sole Source	Furnish and Deliver DDS80 Dryer Drums for the Department of Public Works & Engineering. S78-N26272	\$1,616,236
PWE	Sole Source	Hardware and Software Upgrades and Maintenance and Support Services to modify the Street Surface Assessment Vehicle for Houston Public Works	
PWE	Sole Source	Myers Submersible Pumps for Department of Public Works & Engineering. S78-N26472	\$359,590
PWE	Sole Source	Thermoplastic Pavement Marking Pre-Form Materials for PWE S35-S24433	\$306,517
PWE	Specialized	Regulatory Drinking Water Sample Collection and Field Analysis for Houston Public Works	\$1,315,650
SPD	Drop Shipment	Chlorinated Chemicals for Various Departments. S35-S26265	\$508,196
SPD	Drop Shipment	Prop Shipment Emergency Medical Equipment, Supplies and Pharmaceuticals - PART II for Various Departments. S21-S25281	
SPD	Drop Shipment		
SPD	Drop Shipment	Medium and Heavy-Duty Cabs and Chassis Mounted with Truck Bodies through the Interlocal Agreement for Cooperative Purchasing with the Texas Local Purchasing (BuyBoard) and H-GAC for HPW and HAS. S80/38-E26636 - B & H	\$8,161,589
SPD	Drop Shipment	Recreational, Educational and Miscellaneous Supplies for Various Departments. S21- S25442	\$263,813
SPD	Drop Shipment	Scott Air Paks and Replacement Parts for Various Departments. S21-S26494	\$5,493,700
SPD	Drop Shipment	Sole Bid Received for Automotive Peterbilt Truck Repair Service & Replacement Parts for Various Departments S51-S24701	\$384,176
SPD	Emergency	Emergency Disaster Recovery Activities as a result of Hurricane Harvey for Transportation and Storage Services for Various Departments. SPD-MLK-09062017-001	\$49,042
SPD	HGAC	Purchase of (7) chassis to be mounted with rear steer bodies, (5) tractors cab and chassis and two (2) cab and chassis to be mounted with roll-off hoist bodies through the Interlocal Agreement for Co-op with the HGAC for the Solid Waste Department.	
SPD	Non-Divisible	Elevators and Escalators Maintenance and Repair Services through Master Intergovernmental Cooperative Purchasing Agreement with U.S. Communities for Various Department.	
SPD	Non-Divisible	Onbase Software Products and services for Various Departments	\$4,235,339
SPD	Non-Divisible	Purchase of Automobiles, Utility Vehicles, Vans and Light Duty Trucks through the Interlocal Agreement for Cooperative Purchasing with the Texas Local Purchasing Cooperative (BuyBoard) and the HGAC for Various Departments	\$10,369,744



Total			\$274,595,219		
SWD	Non-Divisible	Tier 3 Management Services and DriveCam Online Subscription Services from the General Services Administration Schedule 70 Contract through the Cooperative Purchasing Program for Solid Waste Management DepartmentS60-E26598 .	\$166,320		
SWD	Non-Divisible	Recycling and Refuse Carts through the Interlocal Agreement with the City of Tucson for the Solid Waste Management Department.S77-E26296			
SWD	Non-Divisible	Recycling and Refuse Carts through the Interlocal Agreement with the City of Tucson for the Solid Waste Management Department. S77-E26296			
SWD	Non-Divisible				
SWD	Non-Divisible Purchase of Tier Management Services and DriveCam Subscription Services from the General services Administration Schedule 70 Contract through the Cooperative Purchasing Program for the Solid Waste Management Department. S19-E26339		\$166,320		
SWD	HGAC Purchase of nineteen (19) blue and one (1) green new 62,000-lb. Gross Vehicle Weight Rating (GVWR) cabs and chassis through the Interlocal Agreement for Cooperative Purchasing with the HGAC for the Solid Waste Management Department		\$2,924,260		
SWD	HGAC				
SPD	Sole Source Software and equipment support services; manager and Telestaff licenses and implementation; system upgrades; replacement equipment; and support services for application hosting. S36-E25329		\$1,540,723		
SPD	Sole Source	Automated Filing Fee Payment Services for Various Department.	\$392,500		
SPD	Non-Divisible Transit and Cargo Vans through the Interlocal Agreement for Cooperative Purchasing with the Houston-Galveston Area Council and the Texas Local Government Purchasing Cooperative (BuyBoard) for Various Departments. S38-N25896.1		\$39,139		
SPD	Non-Divisible	Purchase of two (2) mid-size utility vehicles through the Interlocal Agreement for Cooperative Purchasing with the Texas Local Purchasing Cooperative (BuyBoard) and the Houston-Galveston Area Council for Various Departments	\$342,643		
SPD	Departments.S38-E26459Non-DivisiblePurchase of thirteen (13) prius hybrid sedans through the Interlocal Agreement for Cooperative Purchasing with the Texas Local Purchasing Cooperative (BuyBoard) and the Houston-Galveston Area Council for Various DepartmentsNon-DivisiblePurchase of two (2) mid-size utility vehicles through the Interlocal Agreement for		\$342,643		
SPD	Non-Divisible	Purchase of ten (10) response command vehicles through the Interlocal Agreement for Cooperative Purchasing with the Houston-Galveston Area Council for Various Departments. S38-E26459	\$800,000		
SPD	Non-Divisible	Purchase of one (1) cab & chassis mounted with an urban command body through the Interlocal Agreement for Cooperative Purchasing with the Houston-Galveston Area Council for Various Departments. S38-E26459	\$146,400		
SPD	Non-Divisible	Purchase of one (1) ARFF vehicle which consist of a cab and chassis mounted with a firefighting body and associated equipment through the Interlocal Agreement for Cooperative Purchasing with the HGAC for Various Departments. S38-E26459	\$1,102,057		
SPD	Non-Divisible	Purchase of one (1) aerial ladder truck and one (1) quint truck in the amount of through the Interlocal Agreement for Cooperative Purchasing with the Houston-Galveston Area Council for Various Departments. S38-E26459	\$1,903,729		
SPD	Non-Divisible	Purchase of Maintenance, Repair, Operating Supplies, Industrial Supplies, and related products and services through the Master Intergovernmental Cooperative Purchasing Agreement with U.S. Communities for Various Departments. S05-E26312	\$6,219,794		
SPD	Non-Divisible	Purchase of GPS Devices, and Monitoring and Tracking Services for Various Departments; S17-H26037	\$5,722,786		

FY2018 YTD Contracts Determined Exempt by Departments with Council Approval*				
Justification	Count	Amount		
Unspecified	12	\$7,524,203		
Specialized	1	\$11,000		
Sole Source	10	\$5,014,012		
Public Service Agreement	1	\$133,883		
Pre-Award GFE	3	\$1,723,889		
Participation at Prime Level	26	\$7,686,270		
Non-Divisible	28	\$13,118,609		
Loan	1	\$1,500,000		
Interlocal Agreement	5	\$21,921,962		
Grant Funds	1	\$130,000		
Federal Funds	2	\$748,190		
Emergency	14	\$40,524,330		
DIR Contract	3	\$299,694		
Cooperative Purchasing Agreements	4	\$535,683		
Total	111	\$100,871,724		

Contracts with Waivers				
Justification	Count	Amount		
Specialized	5	\$3,830,930		
Sole Source	24	\$20,776,206		
Pre-Award GFE	1	\$7,999,814		
Non-Divisible	87	\$167,487,742		
Non Available SMWDBEs	4	\$3,124,820		
Interlocal Agreement	1	\$318,303		
HGAC	5	\$8,675,925		
GFE	2	\$1,647,601		
Emergency	29	\$15,005,723		
Economic Burden	1	\$221,632		
Drop Shipment	17	\$42,032,569		
DIR Contract	4	\$2,860,181		
Cooperative Purchasing Agreements	2	\$393,773		
Unspecified	2	\$220,000		
Total	184	\$274,595,219		

Total Exempt & Waiver Contracts	\$217,844,404
Waiver Contracts	\$136,234,387
Exempt Contracts	\$81,610,017

*These contracts were not reviewed or approved by OBO





Historically Underutilized Businesses

As stated in Administrative Policy 5-8 effective March 4, 2016, Bids must be solicited from at least two Historically Underutilized Businesses (HUBs) certified by the Office of Business Opportunity before any expenditure of more than \$3,000 but less than \$50,000 are made. This policy does not apply to Purchasing Cards (Pcard) transactions.

In FY2018, a total of \$15.5M was awarded on applicable procurements between \$3K - \$50K. From this amount \$2.1M was awarded to HUB firms certified by OBO, amounting to a utilization of 12.2%.

	Amount	Vendor	Percentage
Hub	\$ 2,153,175	78	12.2%
Not Hub	\$ 15,537,271	532	87.8%
Total	\$ 17,690,446	610	100.0%





The City of Houston certifies businesses throughout a 10-county (Harris, Montgomery, San Jacinto, Liberty, Chambers, Galveston, Brazoria, Fort Bend, Waller, Austin) area. As such, this data does not show overall MWSBE participation.

FY2018 Awarded Contracts to Certified Firms by Council District

The charts below represent the amount awarded by Council District for certified firms only. The data includes construction contracts, professional services contracts, goods & services contracts, purchase order and Pcards. Exempt and non goal-oriented contracts are excluded.

0	s						\$8	50,070,08	18				
\$40,000,00													
0		\$25,603,554 \$25,473,722 \$21,622,989						\$24,595,562					
\$20,000,00										\$14,379,666		23,557,945	
0	\$8,806,727		\$7,438,180		\$2,67	1.244						\$5,	506,038
so													
	DIST A	Dist B	Dist C	DIST D	Dis	tE	Dist F		Dist G	DIST H	DISTI	DIST J	Dist K
DIST A	Dist B	Dist C	DIST D	Dist E		Dist F	-	Dis	st G	DIST H	DIST I	DIST J	Dist K
\$8,806,727	\$26,603,554	\$7,438,180	\$25,473,722	\$2,67	1,244	\$21,62	2,989	\$50,	070,088	\$14,379,666	\$24,595,562	\$23,557,945	\$5,506,038

Council District	Asian	Black	Caucasian Women	Hispanic	Native American	Non-minority Male	Other	Grand Total
DIST A	\$1,762,434	\$563,284	\$179,264	\$3,227,993	\$1,719,780	\$1,353,972		\$8,806,727
Dist B	\$185,199	\$21,632,095	\$1,829,368	\$2,318,360		\$638,531		\$26,603,554
Dist C	\$661,420	\$847,949	\$604,659	\$4,861,201		\$462,951		\$7,438,180
Dist D	\$20,152,545	\$1,402,517	\$1,577,063	\$2,329,083		\$12,513		\$25,473,722
Dist E	\$0	\$142,890	\$2,528,354	\$0				\$2,671,244
Dist F	\$12,641,820	\$4,296,142	\$445,505	\$4,239,522				\$21,622,989
Dist G	\$4,216,543	\$7,315,069	\$3,576,136	\$34,801,570		\$160,771		\$50,070,088
DIST H	\$2,415,383	\$1,859,166	\$1,732,234	\$5,827,007		\$2,545,876		\$14,379,666
Dist I	\$78,450	\$4,636,140	\$1,832,352	\$18,048,620				\$24,595,562
DIST J	\$8,403,643	\$11,243,915	\$1,551,943	\$2,358,444				\$23,557,945
DIST K	\$55,044	\$1,306,194	\$82,358	\$4,062,442				\$5,506,038
Non Council District	\$3,572,226	\$37,083,256	\$19,251,438	\$43,260,233	\$1,807,380	\$3,319,790		\$108,294,323
Other	\$657,760	\$8,982,837	\$3,028,556	\$691,023		\$0	\$28,516,371	\$41,876,547
Grand Total	\$54,802,466	\$101,311,453	\$38,219,232	\$126,025,499	\$3,527,161	\$8,494,404	\$28,516,371	\$360,896,585

Council District	Number of	Number of	Percentage	Council District	Female	Male	Grand Total
	Certified firms	Certified Firms With Contracts		DIST A	\$7,628,727	\$1,178,000	\$8,806,727
Dist A	229	40	17.5 %	Dist B	\$18,532,124	\$8,071,431	\$26,603,554
Dist B	148	39	26.4 %	Dist C	\$5,428,154	\$2,010,026	\$7,438,180
Dist C	252	34	13.5 %	Dist D	\$23,452,880	\$2,020,842	\$25,473,722
Dist D	170	31	18.2 %	Dist E	\$0	\$2,671,244	\$2,671,244
Dist E	61	8	13.1 %	Dist F	\$19,695,116	\$1,927,874	\$21,622,989
Dist F	139	30	21.6 %	Dist G	\$12,247,923	\$37,822,165	\$50,070,088
Dist G	210	37	17.6 %	Dist H	\$11,290,226	\$3,089,440	\$14,379,666
Dist H	110	39	35.5 %	Dist I	\$22,731,710	\$1,863,852	\$24,595,562
Dist I	147	25	17.0 %	Dist J	\$18,552,731	\$5,005,214	\$23,557,945
Dist J	140	27	19.3 %	DIST K	\$4,450,631	\$1,055,407	\$5,506,038
Dist K	143	27	18.9 %	Non Council District	\$79,649,324	\$28,644,999	\$108,294,323
Non Council District	1610	278	17.3 %	Other			\$41,876,547
Grand Total	3359	615	18.3 %	Grand Total	\$233,892,450	\$97,202,663	\$360,896,585





Awarded Contracts with DBE Certified Firms

The United States Department of Transportation requires recipients who receive more than \$250,000 in federal funds to establish a Disadvantaged Business Enterprise Plan and set participation goals on all federally-assisted projects as well as setting a triennial goal. On October 23, 2013, the Houston City Council approved a DBE Triennial Goal for the Houston Airport System of 29% for the participation of Disadvantaged Business Enterprises and 3.7% goal for the race/gender neutral component on all Houston Airport System contracts; funded (wholly or in part) by the U.S. Department of Transportation. While this goal is effective October 1, 2013 through September 30, 2016, the effect of the higher goals will be fully realized over time.

In FY2018, DBE Certified Firms were utilized on a total of 1 contracts. The total amount awarded to these contracts was \$1,555,486. From that amount, DBE Certified firms were awarded \$557,175 for a combined participation of 35.8 %.

	Α	В	C=A+B	D=B/C
Contract Type	Non DBE Amount	DBE Amount	Total Amount Awarded	DBE %
Construction	\$998,311	\$557,175	\$1,555,486	35.8 %
Professional Services	\$0	\$0	\$0	0.0 %
Goods & Services	\$0	\$0	\$0	0.0 %
Total	\$998,311	\$557,175	\$1,555,486	35.8 %
Exempt Contracts	\$0	\$0	\$0	0.0 %
Waiver Contracts	\$0	\$0	\$0	0.0 %
Non-Goal Oriented	\$0	\$0	\$0	0.0 %
Grand Total	\$998,311	\$557,175	\$1,555,486	35.8 %

Awards on DBE Contracts

Details of Awards on DBE Contracts

Department	Goals	Num of Contract	Total Amount
HAS	35.0%	1	\$1,555,486
Grand Total		1	\$1,555,486

DBE Awards on DBE Contracts by Ethnicity

	Hispanic	Total
Count of Amount	1	1
Sum of Amount	\$557,175	\$557,175
Percentage	100.0%	100.0 %

* These Contracts were not included in the overall MWSBE Awards Summary for this Report.





Educate. Connect. Grow.

Created by: Katrina Williams, OBO Systems and Data Analysis Manager

Co-Produced by: Carlecia D. Wright, OBO Director Marsha E. Murray, OBO Deputy Director Isaiah Osazuwa, OBO Contract Compliance Business Development Supervisor Lakesha Runnels, OBO Administrative Associate Tifney Scott, OBO Procurement Specialist

